

# Mining Cable

FOR INDUSTRIAL, COMMERCIAL AND SPECIALTY APPLICATIONS







## MINING

### Mining Cable for Industrial, Commercial and Specialty Applications

This new catalog contains in-depth information on the most comprehensive line of mining cable available today. It features the latest information on products, along with detailed technical and specification data in indexed sections – with an easy-to-use "spec-on-a-page" format.

The spec-on-a-page format was developed to meet your needs. It features up-to-the-minute product information, from applications and constructions to detailed technical and specification data. There's also a technical information section for additional assistance.

And, of course, if you need any further data, General Cable's Customer Service staff provides the answers you need quickly and efficiently.

## **Cable** General Cable

All information in this catalog is presented solely as a guide to product selection and is believed to be reliable. All printing errors are subject to correction in subsequent releases of this catalog. Although General Cable has taken precautions to ensure the accuracy of the product specifications at the time of publication, the specifications of all products contained herein are subject to change without notice.


GENERAL CABLE, ANACONDA BRAND, ANAMAXX, CAROL BRAND, CAROLPRENE, ONE COMPANY CONNECTING THE WORLD, SUPER VU-TRON and UNIBLEND are trademarks of General Cable Technologies Corporation.

© 2014. General Cable Technologies Corporation. Highland Heights, KY 41076 All rights reserved. Printed in U.S.A. INTERNATIONAL

ISO 9001:2008

## Related Literature


### MINING CABLE ENGINEERING GUIDE



Mining Cable Engineering Handbook 2nd Edition

Welcome to the second edition of General Cable's Mining Cable Engineering Handbook. This manual provides engineering information for today's mine power cables. If you need any further information on any of your wire and cable needs, General Cable's customer service and technical staff are available to provide the answers you need quickly and efficiently.

### SURFACE MINING GUIDE




How to Cut Downtime and Extend Cable Life Surface mining cable care and maintenance Anaconda® Brand mining cables have been designed to reduce cable-related downtime, as this factor represents a serious impact to mine profitability. This booklet represents a timely, updated body of knowledge for surface mining. It reduces our recommendations to simple procedures that can readily be passed on to all of your operating personnel.

### UNDERGROUND MINING GUIDE



How to Cut Downtime and Extend Cable Life Underground mining cable care and maintenance Anaconda® Brand mining cables have been designed to reduce cable-related downtime, as this factor represents a serious impact to mine profitability. This booklet represents a timely, updated body of knowledge for underground mining. It reduces our recommendations to simple procedures that can readily be passed on to all of your operating personnel.

### SPLICING AND TERMINATING GUIDE



Splicing And Terminating of Portable Cables
Splices and terminations, which are always a vital
part of any cable system, become more susceptible
to failure at higher voltages. Whether the splice or
termination is accomplished by the use of handapplied tapes, a filled or molded device, heatshrinkable tubing, or a prefabricated device, care
should be exercised during the application. This
brochure offers general procedures and techniques
for splicing and terminating of portable cables.

## PRODUCT SELECTION LOCATOR

1 Anaconda® Brand Mining-Grade Cables

2 Carol® Brand Mindustrial-Grade Cables

3 Carol® Brand Mustrial-Grade Cables

3 Carol® Brand Mustrial-Grade Cables

3 Carol® Brand Mustrial-Grade Cables

4 Technical Information 47-56



## **Table of Contents**

SECTIO	N	PAGES
1	Anaconda® Brand Mining-Grade Cables	1-30
• Anad	conda® Brand Type W Power, Flat Parallel Portable w/o Ground, EPR/CPE	2
• Anad	conda® Brand Type W Power, Flat Parallel Portable, EPR/CPE	3
• Anad	conda® Brand Type W Power, Round Portable, EPR/CPE	4
• Anac	conda® Brand Type G Power, Flat Parallel Portable w/Ground, EPR/CPE	5
	conda® Brand Type G-GC Power, Flat Parallel Portable w/Ground-Check, EPR/CPE	
	conda® Brand Type G-GC Power, Round Portable w/Ground-Check, EPR/CPE	
• Anac	conda® Brand Type G-CGC Power, Round Portable w/Extensible Ground-Check, EPR/CPE	8
	conda® Brand Type SHD Power, Flat Portable w/Ground, EPR/CPE - 2000 Volts	
• Anad	conda® Brand Type SHD-GC Power, Shielded Round Portable w/Ground-Check, EPR/CPE - 2000 Volts	
• Anad	conda® Brand Type SHD-GC Power, Shielded Round Portable w/Ground-Check, EPR/CPE - 2000 Volts	
	conda® Brand Type SHD-CGC Power, Shielded Round Portable w/Extensible Ground-Check, EPR/CPE - 200	
• Anad	conda® Brand Type SHD-BGC Power, Shielded Round Portable w/Extensible Ground-Check, EPR/CPE - 200	0 Volts13 🌁
• Anad	conda® Brand Type SHD-GC Power, Shielded Round Portable w/Ground-Check, EPR/CPE - 5000 Volts	
• Anad	conda® Brand Type SHD-GC Power, Shielded Round Portable w/Ground-Check, EPR/CPE - 5000 Volts	
• Anad	conda® Brand Type SHD-CGC Power, Shielded Round Portable w/Extensible Ground-Check, EPR/CPE - 500	00 Volts16
• Anad	conda® Brand Type SHD-BGC Power, Shielded Round Portable w/Extensible Ground-Check, EPR/CPE - 500	)0 Volts17 [ 🍁
• Anad	conda® Brand Type SHD-GC Power, Shielded Round Portable w/Ground-Check, EPR/CPE - 8000 Volts	
• Anad	conda® Brand Type SHD-GC Power, Shielded Round Portable w/Ground-Check, EPR/CPE - 8000 Volts	
• Anad	conda® Brand Type SHD-GC Power, Shielded Round Portable w/Ground-Check, EPR/CPE - 15000 Volts	20
• Anad	conda® Brand Type SHD-GC Power, Shielded Round Portable w/Ground-Check, EPR/CPE - 15000 Volts	
• Anad	conda® Brand Type SHD-GC Power, Shielded Round Portable w/Ground-Check, EPR/CPE - 25000 Volts	
• Anad	conda® Brand Type SHD-GC Power, Shielded Round Portable w/Ground-Check, EPR/CPE - 25000 Volts	
• Anad	conda® Brand Type VFD-BGC Power, Shielded Round Portable w/Extensible Ground-Check, EPR/CPE - 200	0 Volts 24
• Anad	conda® Brand Type MP-GC (Uniblend® EPR), Mine Power Feeder w/Ground-Check, EPR/CPE	25-28
• Anad	conda® Brand Type MP-GC, Mine Power Feeder w/Ground-Check, XLPE/PVC	29-30



## **Table of Contents**

SECTION	PAGES
2 Carol <sup>®</sup> Brand Industrial-Grade Cables	31-38
Super Vu-Tron® Single Conductor  Super Vu-Tron® Multi-Conductor Type W Round  Super Vu-Tron® Type G and Type G-GC Round  Carolprene® 105°C Welding Cable  Carolprene® Welding Cable  Super Vu-Tron® Welding Cable  Super Vu-Tron® Single Conductor Type W Extra Flex	
3 Carol® Brand Rubber Cord Products	39-46
Carol® Double Jacket Drill Cord.  Super Vu-Tron® Supreme Types SJOOW/SOOW  Carolprene® Jacketed Type SOOW.  Carolprene® Jacketed Type SJOOW.  Carolprene® Jacketed Type SOOW, Non-UL  Super Vu-Tron® Multi-Conductor Type SOOW.	
4 Technical Information	47-56
<ul> <li>Installation and Engineering Information</li> <li>AWG-to-Metric Conversion Chart</li> <li>Why and How Mining Cables Fail</li> <li>Catalog Number Index</li> <li>Notes</li> </ul>	







General Cable has been a wire and cable innovator for over 170 years, always dedicated to connecting and powering people's lives. Today, with more than 14,500 employees and more than \$6 billion in revenues, we are one of the largest wire and cable manufacturers in the world.

Our company serves customers through a global network of 57 manufacturing facilities in 26 countries and has worldwide sales representation and distribution. We are dedicated to the production of high-quality aluminum, copper and fiber optic wire and cable and systems solutions for the energy, construction, industrial, specialty and communications sectors. With a vast portfolio of products to meet thousands of diverse application requirements, we continue to invest in research and development in order to maintain and extend our technology leadership by developing new materials, designing new products, and creating new solutions to meet tomorrow's market challenges.

In addition to our strong brand recognition and strengths in technology and manufacturing, General Cable is also competitive in such areas as distribution and logistics, marketing, sales and customer service. This combination enables us to better serve our customers globally and as they expand into new geographic markets.

General Cable offers our customers all the strengths and value of a large company, but our people give us the agility and responsiveness of a small one. We service you globally or locally.



Visit our Website at www.generalcable.com





## Corporate Social Responsibility

### CREATING SHARED VALUE

General Cable believes corporate social responsibility (CSR) is about creating shared value. That means keeping a dual focus in our business decisions: what is good for us as a company and what contributes to the greater good of the communities in which we live and work.



### **SAFETY**

### Working safer by working together

General Cable has one worldwide safety vision and goal – **ZERO & BEYOND**. We measure safety performance globally, share best practices and implement sound health and safety management systems. Many of our facilities worldwide are OHSAS 18001 (safety management system) certified. All North American facilities have implemented an equivalent health and safety management system. General Cable was a pioneer in obtaining the OHSAS 18001 Certificate for Occupational Health and Safety Management Systems in Europe and North Africa.



### **SUSTAINABILITY**

### Responsible practices in daily operations

As a global leader in the wire and cable industry, General Cable recognizes its role and responsibility in promoting sustainability. Our strongest business value is continuous improvement in all areas of our company. Across our many businesses, the quest to introduce new and better products through continuous improvement in environmental designs reflects our commitment to achieving industry-leading standards and responding proactively to global environmental issues. General Cable was the first cable manufacturer to obtain certification for its environmental management system, in accordance with the ISO 14001 and EMAS Standards.



#### **CITIZENSHIP**

### A commitment to being good citizens

Being responsible citizens in our communities is of the utmost importance to us. Unequivocal honesty, integrity, forthrightness and fair dealing have long been part of General Cable's core values and are expected globally in all of our business relationships with our customers, employees, suppliers, neighbors and competitors. Our company leaders and employees strive to make a difference throughout a host of volunteer activities and financial support, improving the communities in which we live and work.



#### INNOVATION

### Technologies that power and connect the world

General Cable is delivering innovation that matters. We are focusing on R&D expertise and investing in developing wire and cable solutions that meet the challenges confronting our customers and the world. In working together and using all the ingenuity and creativity we have, we will reach the goal of being the preeminent supplier of wire and cabling solutions in the industry, with both green constructions and designs for the ever-growing renewable energy market.



A commitment to achieving industry-leading standards and responding proactively to environmental global issues.

+1.859.572.8000 info@generalcable.com





## **Mining Cable Application Guide**

UNDERGROUND MINING APPLICATIONS	APPLICATION	CAROL® BRAND INDUSTRIAL-GRADE CABLES	ANACONDA® Brand Mining-Grade Cables
Shuttle Cars         X           Bridge Conveyors         X           High-Voltage Distribution         X           Cutting Machines         X           Loading Machines         X           Continuous Miners         X           Drills         X           Roof Bolters         X           Locomotives         X           Hydraulic Pumps         X           Sectionalized Portable Power         X           Borehole Cables         X           Pumps         X           Accessory Equipment         X           Two-Conductor Welding         X           Belt Drives         X           Hydraulic Power Packs         X           Selt Take-Ups         X           Battery Changers         X           Conveyor Feeder/Breakers         X           Drills         X           Stripping Shovels         X           Loading Shovels         X           Dray         X	UNDERGROUND MINING APPLIC	ATIONS	
Bridge Conveyors         X           High-Voltage Distribution         X           Cutting Machines         X           Loading Machines         X           Continuous Miners         X           Drills         X           Roof Bolters         X           Locomotives         X           Hydraulic Pumps         X           Sectionalized Portable Power         X           Borehole Cables         X           Pumps         X           Accessory Equipment         X           Two-Conductor Welding         X           Belt Drives         X           K         X           Belt Take-Ups         X           Sattery Changers         X           X         X           Surface MINING APPLICATIONS           Drills         X           Stripping Shovels         X           Loading Shovels         X           Loading Shovels         X           Loading Shovels         X	Longwall Shearers		X
High-Voltage Distribution	Shuttle Cars		X
Cutting Machines         X           Loading Machines         X           Continuous Miners         X           Drills         X           Roof Bolters         X           Locomotives         X           Hydraulic Pumps         X           Sectionalized Portable Power         X           Borehole Cables         X           Pumps         X           Accessory Equipment         X           X         X           Two-Conductor Welding         X           X         X           Belt Drives         X           X         X           Belt Take-Ups         X           X         X           Battery Changers         X           X         X           Conveyor Feeder/Breakers         X           X         X           Drills         X           Stripping Shovels         X           Loading Shovels         X           Drag Lines         X	Bridge Conveyors		X
Loading Machines	High-Voltage Distribution		X
Continuous Miners	Cutting Machines		X
Drills	Loading Machines		X
Roof Bolters  Locomotives  K Hydraulic Pumps  Sectionalized Portable Power  Sectionalized Portable Power  R Borehole Cables  Y Pumps  X  Accessory Equipment  X  X  X  Two-Conductor Welding  X  X  X  Hydraulic Power Packs  X  Belt Drives  X  Belt Take-Ups  X  Surface Minning Applications  Drills  Stripping Shovels  X  X  X  X  X  X  X  X  X  X  X  X  X	Continuous Miners		X
Locomotives  Hydraulic Pumps  Sectionalized Portable Power  Sectionalized Portable Power  Borehole Cables  Pumps  X  Accessory Equipment  X  Two-Conductor Welding  X  Belt Drives  X  Hydraulic Power Packs  X  Belt Take-Ups  X  Surface Minning Applications  Drills  Drills  Stripping Shovels  X  X  X  X  X  X  X  X  X  X  X  X  X	Drills		Х
Hydraulic Pumps  Sectionalized Portable Power  Borehole Cables  Pumps  X  Accessory Equipment  X  Two-Conductor Welding  X  Belt Drives  X  Hydraulic Power Packs  X  Belt Take-Ups  X  Battery Changers  X  Conveyor Feeder/Breakers  X  SURFACE MINING APPLICATIONS  Drills  Stripping Shovels  X  X  X  X  X  X  X  X  X  X  X  X  X	Roof Bolters		Х
Sectionalized Portable Power  Borehole Cables  X  Pumps  X  Accessory Equipment  X  Two-Conductor Welding  X  Belt Drives  X  Hydraulic Power Packs  Belt Take-Ups  X  Battery Changers  X  Conveyor Feeder/Breakers  X  SURFACE MINING APPLICATIONS  Drills  Drills  X  X  X  X  Drag Lines  X  X  X  X  X  X  X  X  X  X  X  X  X	Locomotives		Х
Borehole Cables  Pumps  X  Accessory Equipment  X  Two-Conductor Welding  X  Belt Drives  X  Hydraulic Power Packs  X  Belt Take-Ups  X  Battery Changers  X  Conveyor Feeder/Breakers  X  SURFACE MINING APPLICATIONS  Drills  Stripping Shovels  X  X  X  Drag Lines	Hydraulic Pumps		Х
Pumps X X X  Accessory Equipment X X X  Two-Conductor Welding X X X  Belt Drives X X X  Hydraulic Power Packs X X X  Belt Take-Ups X X X  Battery Changers X X X  Conveyor Feeder/Breakers X X X  SURFACE MINING APPLICATIONS  Drills X  Stripping Shovels X  Loading Shovels X  Drag Lines X X	Sectionalized Portable Power		Х
Accessory Equipment X X X Two-Conductor Welding X X X Belt Drives X X X Hydraulic Power Packs X X X Belt Take-Ups X X X Battery Changers X X X Conveyor Feeder/Breakers X X X SURFACE MINING APPLICATIONS Drills X Stripping Shovels X Loading Shovels X Drag Lines X	Borehole Cables		Х
Two-Conductor Welding X X X  Belt Drives X X X  Hydraulic Power Packs X X X  Belt Take-Ups X X X  Battery Changers X X X  Conveyor Feeder/Breakers X X X  SURFACE MINING APPLICATIONS  Drills X  Stripping Shovels X  Loading Shovels X  Drag Lines X	Pumps	х	Х
Belt Drives X X X Hydraulic Power Packs X X X Belt Take-Ups X X X Battery Changers X X X Conveyor Feeder/Breakers X X X  SURFACE MINING APPLICATIONS  Drills X X Stripping Shovels X Loading Shovels X Drag Lines X X	Accessory Equipment	х	Х
Hydraulic Power Packs  Belt Take-Ups  X  X  Battery Changers  X  X  Conveyor Feeder/Breakers  X  SURFACE MINING APPLICATIONS  Drills  X  Stripping Shovels  X  Loading Shovels  X  Drag Lines	Two-Conductor Welding	х	Х
Belt Take-Ups X X  Battery Changers X X X  Conveyor Feeder/Breakers X X X  SURFACE MINING APPLICATIONS  Drills X  Stripping Shovels X  Loading Shovels X  Drag Lines X	Belt Drives	х	Х
Battery Changers X X X  Conveyor Feeder/Breakers X X X  SURFACE MINING APPLICATIONS  Drills X  Stripping Shovels X  Loading Shovels X  Drag Lines X	Hydraulic Power Packs	х	Х
Conveyor Feeder/Breakers  SURFACE MINING APPLICATIONS  Drills  X  Stripping Shovels  Loading Shovels  X  Drag Lines	Belt Take-Ups	х	Х
SURFACE MINING APPLICATIONS  Drills X Stripping Shovels X Loading Shovels X Drag Lines X	Battery Changers	х	Х
Drills X Stripping Shovels X Loading Shovels X Drag Lines X	Conveyor Feeder/Breakers	X	Х
Stripping Shovels X Loading Shovels X Drag Lines X	SURFACE MINING APPLICATI	ONS	
Loading Shovels X Drag Lines X	Drills		Х
Drag Lines X	Stripping Shovels		Х
	Loading Shovels		Х
Pumps X X	Drag Lines		Х
	Pumps	Х	Х
Accessory Equipment X X	Accessory Equipment	X	Х

- General Cable mining cables are manufactured in accordance with:

  ICEA S-75-381 Portable and Power Feeder Cables for Use in Mines and Similar Applications

  CAN/CSA C22.2 No. 96 Portable Power Cables, and certified by Natural Resources Canada

  CAN/CSA C22.2 No. 96.1 Mine Power Feeder Cables

  Mine Safety and Health Administration flame test requirements and accepted for listing by MSHA



## **Mining Cable Product Constructions**

General Cable offers the broadest line of mining- and industrial-grade flexible power cables.

Construction	Carol® Brand Industrial- Grade Cables	Anaconda® Brand Mining-Grade Cables	Features and Benefits
Conductors:			Bare Copper Conductor
Fully Annealed Bare Copper	Х		Flexible conductor for industrial and static applications
Fully Annealed Tinned Copper		Х	Cost-effective conductor designs where cable is not being
Type MP-GC:			subjected to repetitive movement
Fully Annealed Bare Copper		Х	Tinned Copper Conductor
,			Enhanced flex life and increased resistance to wire breakage during repeated movement     Additional corrosion resistance adds to service life
Insulation:			EPR Insulation
Premium-Grade EPR	Х	X	Outstanding dielectric properties
Type MP-GC			Long life at temperatures rated from -40°C to +90°C
Premium-Grade EPR		Х	Excellent moisture and corona resistance
Premium-Grade XLPE		X	Flexible for ease of handling
Old a Latin and			- 10 / <del>-</del> 0
Shielding: Type SHD-GC and SHD-CGC/SHD-BGC:			Tinned Copper/Textile Composite Braid Shielding  • Provides maximum shield flex life
Copper/Textile Braid		X	Copper Tape Shielding (EIS)
Type MP-GC:			<ul> <li>100% coverage and added corona protection</li> </ul>
EIS/Copper Tape		X	(EIS - Extruded Insulation Shield)
Grounding Conductors:			Bare Copper Grounding Conductor
Type G:			Flexible conductor for industrial applications
Covered Bare Copper	Х		Cost-effective conductor designs where cable is not being
Covered Tinned Copper		X (Flat)	subjected to repetitive movement
Type G-GC:			Tinned Copper Grounding Conductor
Covered Bare Copper	Х		Enhanced flex life and increased resistance to wire
Covered Tinned Copper		X (Flat)	breakage during repeated movement  • Additional corrosion resistance adds to service life
Tinned Copper		X	Additional corrosion resistance adds to service me
Type W:			
Covered Bare Copper	X		
Covered Tinned Copper		X	
Type SHD-GC:			
Tinned Copper		Х	
Type MP-GC:			
Tinned Copper		X	
Ground-Check Conductors:			Ground-Check Conductor
Insulated Bare Copper	Х	X (Round)	Provides maximum reliability of the ground-check circuit in
Insulated Tinned Copper	,,	X (Flat)	all round constructions
modiated filmed copper		A (Flat)	Insulated with high-strength polypropylene (Anaconda)
Jackets:			Heavy-Duty, Single-Layer Jacket
Round Constructions:			Heavy-duty construction for non-critical applications and
CV-Cured, Single-Layer,			distribution cable
Reinforced Chlorinated	Х		Good physical characteristics with high degree of resistance
Polyethylene (CPE)			to cutting, abrasion and medium-duty flexing
• Lead-Cured, Two-Layer,			Excellent general purpose industrial performance
Reinforced Chlorinated		X (Round)	Extra-Heavy-Duty, Two-Layer Reinforced Jacket
Polyethylene (CPE)		()	Increased jacket tensile strength
Flat Constructions:			Increased mechanical strength for high flex applications
Lead-Cured, Chlorinated     Polyethylene (CPE)		X (Flat)	Maximum mechanical protection against crushing and tearing
Type MP-GC:			Maximum abrasion resistance
Premium-Grade PVC		X	Preferred construction for mining machines
Lead-Cured, Chlorinated			
Polyethylene (CPE)		X	

<sup>\*</sup>Anaconda® Brand Flat and Type MP-GC cables have an extra-heavy-duty, single-layer jacket.

## **Anaconda® Brand Mining-Grade Cables**



Anaconda® Brand—when it comes to reliability and performance in a mining cable, one name stands alone. Anaconda® Brand—the world's premier extraheavy-duty mining-grade cable.

Engineered to endure the most severe and extreme demands of the toughest mining applications. In a class by itself, Anaconda® Brand sets the industry's highest performance standard by which all others are measured. With a reinforced, two-layer, leadcured thermoset jacket, Anaconda® Brand mining cables provide for the ultimate in protection against the worst hazards and give new meaning to dependable, durable and reliable. When the very best is a basic requirement, there is only one preferred choice, Anaconda® Brand mining cables.

Our Anaconda® Brand mining-grade products carry a full range of listings and certifications with MSHA and the Canadian Standard Association. In addition, the products meet or exceed the requirements of ICEA S-75-381 Portable and Power-Feeder Cables for use in mines and similar applications.

The advantage of General Cable's experience and expertise in mining cable technology continues to provide practical benefits over the entire life cycle of a particular cable in a specific application. Better design and construction, more advanced materials and process technology, and more reliable performance over a longer time all result in lower cost per ton.

Whatever the specific requirement, General Cable can provide the best performance and best cost solution for any mining application.

Index	Page	
Anaconda® Brand Type W Power, Flat Parallel Portable w/o Ground, EPR/CPE	2	
Anaconda® Brand Type W Power, Flat Parallel Portable, EPR/CPE	3	
	4	
Anaconda® Brand Type G Power, Flat Parallel Portable w/Ground, EPR/CPE	5	
Anaconda® Brand Type G-GC Power, Flat Parallel Portable w/Ground-Check, EPR/CPE	6	
Anaconda® Brand Type G-GC Power, Round Portable w/Ground-Check, EPR/CPE	7	
Anaconda® Brand Type G-CGC Power, Round Portable w/Extensible Ground-Check, EPR/CPE	8	
Anaconda® Brand Type SHD Power, Flat Portable w/Ground, EPR/CPE, 2000 Volts	9	
Anaconda® Brand Type SHD-GC Power, Shielded Round Portable w/Ground-Check, EPR/CPE, 2000 Volts	10	
Anaconda® Brand Type SHD-GC Power, Shielded Round Portable w/Ground-Check, EPR/CPE, 2000 Volts	11	I
Anaconda® Brand Type SHD-CGC Power, Shielded Round Portable w/Extensible Ground-Check, EPR/CPE, 2000 Volts	12	
Anaconda® Brand Type SHD-BGC Power, Shielded Round Portable w/Extensible Ground-Check, EPR/CPE, 2000 Volts	13	
Anaconda® Brand Type SHD-GC Power, Shielded Round Portable w/Ground-Check, EPR/CPE, 5000 Volts	14	
Anaconda® Brand Type SHD-GC Power, Shielded Round Portable w/Ground-Check, EPR/CPE, 5000 Volts	15	
Anaconda® Brand Type SHD-CGC Power, Shielded Round Portable w/Extensible Ground-Check, EPR/CPE, 5000 Volts	16	
Anaconda® Brand Type SHD-BGC Power, Shielded Round Portable w/Extensible Ground-Check, EPR/CPE, 5000 Volts	17	
Anaconda® Brand Type SHD-GC Power, Shielded Round Portable w/Ground-Check, EPR/CPE, 8000 Volts	18	
Anaconda® Brand Type SHD-GC Power, Shielded Round Portable w/Ground-Check, EPR/CPE, 8000 Volts	19	
Anaconda® Brand Type SHD-GC Power, Shielded Round Portable w/Ground-Check, EPR/CPE, 15000 Volts	20	
Anaconda® Brand Type SHD-GC Power, Shielded Round Portable w/Ground-Check, EPR/CPE, 15000 Volts	21	I
Anaconda® Brand Type SHD-GC Power, Shielded Round Portable w/Ground-Check, EPR/CPE, 25000 Volts	22	
Anaconda® Brand Type SHD-GC Power, Shielded Round Portable w/Ground-Check, EPR/CPE, 25000 Volts	23	
Anaconda® Brand Type VFD-BGC Power, Shielded Round Portable w/Extensible Ground-Check, EPR/CPE, 2000 Volts	24	
Anaconda® Brand Type MP-GC (Uniblend® EPR), Mine Power Feeder w/Ground-Check, EPR/CPE	25-28	
Anaconda® Brand Type MP-GC, Mine Power Feeder	20-30	





1

# Anaconda® Brand Type W Power, Flat Parallel Portable w/o Ground, EPR/CPE 2000 Volts, 90°C, Two Conductor



#### **Product Construction**

#### Conductor:

 4 AWG thru 4/0 AWG coated annealed copper, bunched wires, rope-lay-stranded per ASTM B172

#### Insulation:

 Ethylene Propylene Rubber (EPR) insulation colored (black and white)

#### Jacket:

• Extra-heavy-duty, lead-cured Chlorinated Polyethylene (CPE)

#### **Jacket Marking:**

 GENERAL CABLE® ANACONDA® BRAND (SIZE) 2/C FLAT TYPE W 2000 VOLTS P-102-109 MSHA

#### **Options:**

- · Colored jackets are available
- Anamaxx® jacket

#### **Applications:**

- Designed for use as trailing cables on DC mining equipment
- Designed for use where diode grounding is employed
- For battery charges and oil drilling rigs

#### Features:

- Flat construction provides maximum resistance to damage from crushing and runovers
- D-shaped insulation prevents conductors from shifting under the jacket
- · Excellent physical toughness and heat stability
- Excellent heat, moisture, steam, oil, chemical, radiation and compression cut resistance
- · Flexible for easy handling
- Resists cutting, impact, abrasion, flame and sunlight
- Excellent thermal stability and physical properties over a broad temperature range

#### Compliances:

- ICEA S-75-381 Portable and Power Feeder Cables for use in mines and similar applications
- Meets flame test requirements and is accepted for listing by MSHA
- Approved by the Pennsylvania Department of Environmental Protection

#### Packaging:

 Material cut to length and shipped on nonreturnable reels

## 4 AWG THRU 4/0 AWG CONDUCTORS, TWO CONDUCTOR, FLAT PARALLEL PORTABLE W/O GROUND, TYPE W - 2000 VOLTS

		COND.		NOMII INSULA		NOM CAE		COPPER WEIGHT		NI WEI		
CATALOG	NO. OF	SIZE	COND.	THICK	IESS	DIMEN	DIMENSIONS		kg/	LBS/	kg/	
NUMBER	COND.	(AWG)	STRAND	INCHES	mm	INCHES	mm	1000 FT	km	1000 FT	km	AMPACITY
13115.550400	2	4	259	0.060	1.5	0.61 x 1.05	15.5 x 26.7	271	403	550	818	127
13115.550300	2	3	259	0.060	1.5	0.68 x 1.14	17.3 x 29.0	329	489	675	1005	145
13115.550200	2	2	259	0.060	1.5	0.73 x 1.24	18.5 x 31.5	412	613	810	1205	167
13101.814061	2	1	259	0.080	2.0	0.81 x 1.40	20.6 x 35.6	523	778	1020	1520	191
13151.499461	2	1/0	259	0.080	2.0	0.93 x 1.51	23.6 x 38.2	657	978	1265	1880	217
13152.844840	2	2/0	329	0.080	2.0	0.99 x 1.63	25.1 x 41.4	835	1242	1515	2255	250
13115.755300	2	3/0	413	0.080	2.0	1.03 x 1.77	26.2 x 45.0	1048	1560	1810	2694	286
13115.755400	2	4/0	532	0.080	2.0	1.10 x 1.89	27.9 x 48.0	1363	2028	2175	3237	328









**Product Construction** 

• 6 AWG thru 4/0 AWG coated annealed copper,

bunched wires, rope-lay-stranded per

colored (black, white, red and green)

• Ethylene Propylene Rubber (EPR) insulation

· Extra-heavy-duty, lead-cured Chlorinated

GENERAL CABLE® ANACONDA® BRAND (SIZE)

4/C FLAT TYPE W 2000 VOLTS P-102-109

Conductor:

Insulation:

ASTM B172

Polyethylene (CPE)

Jacket Marking:

# Anaconda® Brand Type W Power, Flat Parallel Portable, EPR/CPE 2000 Volts, 90°C, Four Conductor



- Colored jackets are available
- Anamaxx® jacket

#### Applications:

**Options:** 

- Designed for use as trailing cables on AC mining equipment:
- Where a ground-check conductor is not required for fail-safe ground monitoring
- Where induced voltages in the grounding system do not present a hazard

#### Features:

- Flat construction provides maximum resistance to damage from crushing and runovers
- Distributes tensile load uniformly among four conductors
- Shaped insulation to prevent conductors from shifting under the jacket
- Excellent physical toughness and heat stability



#### Features (cont'd.):

- Excellent heat, moisture, steam, oil, chemical, radiation and compression cut resistance
- Flexible for easy handling
- Resists cutting, impact, abrasion, flame and sunlight
- Excellent thermal stability and physical properties over a broad temperature range

#### Compliances:

- ICEA S-75-381 Portable and Power Feeder Cables for use in mines and similar applications
- Meets flame test requirements and accepted for listing by MSHA
- Approved by the Pennsylvania Department of Environmental Protection

#### Packaging:

 Material cut to length and shipped on nonreturnable reels

## 6 AWG THRU 4/0 AWG CONDUCTORS, FOUR CONDUCTOR, FLAT PARALLEL PORTABLE, TYPE W - 2000 VOLTS

		COND.		NOMII Insula	TION	NOM CAE	BLE	COP WEI		NI WEI		
CATALOG	NO. OF SIZE		COND.	THICK	VESS	DIMEN	SIONS	LBS/	kg/	LBS/	kg/	
NUMBER	COND.	(AWG)	STRAND	INCHES	mm	INCHES	mm	1000 FT	km	1000 FT	km	AMPACITY
13106.824571	4	6	133	0.060	1.5	0.67 x 1.69	17.0 x 42.9	338	503	895	1332	79
13104.785463	4	4	259	0.060	1.5	0.75 x 1.89	19.0 x 48.0	518	771	1185	1764	104
13102.514941	4	2	259	0.060	1.5	0.81 x 2.23	20.6 x 56.6	824	1227	1620	2411	138
13192.800100	4	1	259	0.080	2.0	0.97 x 2.60	24.6 x 66.0	1045	1555	2100	3125	161
13192.805100	4	1/0	259	0.080	2.0	1.01 x 2.73	25.7 x 69.3	1314	1956	2500	3721	186
13192.905200	4	2/0	329	0.080	2.0	1.10 x 2.96	27.9 x 75.2	1670	2485	2900	4316	215
13192.905300	4	3/0	413	0.080	2.0	1.18 x 3.25	30.0 x 82.6	2096	3119	3500	5209	249
13192.905400	4	4/0	532	0.080	2.0	1.29 x 3.46	32.8 x 87.9	2726	4057	4225	6288	287









## Anaconda® Brand Type W Power, Round Portable, EPR/CPE

2000 Volts, 90°C, Four Conductor



#### **Product Construction**

#### Conductor:

 6 AWG thru 500 kcmil coated annealed copper, bunched wires, rope-lay-stranded per ASTM B172

#### Insulation:

 Ethylene Propylene Rubber (EPR) insulation colored (black, white, red and green)

#### Jacket

 Reinforced, two-layer, extra-heavy-duty, leadcured Chlorinated Polyethylene (CPE)

#### **Jacket Marking:**

GENERAL CABLE® ANACONDA® BRAND (SIZE)
 4/C TYPE W 2000 VOLTS (-50C) FT1 FT5 CSA
 LR 27161 P-7K-102-045 MSHA

#### **Options:**

- · Colored jackets are available
- Anamaxx® jacket

#### **Applications:**

- Designed for use as trailing cables on AC mining equipment:
  - Where a ground-check conductor is not required for fail-safe ground monitoring
  - Where induced voltages do not present a problem

#### Features:

- Rope-lay-stranded conductors are extremely flexible and resistant to wire breakage
- Excellent heat, moisture, steam, oil, chemical and radiation resistance
- · Flexible for easy handling
- Resists cutting, impact, abrasion, flame and sunlight
- Excellent thermal stability and physical properties over a broad temperature range



#### Features (cont'd.):

 Two-layer jacket is reinforced to provide maximum protection from mechanical damage — the cause of most portable cable failures

#### Compliances:

- ICEA S-75-381 Portable and Power Feeder Cables for use in mines and similar applications
- Meets flame test requirements and is accepted for listing by MSHA
- Approved by the Pennsylvania Department of Environmental Protection
- Meets CAN/CSA C22.2 No. 96 Portable Power Cables and is certified by Natural Resources Canada

#### Packaging:

 Material cut to length and shipped on nonreturnable reels

## 6 AWG THRU 500 KCMIL CONDUCTORS, FOUR CONDUCTOR, ROUND PORTABLE, TYPE W - 2000 VOLTS

, , , , , , , , , , , , , , , , , , , ,												
		COND. SIZE		NOMINAL INSULATION		NOMI CAE	BLE	COP WEI	PER GHT	NI WEI		
CATALOG	NO. OF	(AWG/	COND.	THICK	NESS	0.1	D.	LBS/	kg/	LBS/	kg/	
NUMBER	COND.	kcmil)	STRAND	INCHES	mm	INCHES	mm	1000 FT	km	1000 FT	km	AMPACITY
13306.426312	4	6	133	0.060	1.5	1.10	27.9	341	507	838	1247	79
13304.440400	4	4	259	0.060	1.5	1.27	32.3	524	779	1174	1747	104
13306.340300	4	3	259	0.060	1.5	1.34	34.0	664	988	1377	2049	120
13302.440200	4	2	259	0.060	1.5	1.48	37.6	833	1239	1701	2531	138
13306.340100	4	1	259	0.080	2.0	1.68	42.7	1082	1610	2192	3262	161
13306.345100	4	1/0	259	0.080	2.0	1.79	45.5	1360	2025	2549	3793	186
13306.645200	4	2/0	329	0.080	2.0	1.93	49.0	1728	2572	3078	4581	215
13306.645300	4	3/0	413	0.080	2.0	2.07	52.6	2169	3228	3685	5485	249
13306.645400	4	4/0	532	0.080	2.0	2.26	57.4	2821	4199	4540	6758	287
13306.646000	4	250	608	0.095	2.4	2.66	67.6	3224	4798	5746	8553	320
13306.646200	4	350	851	0.095	2.4	2.98	75.7	4534	6748	7574	11275	394
13306.646500	4	500	1221	0.095	2.4	3.40	86.4	6506	9682	10376	15441	487

Stock items are available in long lengths for cutting to your specifications. All lengths are subject to a tolerance of +/-5%. Dimensions and weights shown are nominal; subject to standard industry tolerances. Actual shipping weight may vary. These ampacities are based on a conductor temperature of 90°C and an ambient air temperature of 40°C, per ICEA S-75-381, NEMA WC58. For ampacities per National Electrical Code® requirements, refer to the latest NEC edition.

NOTE: For part numbers with CSA-approved color code, contact General Cable inside sales











## Anaconda® Brand Type G Power, Flat Parallel Portable w/Ground, EPR/CPE 2000 Volts, 90°C, Two Conductor



#### **Product Construction:**

#### Conductor:

• 4 AWG thru 4/0 AWG coated annealed copper, bunched wires, rope-lay-stranded per ASTM B172

#### Insulation:

• Ethylene Propylene Rubber (EPR) insulation colored (black and white)

#### Grounding Conductor:

• Coated copper, rope-lay-stranded and shaped with a green elastomer covering designed to keep the grounding conductor in place in the flat

 Extra-heavy-duty, lead-cured Chlorinated Polyethylene (CPE)

#### **Jacket Marking:**

• GENERAL CABLE® ANACONDA® BRAND (SIZE) 2/C FLAT TYPE G 2000 VOLTS P-102-109

#### **Options:**

- · Colored jackets are available
- Anamaxx® jacket

#### Applications:

- · Designed for use as trailing cables on DC mining equipment
- · Designed for use where a grounding conductor is necessary

#### Features:

- Flat construction provides maximum resistance to damage from crushing and runovers
- D-shaped insulation prevents conductors from shifting under the jacket
- · Excellent physical toughness and heat stability



#### Features (cont'd.):

- Excellent heat, moisture, steam, oil, chemical, radiation and compression cut resistance
- · Flexible for easy handling
- · Resists cutting, impact, abrasion, flame and sunlight
- · Excellent thermal stability and physical properties over a broad temperature range

#### Compliances:

- ICEA S-75-381 Portable and Power Feeder Cables for use in mines and similar applications
- · Meets flame test requirements and is accepted for listing by MSHA
- · Approved by the Pennsylvania Department of **Environmental Protection**

#### Packaging:

• Material cut to length and shipped on nonreturnable reels

#### 4 AWG THRU 4/0 AWG CONDUCTORS, TWO CONDUCTOR, FLAT PARALLEL PORTABLE W/GROUND, TYPE G - 2000 VOLTS

		COND.		NOMIN INSULA	TION	GRD. COND.	CAI	NOMINAL Cable		COPPER WEIGHT		NET WEIGHT		
CATALOG	NO. OF	SIZE	COND.	THICKN	ESS	SIZE	DIMEN	SIONS	LBS/	kg/	LBS/	kg/		
NUMBER	COND.	(AWG)	STRAND	INCHES	mm	(AWG)	INCHES	mm	1000 FT	km	1000 FT	km	AMPACITY	
13116.550400	2	4	259	0.060	1.5	7	0.61 x 1.15	15.5 x 29.2	326	485	635	945	127	
13116.550300	2	3	259	0.060	1.5	6	0.68 x 1.26	17.3 x 32.0	412	613	785	1170	145	
13102.830713	2	2	259	0.060	1.5	5	0.73 x 1.35	18.5 x 34.3	518	770	935	1390	167	
13101.629210	2	1	259	0.080	2.0	4	0.81 x 1.55	20.6 x 39.4	655	975	1185	1760	191	
13151.752132	2	1/0	259	0.080	2.0	3	0.93 x 1.67	23.6 x 42.4	843	1254	1470	2190	217	
13114.755200	2	2/0	329	0.080	2.0	2	0.99 x 1.85	25.1 x 47.0	1045	1555	1790	2660	250	
13116.755300	2	3/0	413	0.080	2.0	1	1.03 x 2.00	26.2 x 50.8	1309	1949	2145	3190	286	
13116.755400	2	4/0	532	0.080	2.0	1/0	1.10 x 2.10	27.9 x 53.3	1698	2527	2545	3790	328	

Stock items are available in long lengths for cutting to your specifications. All lengths are subject to a tolerance of +/-5%.

Dimensions and weights shown are nominal; subject to standard industry tolerances. Actual shipping weight may vary These ampacities are based on a conductor temperature of 90°C and an ambient air temperature of 40°C, per ICEA S-75-381, NEMA WC58. For ampacities per National Electrical Code® requirements, refer to the latest NEC edition.









## Anaconda® Brand Type G-GC Power, Flat Parallel Portable w/Ground-Check, EPR/CPE 2000 Volts, 90°C, Three Conductor



#### **Product Construction**

#### Conductor:

• 6 AWG thru 4/0 AWG coated annealed copper, bunched wires, rope-lay-stranded per ASTM B172

#### Insulation:

• Ethylene Propylene Rubber (EPR) insulation colored (black, white and red)

#### Ground-Check Conductor:

· Coated copper, rope-lay-stranded and shaped ground-check conductor is insulated with a vellow elastomer

#### **Grounding Conductor:**

• Coated copper, rope-lay-stranded and shaped with a green elastomer covering designed to keep the grounding conductor in place in the flat assembly

#### Jacket:

• Extra-heavy-duty, lead-cured Chlorinated Polyethylene (CPE)

### Jacket Marking:

 GENERAL CABLE® ANACONDA® BRAND (SIZE) 3/C FLAT TYPE G-GC 2000 VOLTS P-102-109

#### Options:

- · Colored jackets are available
- Anamaxx® jacket

#### Applications:

- · Designed for use as trailing cables on AC mining equipment:
- Where ground monitoring is accomplished with a ground-check conductor
- Where induced voltages in the grounding system do not present a hazard

#### Features:

- Flat construction provides maximum resistance to damage from crushing and runovers
- · Shaped insulation to prevent conductors from shifting under the jacket
- Excellent physical toughness and heat stability
- Excellent heat, moisture, steam, oil, chemical, radiation and compression cut resistance



#### Features (cont'd.):

- · Flexible for easy handling
- · Resists cutting, impact, abrasion and flame
- · Excellent thermal stability and physical properties over a broad temperature range

#### Compliances:

- ICEA S-75-381 Portable and Power Feeder Cables for use in mines and similar applications
- · Meets flame test requirements and is accepted for listing by MSHA
- · Approved by the Pennsylvania Department of Environmental Protection

#### Packaging:

• Material cut to length and shipped on nonreturnable reels

#### 6 AWG THRU 4/0 AWG CONDUCTORS, THREE CONDUCTOR FLAT PARALLEL PORTABLE W/GROUND-CHÉCK, TYPE G-GC - 2000 VOLTS

		COND.		NOMII INSULA	TION	GRD.	GRD-CHECK	NOMINAL Cable		COPPER WEIGHT		NE WEI		
CATALOG	NO. OF	SIZE	COND.	THICK	VESS	SIZE	COND. SIZE	DIMEN	ISIONS	LBS/	kg/	LBS/	kg/	
NUMBER	COND.	(AWG)	STRAND	INCHES	mm	(AWG)	(AWG)	INCHES	mm	1000 FT	km	1000 FT	km	AMPACITY
13162.650600	3	6	133	0.060	1.5	8	8	0.66 x 1.67	16.8 x 42.4	357	532	900	1340	79
13162.650400	3	4	259	0.060	1.5	7	8	0.72 x 1.87	18.3 x 47.5	507	755	1175	1750	104
13164.550300	3	3	259	0.060	1.5	6	6	0.78 x 2.08	19.8 x 52.8	660	982	1395	2080	120
13102.177012	3	2	259	0.060	1.5	5	6	0.85 x 2.23	21.6 x 56.6	807	1201	1625	2415	138
13164.550100	3	1	259	0.080	2.0	4	6	0.96 x 2.50	24.4 x 63.5	1000	1488	2090	3110	161
13164.555100	3	1/0	259	0.080	2.0	3	5	1.01 x 2.67	25.6 x 67.8	1258	1871	2470	3675	186
13164.755200	3	2/0	329	0.080	2.0	2	5	1.09 x 2.86	27.7 x 68.1	1567	2333	2940	4375	215
13164.755300	3	3/0	413	0.080	2.0	1	5	1.18 x 3.12	30.0 x 79.2	1939	2885	3515	5230	249
13164.755400	3	4/0	532	0.080	2.0	1/0	5	1.24 x 3.30	31.5 x 83.8	2485	3698	4245	6315	287

Stock items are available in long lengths for cutting to your specifications. All lengths are subject to a tolerance of +/-5%.

Dimensions and weights shown are nominal; subject to standard industry tolerances. Actual shipping weight may vary.

These ampacities are based on a conductor temperature of 90°C and an ambient air temperature of 40°C, per ICEA S-75-381, NEMA WC58.

For ampacities per National Electrical Code® requirements, refer to the latest NEC edition










# Anaconda® Brand Type G-GC Power, Round Portable w/Ground-Check, EPR/CPE 2000 Volts, 90°C, Three Conductor



#### **Product Construction**

#### Conductor:

 6 AWG thru 500 kcmil coated annealed copper, bunched wires, rope-lay-stranded per ASTM B172

#### Insulation:

• Ethylene Propylene Rubber (EPR) insulation colored (black, white and red)

#### **Ground-Check-Conductor:**

 Annealed copper, rope-lay-stranded per ASTM B172, insulated with high-strength yellow polypropylene

#### **Grounding Conductors:**

 Two coated copper, rope-lay-stranded per ASTM B172

#### Jacket:

 Reinforced, two-layer, extra-heavy-duty, leadcured Chlorinated Polyethylene (CPE)

#### Jacket Marking:

 GENERAL CABLE® ANACONDA® BRAND (SIZE) 3/C TYPE G-GC 2000 VOLTS FT1 FT5 P-7K-102-045 MSHA

#### **Options:**


- · Colored jackets are available
- Anamaxx<sup>®</sup> jacket

#### **Applications:**

- Designed for use as trailing cables on AC mining equipment:
- Where a ground-check conductor is required for fail-safe monitoring
- Where induced voltages in the grounding system will not present a hazard

#### Features:

- Ground-check-conductor provides fail-safe ground monitoring for maximum safety
- Improved ground-check conductor has longer flex life and durability
- Rope-lay-stranded conductors are extremely flexible and resistant to wire breakage



#### Features (cont'd.):

- Excellent heat, moisture, steam, oil, chemical and radiation resistance
- · Flexible for easy handling
- Resists cutting, impact, abrasion, flame and sunlight
- Excellent thermal stability and physical properties over a broad temperature range
- Two-layer jacket is reinforced to provide maximum protection from mechanical damage the cause of most portable cable failures

#### Compliances:

- ICEA S-75-381 Portable and Power Feeder Cables for use in mines and similar applications
- Meets flame test requirements and is accepted for listing by MSHA
- Approved by the Pennsylvania Department of Environmental Protection

#### Packaging:

 Material cut to length and shipped on nonreturnable reels

## 6 THRU 500 KCMIL CONDUCTORS, THREE CONDUCTOR, ROUND PORTABLE W/GROUND-CHECK, TYPE G-GC - 2000 VOLTS

	COND.		NOMINAL INSULATION		GRD.	GRD-CHECK	CAI	INAL BLE	COP WEI		NI WEI			
CATALOG NUMBER	NO. OF COND.	SIZE (AWG)	COND. STRAND	INCHES	mm	SIZE (AWG)	COND. SIZE (AWG)	0. INCHES	υ. mm	LBS/ 1000 FT	kg/ km	LBS/ 1000 FT	kg/ km	AMPACITY
13306.644092	3	6	133	0.060	1.5	10	10	1.05	26.6	360	536	735	1094	79
13304.693196	3	4	259	0.060	1.5	8	10	1.19	30.2	533	794	1065	1585	104
13354.340300	3	3	259	0.060	1.5	8	10	1.24	31.5	654	974	1245	1853	120
13302.772159	3	2	259	0.060	1.5	7	10	1.34	34.0	791	1178	1480	2202	138
13301.422060	3	1	259	0.080	2.0	6	8	1.51	38.3	1016	1512	1885	2805	161
13351.608053	3	1/0	259	0.080	2.0	5	8	1.65	41.9	1263	1880	2290	3408	186
13352.555382	3	2/0	329	0.080	2.0	4	8	1.75	44.4	1581	2352	2710	4033	215
13354.645300	3	3/0	413	0.080	2.0	3	8	1.89	48.0	2023	3010	3270	4866	249
13354.774063	3	4/0	532	0.080	2.0	2	8	2.04	51.8	2535	3773	3975	5915	287
13354.646000	3	250	608	0.095	2.4	2	6	2.39	60.7	2932	4364	4950	7366	320
13352.556200	3	350	851	0.095	2.4	1/0	6	2.68	68.0	4068	6054	6625	9859	394
13354.646500	3	500	1221	0.095	2.4	2/0	6	3.03	76.9	5831	8677	8890	13230	487









# Anaconda® Brand Type G-CGC Power, Round Portable w/Extensible Ground-Check, EPR/CPE 2000 Volts, 90°C, Three Conductor



#### **Product Construction**

#### Conductor:

 1 AWG thru 500 kcmil coated annealed copper, bunched wires, rope-lay-stranded per ASTM B172

#### Insulation:

 Ethylene Propylene Rubber (EPR) insulation colored (black, white and red)

#### **Ground-Check Conductor:**

- Coated copper specially stranded to provide extensibility without sustaining tensile load, thereby providing maximum resistance to flex fatigue
- Insulated with high-strength polypropylene and placed in the center interstice

#### **Grounding Conductors:**

 Three coated copper, rope-lay-stranded per ASTM B172

#### Jacket:

 Reinforced, two-layer, extra-heavy-duty, leadcured Chlorinated Polyethylene (CPE)

#### Jacket Marking:

 GENERAL CABLE® ANACONDA® BRAND (SIZE) 3/C TYPE G-CGC 2000 VOLTS P-7K-102-045 MSHA

#### Options:


- Colored jackets are available
- Anamaxx® jacket

#### **Applications:**

- Designed for use as trailing cables on AC mining equipment:
  - Where a ground-check conductor is required for fail-safe ground monitoring
- With wireless ground monitoring systems (The symmetrical grounding system does not produce induced voltages when operating in a balanced 3-phase system)

#### Features:

- Improved ground-check conductor has longer flex life and durability
- Rope-lay-stranded conductors are extremely flexible and resistant to wire breakage
- Symmetrical grounding system does not produce induced voltages when operating in a balanced 3-phase system



#### Features (cont'd):

- G-CGC can also be used as a Type G cable
- Excellent heat, moisture, steam, oil, chemical and radiation resistance
- · Flexible for easy handling
- Resists cutting, impact, abrasion, flame and sunlight
- Excellent thermal stability and physical properties over a broad temperature range
- Two-layer jacket is reinforced to provide maximum protection from mechanical damage the cause of most portable cable failures

#### Compliances:

- ICEA S-75-381 Portable and Power Feeder Cables for use in mines and similar applications
- Meets flame test requirements and is accepted for listing by MSHA
- Approved by the Pennsylvania Department of Environmental Protection

#### Packaging:

 Material cut to length and shipped on nonreturnable reels

## 1 AWG THRU 500 KCMIL CONDUCTORS, THREE CONDUCTOR, ROUND PORTABLE W/EXTENSIBLE GROUND-CHECK, TYPE G-CGC - 2000 VOLTS

		COND. SIZE		INSULATION		GRD. COP COND. GRD-CHECK CABLE COP		CARLE			NE WEI			
CATALOG NUMBER	NO. OF COND.	(AWG/ kcmil)	COND. STRAND	INCHES	NESS mm	SIZE (AWG)	COND. SIZE (AWG)	O. INCHES	D. mm	LBS/ 1000 FT	kg/ km	LBS/ 1000 FT	kg/ km	AMPACITY
13329.340100	3	1	259	0.080	2.0	7	16	1.65	41.9	1030	1533	2060	2798	161
13329.345100	3	1/0	259	0.080	2.0	6	16	1.72	43.7	1294	1926	2350	3408	186
13329.645200	3	2/0	329	0.080	2.0	5	16	1.89	48.0	1637	2436	2760	4018	215
13329.645300	3	3/0	413	0.080	2.0	4	16	2.03	51.6	2042	3038	3300	4837	249
13329.645400	3	4/0	532	0.080	2.0	3	16	2.16	54.9	2638	3926	3965	5901	287
13329.646000	3	250	608	0.095	2.4	2	16	2.39	60.7	3070	4569	5015	7463	320
13329.646200	3	350	851	0.095	2.4	1	16	2.68	68.1	4224	6286	6595	9814	394
13329.646500	3	500	1221	0.095	2.4	2/0	16	3.03	77.0	6188	9208	9040	13453	487










# Anaconda® Brand Type SHD Power, Flat Portable w/Ground, EPR/CPE 2000 Volts, 90°C, Three Conductor



#### **Product Construction**

#### Conductor:

 2 AWG thru 3/0 AWG coated annealed copper, bunched wires, rope-lay-stranded per ASTM R172

#### Insulation:

• Ethylene Propylene Rubber (EPR) insulation

#### **Insulation Shield:**

• A flexible coated copper/textile braid shield is applied over a non-conducting overlapped tape

#### **Grounding Conductors:**

- Coated copper, rope-lay-stranded per ASTM B172
- Two conductors, shaped and covered with an extruded semi-conducting shield

#### Jacket:

 Reinforced, extra-heavy-duty, lead-cured Chlorinated Polyethylene (CPE)

### Jacket Marking:

 GENERAL CABLE® ANACONDA® BRAND (SIZE) 3/C FLAT TYPE SHD 2000 VOLTS P-7K-102132 MSHA

#### **Options:**

- · Colored jackets are available
- Anamaxx<sup>®</sup> jacket

#### **Applications:**

- Designed for use as trailing cables on AC mining equipment:
- Where induced voltages in the grounding system will not produce a hazard
- On low- and medium-voltage AC circuits where shielding is desired or required

#### Features:

- Flexible insulation shield provides shock hazard protection
- Excellent heat, moisture, steam, oil, chemical and radiation resistance
- · Flexible for easy handling



#### Features (cont'd):

- Resists cutting, impact, abrasion, flame and sunlight
- Excellent thermal stability and physical properties over a broad temperature range

#### Compliances:

- ICEA S-75-381 Portable and Power Feeder Cables for use in mines and similar applications
- Meets flame test requirements and is accepted for listing by MSHA
- Approved by the Pennsylvania Department of Environmental Protection

#### Packaging:

 Material cut to length and shipped on nonreturnable reels

## 2 AWG THRU 3/0 AWG CONDUCTORS, THREE CONDUCTOR, FLAT PORTABLE W/GROUND, TYPE SHD - 2000 VOLTS

		COND.		NOMI INSUL <i>A</i>	TION	GRD. COND.	CA	INAL BLE	COP WEI		NE WEI		
CATALOG NUMBER	NO. OF COND.	SIZE (AWG)	COND. STRAND	INCHES	NESS mm	SIZE (AWG)	INCHES	ISIONS mm	LBS/ 1000 FT	kg/ km	LBS/ 1000 FT	kg/ km	AMPACITY
		1 -7	-										
13792.020200	3	2	259	0.070	1.8	6	0.94 x 2.45	23.9 x 62.2	938	1395	2243	3338	159
13792.020100	3	1	259	0.080	2.0	5	1.04 x 2.64	26.4 x 67.1	1156	1721	2540	3780	184
13792.025100	3	1/0	259	0.080	2.0	4	1.08 x 2.82	27.4 x 71.6	1414	2104	2915	4338	211
13790.025200	3	2/0	329	0.080	2.0	3	1.18 x 2.99	30.0 x 76.0	1766	2628	3346	4980	243
13792.025300	3	3/0	413	0.080	2.0	2	1.25 x 3.29	31.8 x 83.6	2173	3234	3890	5789	279









# Anaconda® Brand Type SHD-GC Power, Shielded Round Portable w/Ground-Check, EPR/CPE 2000 Volts, 90°C, Three Conductor



#### **Product Construction**

#### Conductor:

 6 AWG thru 500 kcmil coated annealed copper, bunched wires, rope-lay-stranded per ASTM B172

#### Insulation:

• Ethylene Propylene Rubber (EPR) insulation

#### **Insulation Shield:**

 A flexible coated copper/textile braid shield is applied over non-conducting overlapped tape

#### **Ground-Check Conductor:**

 Annealed copper, rope-lay-stranded per ASTM B172, insulated with high-strength yellow polypropylene

#### **Grounding Conductors:**

- Coated copper, rope-lay-stranded per ASTM B172
- Two conductors in contact with the flexible copper braid shield

#### Jacket:

 Reinforced, two-layer, extra-heavy-duty, leadcured Chlorinated Polyethylene (CPE)

#### Jacket Marking:

 GENERAL CABLE® ANACONDA® BRAND (SIZE) 3/C TYPE SHD-GC 2000 VOLTS P-7K-102-045 MSHA

#### Options:


- Colored jackets are available
- TPU (Thermoplastic Polyurethane) jacket
- Anamaxx® jacket

#### **Applications:**

- Designed for use as trailing cables on AC mining equipment:
- Where a ground-check conductor is required for fail-safe monitoring
- With Bretby-type cable handling devices on longwall shearers
- Where induced voltages in the grounding system will not produce a hazard
- On low- and medium-voltage AC circuits where shielding is desired or required

#### Features:

- Flexible insulation shield provides shock hazard protection
- Excellent heat, moisture, steam, oil, chemical and radiation resistance



#### Features (cont'd):

- · Flexible for easy handling
- Resists cutting, impact, abrasion, flame and sunlight
- Excellent thermal stability and physical properties over a broad temperature range
- Two-layer jacket is reinforced to provide maximum protection from mechanical damage the cause of most portable cable failures

#### Compliances:

- ICEA S-75-381 Portable and Power Feeder Cables for use in mines and similar applications
- Meets flame test requirements and is accepted for listing by MSHA
- Approved by the Pennsylvania Department of Environmental Protection

#### Packaging:

 Material cut to length and shipped on nonreturnable reels

## 6 AWG THRU 500 KCMIL CONDUCTORS, THREE CONDUCTOR, SHIELDED ROUND PORTABLE W/GROUND-CHECK, TYPE SHD-GC - 2000 VOLTS

		COND. SIZE		NOMII INSULA	TION	GRD. COND.	GRD-CHECK	NOM JAC		NOM CAE		COP WEI		NI WEI		
CATALOG NUMBER	NO. OF COND.		COND. STRAND	THICK	MESS mm	SIZE (AWG)	COND. SIZE	THICK INCHES	MESS mm	INCHES	D. mm	LBS/ 1000 FT	kg/ km	LBS/ 1000 FT	kg/ km	AMPACITY
13306.240600	3	6	133	0.070	1.8	10	10	0.155	3.9	1.29	32.8	502	748	1130	1682	93
13306.240400	3	4	259	0.070	1.8	8	10	0.155	3.9	1.40	35.6	678	1009	1460	2173	122
13349.340300	3	3	259	0.070	1.8	7	10	0.170	4.3	1.51	38.3	831	1237	1680	2500	140
13302.253396	3	2	259	0.070	1.8	6	8	0.170	4.3	1.59	40.4	1007	1499	1990	2961	159
13301.814577	3	1	259	0.080	2.0	5	8	0.190	4.8	1.76	44.7	1228	1828	2385	3549	184
13351.179353	3	1/0	259	0.080	2.0	4	8	0.190	4.8	1.86	47.2	1485	2210	2765	4115	211
13352.658076	3	2/0	329	0.080	2.0	3	8	0.205	5.2	2.00	50.8	1832	2726	3255	4844	243
13349.645300	3	3/0	413	0.080	2.0	2	8	0.205	5.2	2.13	54.1	2249	3347	3890	5789	279
13354.490389	3	4/0	532	0.080	2.0	1	8	0.220	5.6	2.31	58.7	2854	4248	4720	7024	321
13349.646000	3	250	608	0.095	2.4	1/0	6	0.220	5.6	2.51	63.8	3325	4949	5460	8125	355
13349.646100	3	300	741	0.095	2.4	1/0	6	0.235	6.0	2.68	68.1	3946	5873	6395	9517	398
13362.315522	3	350	851	0.095	2.4	2/0	6	0.235	6.4	2.81	71.4	4493	6686	7280	10834	435
13349.646500	3	500	1221	0.095	2.4	4/0	6	0.265	6.7	3.19	81.0	6641	9883	9820	14614	536









## Anaconda® Brand Type SHD-GC Power, Shielded Round Portable w/Ground-Check, EPR/CPE 2000 Volts, 90°C, Three Conductor



#### **Product Construction**

#### Conductor:

 6 AWG thru 500 kcmil coated annealed copper, bunched wires, rope-lay-stranded per ASTM B172

#### Insulation:

• Ethylene Propylene Rubber (EPR) insulation

#### **Insulation Shield:**

• A flexible coated copper/textile braid shield is applied over non-conducting overlapped tape

#### **Ground-Check Conductor:**

 Annealed copper, rope-lay-stranded per ASTM B172, insulated with high-strength yellow polypropylene

#### **Grounding Conductors:**

- · Coated copper, rope-lay-stranded per ASTM B172
- · Two conductors in contact with the flexible copper braid shield

 Reinforced, two-layer, extra-heavy-duty, leadcured Chlorinated Polyethylene (CPE)

#### Jacket Marking:

 GENERAL CABLE® ANACONDA® BRAND (SIZE) 3/C TYPE SHD-GC 2000 VOLTS (-50C) FT1 FT5 CSA LR 27161 P-7K-102-045 MSHA

#### Options:


- Colored jackets are available
- TPU (Thermoplastic Polyurethane) jacket
- Anamaxx® jacket

#### Applications:

- Designed for use as trailing cables on AC mining equipment:
- Where a ground-check conductor is required for fail-safe monitoring
- With Bretby-type cable handling devices on longwall shearers
- Where induced voltages in the grounding system will not produce a hazard
- On low- and medium-voltage AC circuits where shielding is desired or required

#### Features:

- · Flexible insulation shield provides shock hazard
- Excellent heat, moisture, steam, oil, chemical



#### Features (cont'd):

- Flexible for easy handling
- · Resists cutting, impact, abrasion, flame and sunlight
- · Excellent thermal stability and physical properties over a broad temperature range
- Two-laver jacket is reinforced to provide maximum protection from mechanical damagethe cause of most portable cable failures

#### Compliances:

- ICEA S-75-381 Portable and Power Feeder Cables for use in mines and similar applications
- Meets flame test requirements and is accepted for listing by MSHA
- Approved by the Pennsylvania Department of Environmental Protection
- Meets CAN/CSA C22.2 No. 96 Portable Power Cables and is certified by Natural Resources Canada

#### Packaging:

· Material cut to length and shipped on nonreturnable reels

#### 6 AWG THRU 500 KCMIL CONDUCTORS, THREE CONDUCTOR, SHIELDED ROUND PORTABLE W/GROUND-CHEĆK, TYPE SHD-GC - 2000 VOLTS

		COND.		NOMI INSULA		GRD.	CDD CHECK	NOM JAC		NOM CAE		COP WEI		NI WEI		
CATALOG NUMBER	NO. OF COND.	(AWG/	COND. STRAND	THICKI	NESS mm	SIZE (AWG)	GRD-CHECK COND. SIZE (AWG)	THICK	MESS	INCHES	D. mm	LBS/ 1000 FT	kg/ km	LBS/ 1000 FT	kg/ km	AMPACITY
13306.240600.CA	3	6	133	0.070	1.8	10	10	0.155	3.9	1.29	32.8	502	748	1130	1682	93
13306.240400.CA	3	4	259	0.070	1.8	8	10	0.155	3.9	1.40	35.6	678	1009	1460	2173	122
13349.340300.CA	3	3	259	0.070	1.8	7	10	0.170	4.3	1.51	38.3	831	1237	1680	2500	140
13302.253396.CA	3	2	259	0.070	1.8	6	8	0.170	4.3	1.59	40.4	1007	1499	1990	2961	159
13301.814577.CA	3	1	259	0.080	2.0	5	8	0.190	4.8	1.76	44.7	1228	1828	2385	3549	184
13351.179353.CA	3	1/0	259	0.080	2.0	4	8	0.190	4.8	1.86	47.2	1485	2210	2765	4115	211
13352.658076.CA	3	2/0	329	0.080	2.0	3	8	0.205	5.2	2.00	50.8	1832	2726	3255	4844	243
13349.645300.CA	3	3/0	413	0.080	2.0	2	8	0.205	5.2	2.13	54.1	2249	3347	3890	5789	279
13354.490389.CA	3	4/0	532	0.080	2.0	1	8	0.220	5.6	2.31	58.7	2854	4248	4720	7024	321
13349.646000.CA	3	250	608	0.095	2.4	1/0	6	0.220	5.6	2.51	63.8	3325	4949	5460	8125	355
13349.646100.CA	3	300	741	0.095	2.4	1/0	6	0.235	6.0	2.68	68.1	3946	5873	6395	9517	398
13362.315522.CA	3	350	851	0.095	2.4	2/0	6	0.235	6.4	2.81	71.4	4493	6686	7280	10834	435
13349.646500.CA	3	500	1221	0.095	2.4	4/0	6	0.265	6.7	3.19	81.0	6641	9883	9820	14614	536











# Anaconda® Brand Type SHD-CGC Power, Shielded Round Portable w/Extensible Ground-Check, EPR/CPE

2000 Volts, 90°C, Three Conductor



#### **Product Construction**

#### Conductor:

 1 AWG thru 500 kcmil coated annealed copper, bunched wires, rope-lay-stranded per ASTM B172

#### Insulation:

• Ethylene Propylene Rubber (EPR) insulation

#### **Insulation Shield:**

 A flexible coated copper/textile braid shield is applied over a non-conducting overlapped tape

#### **Ground-Check Conductor:**

- Coated copper, specially stranded to provide extensibility without sustaining tensile load, thereby providing maximum resistance to flex fatigue
- Insulated with high-strength polypropylene and placed in the center interstice

#### **Grounding Conductors:**

 Three coated copper, rope-lay-stranded per ASTM B172 in contact with the flexible braid shield

#### Jacket:

 Reinforced, two-layer, extra-heavy-duty, leadcured Chlorinated Polyethylene (CPE)

#### **Jacket Marking:**

 GENERAL CABLE® ANACONDA® BRAND (SIZE) 3/C TYPE SHD-CGC 2000 VOLTS P-7K-102-045 MSHA

#### **Options:**


- · Colored iackets are available
- TPU (Thermoplastic Polyurethane) jacket
- Anamaxx® jacket

#### Applications:

- Designed for use as a trailing cable on AC mining equipment:
  - Where maximum safety is mandatory, including underground mining machines where induced voltages in an unbalanced grounding system could be hazardous
  - On low- and medium-voltage AC circuits where shielding is desired or required

#### Features:

- Flexible insulation shield provides shock hazard protection
- Symmetrical grounding system does not produce induced voltages when operating in a balanced 3-phase system
- Excellent heat, moisture, steam, oil, chemical and radiation resistance



#### Features (cont'd):

- · Flexible for easy handling
- Resists cutting, impact, abrasion, flame and sunlight
- Excellent thermal stability and physical properties over a broad temperature range
- Two-layer jacket is reinforced to provide maximum protection from mechanical damage—the cause of most portable cable failures

#### Compliances:

- ICEA S-75-381 Portable and Power Feeder Cables for use in mines and similar applications
- Meets flame test requirements and is accepted for listing by MSHA
- Approved by the Pennsylvania Department of Environmental Protection

#### Packaging:

 Material cut to length and shipped on nonreturnable reels

## 1 AWG THRU 500 KCMIL CONDUCTORS, THREE CONDUCTOR, SHIELDED ROUND PORTABLE W/EXTENSIBLE GROUND-CHECK, TYPE SHD-CGC - 2000 VOLTS

		COND.		NOMI INSUL <i>A</i>	TION	GRD. COND.	GRD-CHECK	NOM! JAC!	KET	NOM!	BLE	COP WEI		NI WEI		
CATALOG NUMBER	NO. OF COND.		COND. STRAND	THICK!	NESS mm	SIZE (AWG)	COND. SIZE	THICK INCHES	NESS mm	INCHES	D. mm	LBS/ 1000 FT	kg/ km	LBS/ 1000 FT	kg/ km	AMPACITY
13340.340100	3	1	259	0.080	2.0	7	16	0.190	4.8	1.85	47.0	1196	1780	2450	3645	184
13340.355100	3	1/0	259	0.080	2.0	6	16	0.190	4.8	1.95	49.5	1469	2186	2779	4129	211
13340.645200	3	2/0	329	0.080	2.0	5	16	0.205	5.2	2.09	53.1	1819	2708	3310	4925	243
13340.645300	3	3/0	413	0.080	2.0	4	16	0.205	5.2	2.21	56.1	2237	3330	3950	5877	279
13340.645400	3	4/0	532	0.080	2.0	3	16	0.220	5.6	2.36	59.9	2845	4233	4630	6889	321
13340.646000	3	250	608	0.095	2.4	2	16	0.235	6.0	2.51	63.8	3290	4896	5440	8096	355
13340.646100	3	300	741	0.095	2.4	1	16	0.235	6.0	2.68	68.1	4002	5956	6300	9375	398
13340.646200	3	350	851	0.095	2.4	1	16	0.235	6.4	2.81	71.4	4461	6639	7030	10462	435
13340.646500	3	500	1221	0.095	2.4	2/0	16	0.265	6.7	3.19	81.0	6460	9614	9525	14175	536

Stock items are available in long lengths for cutting to your specifications. All lengths are subject to a tolerance of +/-5%. Dimensions and weights shown are nominal, subject to standard industry tolerances. Actual shipping weight may vary.

These ampacities are based on a conductor temperature of 90°C and an ambient air temperature of 40°C, per ICEA S-75-381,

NEMA WC58. For ampacities per National Electrical Code® requirements, refer to the latest NEC edition.










## Anaconda® Brand Type SHD-BGC Power, Shielded Round Portable w/Extensible Ground-Check, EPR/CPE

2000 Volts, 90°C, Three Conductor



#### **Product Construction**

#### Conductor:

• 1 AWG thru 500 kcmil coated annealed copper, bunched wires, rope-lay-stranded per ASTM

#### Insulation:

• Ethylene Propylene Rubber (EPR) insulation

#### **Insulation Shield:**

• A flexible coated copper/textile braid shield is applied over a non-conducting overlapped tape

#### **Ground-Check Conductor:**

- · Coated copper, specially stranded to provide extensibility without sustaining tensile load, thereby providing maximum resistance to flex
- · Insulated with high-strength polypropylene and placed in the center interstice

#### **Grounding Conductors:**

 Three coated copper, rope-lay-stranded per ASTM B172 in contact with the flexible braid

#### Jacket:

· Reinforced, two-layer, extra-heavy-duty, leadcured Chlorinated Polyethylene (CPE)

#### Jacket Marking:


 GENERAL CABLE® ANACONDA® BRAND (SIZE) 3/C TYPE SHD-BGC 2000 VOLTS (-50C) FT1 FT5 CSA LR 27161 P-7K-102-045 MSHA

- Colored iackets are available
- TPU (Thermoplastic Polyurethane) jacket
- Anamaxx® jacket

#### Applications:

- · Designed for use as a trailing cable on AC mining equipment:
  - Where maximum safety is mandatory, including underground mining machines where induced voltages in an unbalanced grounding system could be hazardous
  - On low- and medium-voltage AC circuits where shielding is desired or required

- · Flexible insulation shield provides shock hazard
- · Symmetrical grounding system does not produce induced voltages when operating in a balanced 3-phase system
- · Excellent heat, moisture, steam, oil, chemical and radiation resistance



#### Features (cont'd):

- · Flexible for easy handling
- Resists cutting, impact, abrasion, flame and sunlight
- · Excellent thermal stability and physical properties over a broad temperature range
- Two-laver jacket is reinforced to provide maximum protection from mechanical damage-the cause of most portable cable failures

#### Compliances:

- ICEA S-75-381 Portable and Power Feeder Cables for use in mines and similar applications
- · Meets flame test requirements and is accepted for listing by MSHA
- Approved by the Pennsylvania Department of **Environmental Protection**
- Meets CAN/CSA C22.2 No. 96 Portable Power Cables and is certified by Natural Resources

#### Packaging:

· Material cut to length and shipped on nonreturnable reels

#### 1 AWG THRU 500 KCMIL CONDUCTORS, THREE CONDUCTOR, SHIELDED ROUND PORTABLE W/EXTENSIBLE GROUND-CHECK, TYPE SHD-BGC - 2000 VOLTS

		COND.		NOMII INSULA	TION	GRD.	GRD-CHECK	NOM JAC	KET	NOMI CAB	LE	COP WEI		NI WEI		
CATALOG NUMBER	NO. OF COND.		COND. STRAND	THICKN	Mm	SIZE (AWG)	COND. SIZE (AWG)	THICK INCHES	NESS mm	INCHES	o. mm	LBS/ 1000 FT	kg/ km	LBS/ 1000 FT	kg/ km	AMPACITY
13340.340100.CA	3	1	259	0.080	2.0	7	16	0.190	4.8	1.85	47.0	1196	1780	2450	3645	184
13340.355100.CA	3	1/0	259	0.080	2.0	6	16	0.190	4.8	1.95	49.5	1469	2186	2779	4129	211
13340.645200.CA	3	2/0	329	0.080	2.0	5	16	0.205	5.2	2.09	53.1	1819	2708	3310	4925	243
13340.645300.CA	3	3/0	413	0.080	2.0	4	16	0.205	5.2	2.21	56.1	2237	3330	3950	5877	279
13340.645400.CA	3	4/0	532	0.080	2.0	3	16	0.220	5.6	2.36	59.9	2845	4233	4630	6889	321
13340.646000.CA	3	250	608	0.095	2.4	2	16	0.235	6.0	2.51	63.8	3290	4896	5440	8096	355
13340.646100.CA	3	300	741	0.095	2.4	1	16	0.235	6.0	2.68	68.1	4002	5956	6300	9375	398
13340.646200.CA	3	350	851	0.095	2.4	1	16	0.235	6.4	2.81	71.4	4461	6639	7030	10462	435
13340.646500.CA	3	500	1221	0.095	2.4	2/0	16	0.265	6.7	3.19	81.0	6460	9614	9525	14175	536











# Anaconda® Brand Type SHD-GC Power, Shielded Round Portable w/Ground-Check, EPR/CPE 5000 Volts, 90°C, Three Conductor



#### **Product Construction**

#### Conductor:

 6 AWG thru 500 kcmil coated annealed copper, bunched wires, rope-lay-stranded per ASTM B172

#### **Extruded Strand Shield (ESS):**

 Extruded thermosetting semi-conducting stress control layer over conductor

#### Insulation:

 Ethylene Propylene Rubber (EPR) insulation colored for contrasting with black conducting layer

#### **Insulation Shield:**

 A flexible coated copper/textile braid shield is applied over a non-conducting overlapped tape

#### **Ground-Check Conductor:**

 Annealed copper, rope-lay-stranded per ASTM B172, insulated with high-strength yellow polypropylene

#### **Grounding Conductors:**

- Coated copper, rope-lay-stranded per ASTM B172
- Two conductors in contact with the flexible copper braid shield

#### Jacket:

 Reinforced, two-layer, extra-heavy-duty, leadcured Chlorinated Polyethylene (CPE)

#### Jacket Marking:

 GENERAL CABLE® ANACONDA® BRAND (SIZE) 3/C TYPE SHD-GC 5000 VOLTS P-7K-102-046 MSHA

#### Options:


- · Colored jackets are available
- TPU (Thermoplastic Polyurethane) jacket
- Anamaxx® jacket

#### **Applications:**

- Designed for use as a trailing cable on AC mining equipment:
  - Where service conditions are severe and maximum safety is mandatory (such as power shovels and draglines in open-pit mines, quarries, gantry cranes and slag reclaiming)
  - For high-voltage distribution in underground mines where frequent relocation is necessary

#### Features:

 Simultaneous extrusion and vulcanization of both strand shield and insulation form a virtually perfect electrode, eliminating unequal electrical stresses



#### Features (cont'd):

- Excellent heat, moisture, steam, oil, corona, chemical and radiation resistance
- Flexible for easy handling
- High dielectric strength
- Electrical stability under stress
- · Low dielectric loss
- Resists cutting, impact, abrasion, flame and sunlight
- Excellent thermal stability and physical properties over a broad temperature range
- Two-layer jacket is reinforced to provide maximum protection from mechanical damage the cause of most portable cable failures

#### Compliances:

- ICEA S-75-381 Portable and Power Feeder Cables for use in mines and similar applications
- Meets flame test requirements and is accepted for listing by MSHA
- Approved by the Pennsylvania Department of Environmental Protection

#### Packaging:

 Material cut to length and shipped on nonreturnable reels

## 6 AWG THRU 500 KCMIL CONDUCTORS, THREE CONDUCTOR, SHIELDED ROUND PORTABLE W/GROUND-CHECK, TYPE SHD-GC - 5000 VOLTS

		COND. SIZE		NOMI INSUL <i>A</i>	TION	GRD. COND.	GRD-CHECK	NOM JAC	KET	NOM! CAE	BLE	COP WEI		NI WEI		
CATALOG NUMBER	NO. OF		COND. STRAND	THICKI	MESS	SIZE (AWG)	COND. SIZE	THICK	MESS	0.I	D. mm	LBS/ 1000 FT	kg/ km	LBS/ 1000 FT	kg/ km	AMPACITY
		,				(	()									
16241.210600	3	6	133	0.110	2.8	10	8	0.185	4.7	1.56	39.6	540	804	1560	2322	93
16204.858221	3	4	259	0.110	2.8	8	8	0.185	4.7	1.68	42.7	720	1072	1895	2820	122
16202.317964	3	2	259	0.110	2.8	6	8	0.205	5.2	1.87	47.9	1030	1533	2445	3639	159
16201.396409	3	1	259	0.110	2.8	5	8	0.205	5.2	1.95	49.5	1248	1857	2800	4167	184
16241.615100	3	1/0	259	0.110	2.8	4	8	0.220	5.6	2.08	52.8	1533	2281	3230	4807	211
16252.271926	3	2/0	329	0.110	2.8	3	8	0.220	5.6	2.20	55.9	1854	2760	3800	5655	243
16241.215300	3	3/0	413	0.110	2.8	2	8	0.235	6.0	2.36	59.9	2322	3456	4475	6660	279
16254.730315	3	4/0	532	0.110	2.8	1	8	0.235	6.0	2.50	63.5	2936	4369	5265	7835	321
16241.216000	3	250	608	0.120	3.0	1/0	6	0.250	6.4	2.69	68.3	3340	4970	6105	9085	355
16241.216300	3	300	741	0.120	3.0	1/0	6	0.250	6.4	2.81	71.4	3962	5897	6875	10231	398
16262.687414	3	350	851	0.120	3.0	2/0	6	0.265	6.7	2.95	74.9	4522	6730	7795	11600	435
16265.570479	3	500	1221	0.120	3.0	4/0	6	0.280	7.1	3.31	84.1	6515	9696	10415	15499	536









## Anaconda® Brand Type SHD-GC Power, Shielded Round Portable w/Ground-Check, EPR/CPE 5000 Volts, 90°C, Three Conductor



#### **Product Construction**

#### Conductor:

· 6 AWG thru 500 kcmil coated annealed copper, bunched wires, rope-lay-stranded per ASTM

#### **Extruded Strand Shield (ESS):**

Extruded thermosetting semi-conducting stress control laver over conductor

• Ethylene Propylene Rubber (EPR) insulation colored for contrasting with black conducting layer

#### Insulation Shield:

 A flexible coated copper/textile braid shield is applied over a non-conducting overlapped tape

#### **Ground-Check Conductor:**

· Annealed copper, rope-lay-stranded per ASTM B172, insulated with high-strength yellow

#### **Grounding Conductors:**

- Coated copper, rope-lay-stranded per
- Two conductors in contact with the flexible copper braid shield

· Reinforced, two-layer, extra-heavy-duty, leadcured Chlorinated Polyethylene (CPE)

#### **Jacket Marking:**

• GENERAL CABLE® ANACONDA® BRAND (SIZE) 3/C TYPE SHD-GC 5000 VOLTS (-50C) FT1 FT5 CSA LR 27161 P-7K-102-046 MSHA

#### Options:

- Colored jackets are available
- TPU (Thermoplastic Polyurethane) jacket
- Anamaxx® iacket

#### Applications:

- · Designed for use as a trailing cable on AC mining equipment:
- Where service conditions are severe and maximum safety is mandatory (such as power shovels and draglines in open-pit mines,
- quarries, gantry cranes and slag reclaiming) - For high-voltage distribution in underground mines where frequent relocation is necessary

· Simultaneous extrusion and vulcanization of both strand shield and insulation form a virtually perfect electrode, eliminating unequal electrical



#### Features (cont'd):

- · Excellent heat, moisture, steam, oil, corona, chemical and radiation resistance
- · Flexible for easy handling
- · High dielectric strength
- · Electrical stability under stress
- · Low dielectric loss
- · Resists cutting, impact, abrasion, flame and sunlight
- · Excellent thermal stability and physical properties over a broad temperature range
- Two-layer jacket is reinforced to provide maximum protection from mechanical damagethe cause of most portable cable failures

#### Compliances:

- ICEA S-75-381 Portable and Power Feeder Cables for use in mines and similar applications
- Meets flame test requirements and is accepted for listing by MSHA
- · Approved by the Pennsylvania Department of **Environmental Protection**
- Meets CAN/CSA C22.2 No. 96 Portable Power Cables and is certified by Natural Resources Canada

#### Packaging:

· Material cut to length and shipped on non-

#### 6 AWG THRU 500 KCMIL CONDUCTORS, THREE CONDUCTOR, SHIELDED ROUND PORTABLE W/GROUND-CHECK. TYPE SHD-GC - 5000 VOLTS

		COND.		NOMI INSUL <i>A</i>	TION	GRD. COND.	GRD-CHECK	NOM JAC	KET	NOM!	BLE	COP WEI		NI WEI	ET GHT	
CATALOG NUMBER	NO. OF COND.		COND. STRAND	INCHES	NESS mm	SIZE (AWG)	COND. SIZE (AWG)	THICK INCHES	MESS mm	O.I	D. mm	LBS/ 1000 FT	kg/ km	LBS/ 1000 FT	kg/ km	AMPACITY
16241.210600.CA	3	6	133	0.110	2.8	10	8	0.185	4.7	1.56	39.6	540	804	1560	2322	93
16204.858221.CA	3	4	259	0.110	2.8	8	8	0.185	4.7	1.68	42.7	720	1072	1895	2820	122
16202.317964.CA	3	2	259	0.110	2.8	6	8	0.205	5.2	1.87	47.9	1030	1533	2445	3639	159
16201.396409.CA	3	1	259	0.110	2.8	5	8	0.205	5.2	1.95	49.5	1248	1857	2800	4167	184
16241.615100.CA	3	1/0	259	0.110	2.8	4	8	0.220	5.6	2.08	52.8	1533	2281	3230	4807	211
16252.271926.CA	3	2/0	329	0.110	2.8	3	8	0.220	5.6	2.20	55.9	1854	2760	3800	5655	243
16241.215300.CA	3	3/0	413	0.110	2.8	2	8	0.235	6.0	2.36	59.9	2322	3456	4475	6660	279
16254.730315.CA	3	4/0	532	0.110	2.8	1	8	0.235	6.0	2.50	63.5	2936	4369	5265	7835	321
16241.216000.CA	3	250	608	0.120	3.0	1/0	6	0.250	6.4	2.69	68.3	3340	4970	6105	9085	355
16241.216300.CA	3	300	741	0.120	3.0	1/0	6	0.250	6.4	2.81	71.4	3962	5897	6875	10231	398
16262.687414.CA	3	350	851	0.120	3.0	2/0	6	0.265	6.7	2.95	74.9	4522	6730	7795	11600	435
16265.570479.CA	3	500	1221	0.120	3.0	4/0	6	0.280	7.1	3.31	84.1	6515	9696	10415	15499	536











# Anaconda® Brand Type SHD-CGC Power, Shielded Round Portable w/Extensible Ground-Check, EPR/CPE

5000 Volts, 90°C, Three Conductor



#### **Product Construction**

#### Conductor:

 1 AWG thru 500 kcmil coated annealed copper, bunched wires, rope-lay-stranded per ASTM B172

#### **Extruded Strand Shield (ESS):**

Extruded thermosetting semi-conducting stress control layer over conductor

#### Insulation:

 Ethylene Propylene Rubber (EPR) insulation colored for contrasting with black conducting layer

#### **Insulation Shield:**

 A flexible coated copper/textile braid shield is applied over a non-conducting overlapped tape

#### **Ground-Check Conductor:**

- Coated copper, specially stranded to provide extensibility without sustaining tensile load, thereby providing maximum resistance to flex fatigue
- Insulated with high-strength polypropylene and placed in the center interstice

#### **Grounding Conductors:**

 Three coated copper, rope-lay-stranded per ASTM B172 in contact with the flexible braid shield

#### Jacket:

 Reinforced, two-layer, extra-heavy-duty, leadcured Chlorinated Polyethylene (CPE)

#### Jacket Marking:

 GENERAL CABLE® ANACONDA® BRAND (SIZE) 3/C TYPE SHD-CGC 5000 VOLTS P-7K-102-046 MSHA

#### Options:

- · Colored jackets are available
- TPU (Thermoplastic Polyurethane) jacket
- Anamaxx® jacket

#### **Applications:**

- Designed for use as a trailing cable on AC mining equipment:
  - Where maximum safety is mandatory, including underground mining machines where induced voltages in an unbalanced grounding system could be hazardous
  - On low- and medium-voltage AC circuits where shielding is desired or required

#### Features:

- Flexible insulation shield provides shock hazard protection
- Symmetrical grounding system does not produce induced voltages when operating in a balanced 3-phase system



#### Features (cont'd):

- Excellent heat, moisture, steam, oil, chemical and radiation resistance
- Flexible for easy handling
- Resists cutting, impact, abrasion, flame and sunlight
- Excellent thermal stability and physical properties over a broad temperature range
- Two-layer jacket is reinforced to provide maximum protection from mechanical damage—the cause of most portable cable failures

#### Compliances:

- ICEA S-75-381 Portable and Power Feeder Cables for use in mines and similar applications
- Meets flame test requirements and is accepted for listing by MSHA
- Approved by the Pennsylvania Department of Environmental Protection

#### Packaging:

 Material cut to length and shipped on nonreturnable reels

## 1 AWG THRU 500 KCMIL CONDUCTORS, THREE CONDUCTOR, SHIELDED ROUND PORTABLE W/EXTENSIBLE GROUND-CHECK, TYPE SHD-CGC - 5000 VOLTS

		. •		•, =,				J L O	,		-	0000		•		
		COND. SIZE		NOMI INSUL <i>A</i>	TION	GRD. COND.	GRD-CHECK	NOM JAC	KET	NOM CAE	BLE	COP WEI		NI WEI		
CATALOG	NO. OF		COND.	THICK	NESS	SIZE	COND. SIZE	THICK	NESS	0.	D.	LBS/	kg/	LBS/	kg/	
NUMBER	COND.	kcmil)	STRAND	INCHES	mm	(AWG)	(AWG)	INCHES	mm	INCHES	mm	1000 FT	km	1000 FT		AMPACITY
16299.060100	3	1	259	0.110	2.8	7	16	0.205	5.2	1.98	50.29	1211	1802	2843	4231	184
16299.065100	3	1/0	259	0.110	2.8	6	16	0.220	5.6	2.10	53.34	1473	2192	3319	4939	211
16252.530102	3	2/0	329	0.110	2.8	5	16	0.220	5.6	2.20	55.88	1879	2796	3965	5900	243
16299.065300	3	3/0	413	0.110	2.8	4	16	0.235	6.0	2.36	59.94	2279	3391	4729	7037	279
16299.065400	3	4/0	532	0.110	2.8	3	16	0.235	6.0	2.50	63.50	2838	4223	5626	8372	321
16299.066000	3	250	608	0.120	3.0	2	16	0.250	6.4	2.69	68.33	3406	5068	6488	9655	355
16299.066100	3	300	741	0.120	3.0	1	16	0.250	6.4	2.81	71.37	3698	5503	7141	10627	398
16299.066200	3	350	851	0.120	3.0	1	16	0.265	6.7	2.95	74.93	4287	6379	8061	11996	435
16299.066500	3	500	1221	0.120	3.0	2/0	16	0.280	7.1	3.31	84.07	6500	9673	11514	17134	536









## Anaconda® Brand Type SHD-BGC Power, Shielded Round Portable w/Extensible Ground-Check, EPR/CPE

5000 Volts, 90°C, Three Conductor



#### **Product Construction**

#### Conductor:

• 1 AWG thru 500 kcmil coated annealed copper, bunched wires, rope-lay-stranded per ASTM B172

#### Extruded Strand Shield (ESS):

· Extruded thermosetting semi-conducting stress control layer over conductor

#### Insulation:

• Ethylene Propylene Rubber (EPR) insulation colored for contrasting with black conducting layer

#### **Insulation Shield:**

 A flexible coated copper/textile braid shield is applied over a non-conducting overlapped tape

#### **Ground-Check Conductor:**

- · Coated copper, specially stranded to provide extensibility without sustaining tensile load, thereby providing maximum resistance to flex
- · Insulated with high-strength polypropylene and placed in the center interstice

#### **Grounding Conductors:**

· Three coated copper, rope-lay-stranded per ASTM B172 in contact with the flexible braid

#### Jacket:

Reinforced, two-layer, extra-heavy-duty, leadcured Chlorinated Polyethylene (CPE)

#### Jacket Marking:

 GENERAL CABLE® ANACONDA® BRAND (SIZE) 3/C TYPE SHD-BGC 5000 VOLTS (-50C) FT1 FT5 CSA LR 27161 P-7K-102-046 MSHA

#### Options:

- · Colored jackets are available
- TPU (Thermoplastic Polyurethane) jacket
- Anamaxx® jacket

#### Applications:

- · Designed for use as a trailing cable on AC mining equipment:
  - Where maximum safety is mandatory, including underground mining machines where induced voltages in an unbalanced grounding system could be hazardous
- On low- and medium-voltage AC circuits where shielding is desired or required

#### Features:

- · Flexible insulation shield provides shock hazard
- Symmetrical grounding system does not produce induced voltages when operating in a balanced 3-phase system



#### Features (cont'd):

- Excellent heat, moisture, steam, oil, chemical and radiation resistance
- Flexible for easy handling
- · Resists cutting, impact, abrasion, flame and sunlight
- Excellent thermal stability and physical properties over a broad temperature range
- · Two-layer jacket is reinforced to provide maximum protection from mechanical damage—the cause of most portable cable failures

#### Compliances:

- ICEA S-75-381 Portable and Power Feeder Cables for use in mines and similar applications
- Meets flame test requirements and is accepted for listing by MSHA
- Approved by the Pennsylvania Department of **Environmental Protection**
- Meets CAN/CSA C22.2 No. 96 Portable Power Cables and is certified by Natural Resources Canada

· Material cut to length and shipped on nonreturnable reels

## 1 AWG THRU 500 KCMIL CONDUCTORS, THREE CONDUCTOR, SHIELDED ROUND PORTABLE W/EXTENSIBLE GROUND-CHECK, TYPE SHD-BGC - 5000 VOLTS

		. 011	IADEL I	V/ L/\	-1101		INCOIND-	311E01	,	_ OI 1D	Dao	0000	VOLI			
		COND. SIZE		NOMII INSULA	TION	GRD. COND.	GRD-CHECK	NOM! JAC!	KET	NOM CAI	BLE	COP WEI		NI WEI		
	NO. OF	(AWG/	COND.	THICK	IESS	SIZE	COND. SIZE	IHICK	NESS	0.		LBS/	kg/	LBS/	kg/	
NUMBER	COND.	kcmil)	STRAND	INCHES	mm	(AWG)	(AWG)	INCHES	mm	INCHES	mm	1000 FT	km	1000 FT	km	AMPACITY
16299.060100.CA	3	1	259	0.110	2.8	7	16	0.205	5.2	1.98	50.29	1211	1802	2843	4231	184
16299.065100.CA	3	1/0	259	0.110	2.8	6	16	0.220	5.6	2.10	53.34	1473	2192	3319	4939	211
16252.530102.CA	3	2/0	329	0.110	2.8	5	16	0.220	5.6	2.20	55.88	1879	2796	3965	5900	243
16299.065300.CA	3	3/0	413	0.110	2.8	4	16	0.235	6.0	2.36	59.94	2279	3391	4729	7037	279
16299.065400.CA	3	4/0	532	0.110	2.8	3	16	0.235	6.0	2.50	63.50	2838	4223	5626	8372	321
16299.066000.CA	3	250	608	0.120	3.0	2	16	0.250	6.4	2.69	68.33	3406	5068	6488	9655	355
16299.066100.CA	3	300	741	0.120	3.0	1	16	0.250	6.4	2.81	71.37	3698	5503	7141	10627	398
16299.066200.CA	3	350	851	0.120	3.0	1	16	0.265	6.7	2.95	74.93	4287	6379	8061	11996	435
16299.066500.CA	3	500	1221	0.120	3.0	2/0	16	0.280	7.1	3.31	84.07	6500	9673	11514	17134	536











# Anaconda® Brand Type SHD-GC Power, Shielded Round Portable w/Ground-Check, EPR/CPE 8000 Volts, 90°C, Three Conductor



#### **Product Construction**

#### Conductor:

 4 AWG thru 500 kcmil coated annealed copper, bunched wires, rope-lay-stranded per ASTM B172

#### **Extruded Strand Shield (ESS):**

• Extruded thermosetting semi-conducting stress control layer over conductor

#### Insulation

 Ethylene Propylene Rubber (EPR) insulation colored for contrast with black conducting layer

#### **Insulation Shield:**

 A flexible coated copper/textile braid shield is applied over a conducting overlapped tape

#### **Ground-Check Conductor:**

 Annealed copper, rope-lay-stranded per ASTM B172, insulated with high-strength yellow polypropylene

#### **Grounding Conductors:**

- Coated copper, rope-lay-stranded per ASTM B172
- Two conductors in contact with the flexible copper braid shield

#### Jacket:

 Reinforced, two-layer, extra-heavy-duty, leadcured Chlorinated Polyethylene (CPE)

#### Jacket Marking:

 GENERAL CABLE® ANACONDA® BRAND (SIZE) 3/C TYPE SHD-GC 8000 VOLTS P-7K-102-046 MSHA

#### **Options:**

- · Colored jackets are available
- TPU (Thermoplastic Polyurethane) jacket
- Anamaxx<sup>®</sup> jacket

#### **Applications:**

- Designed for use as a trailing cable on AC mining equipment:
  - Where service conditions are severe and maximum safety is mandatory (such as power shovels and draglines in open-pit mines, quarries, gantry cranes and slag reclaiming)
- For high-voltage distribution in underground mines where frequent relocation is necessary

#### Features:

 Simultaneous extrusion and vulcanization of both strand shield and insulation form a virtually perfect electrode, eliminating unequal electrical stresses



#### Features (cont'd):

- Excellent heat, moisture, steam, oil, corona, chemical and radiation resistance
- Flexible for easy handling
- High dielectric strength
- Electrical stability under stress
- Low dielectric loss
- Resists cutting, impact, abrasion, flame and sunlight
- Excellent thermal stability and physical properties over a broad temperature range
- Two-layer jacket is reinforced to provide maximum protection from mechanical damage—the cause of most portable cable failures

#### Compliances:

- ICEA S-75-381 Portable and Power Feeder Cables for use in mines and similar applications
- Meets flame test requirements and is accepted for listing by MSHA
- Approved by the Pennsylvania Department of Environmental Protection

#### Packaging:

 Material cut to length and shipped on nonreturnable reels

## 4 AWG THRU 500 KCMIL CONDUCTORS, THREE CONDUCTOR, SHIELDED ROUND PORTABLE W/GROUND-CHECK, TYPE SHD-GC - 8000 VOLTS

			. •	.,	,		ID-OITEOI	.,	_							
		COND. SIZE		NOMI INSULA THICKI	TION	GRD. COND.	GRD-CHECK	NOM JAC THICK	KET	NOM CAE O.	BLE	COP WEI		WEI		
CATALOG	NO. OF	(	COND.			SIZE	COND. SIZE					LBS/	kg/	LBS/	kg/	****
NUMBER	COND.	kcmil)	STRAND	INCHES	mm	(AWG)	(AWG)	INCHES	mm	INCHES	mm	1000 FT	km	1000 FT	km	AMPACITY
16243.310400	3	4	259	0.150	3.8	8	8	0.205	5.2	1.94	49.3	764	1138	2308	3594	122
16243.310200	3	2	259	0.150	3.8	6	8	0.220	5.6	2.12	53.8	1064	1583	2920	4554	159
16243.310100	3	1	259	0.150	3.8	5	8	0.220	5.6	2.21	56.1	1287	1915	3292	5104	184
16243.615100	3	1/0	259	0.150	3.8	4	8	0.220	5.6	2.32	58.9	1553	2311	3675	5700	211
16252.201837	3	2/0	329	0.150	3.8	3	8	0.235	6.0	2.46	62.5	1896	2822	4304	6593	243
16243.615300	3	3/0	413	0.150	3.8	2	8	0.250	6.4	2.62	66.5	2329	3466	5200	7738	279
16254.709412	3	4/0	532	0.150	3.8	1	8	0.250	6.4	2.75	69.8	2889	4299	5840	8713	321
16243.616000	3	250	608	0.150	3.8	1/0	6	0.250	6.4	2.89	73.4	3434	5111	6774	9948	355
16243.616100	3	300	741	0.150	3.8	1/0	6	0.265	6.7	3.04	77.2	3975	5915	7423	11384	398
16243.616200	3	350	851	0.150	3.8	2/0	6	0.280	7.1	3.21	81.3	4522	6730	8543	12739	435
16243.616500	3	500	1221	0.150	3.8	4/0	6	0.295	7.5	3.56	90.4	6566	9771	11260	16757	536









## Anaconda® Brand Type SHD-GC Power, Shielded Round Portable w/Ground-Check, EPR/CPE 8000 Volts, 90°C, Three Conductor



#### **Product Construction**

#### Conductor:

 4 AWG thru 500 kcmil coated annealed copper, bunched wires, rope-lay-stranded per ASTM

### Extruded Strand Shield (ESS):

Extruded thermosetting semi-conducting stress control layer over conductor

• Ethylene Propylene Rubber (EPR) insulation colored for contrast with black conducting layer

#### **Insulation Shield:**

• A flexible coated copper/textile braid shield is applied over a conducting overlapped tape

#### **Ground-Check Conductor:**

 Annealed copper, rope-lay-stranded per ASTM B172, insulated with high-strength yellow polypropylene

#### **Grounding Conductors:**

- Coated copper, rope-lay-stranded per
- · Two conductors in contact with the flexible copper braid shield

 Reinforced, two-layer, extra-heavy-duty, leadcured Chlorinated Polyethylene (CPE)

#### **Jacket Marking:**

• GENERAL CABLE® ANACONDA® BRAND (SIZE) 3/C TYPE SHD-GC 8000 VOLTS (-50C) FT1 FT5 CSA LR 27161 P-7K-102-046 MSHA

#### Options:

- · Colored jackets are available
- TPU (Thermoplastic Polyurethane) jacket
- Anamaxx® jacket

#### Applications:

- · Designed for use as a trailing cable on AC mining equipment:
- Where service conditions are severe and maximum safety is mandatory (such as power shovels and draglines in open-pit mines, quarries, gantry cranes and slag reclaiming)
- For high-voltage distribution in underground mines where frequent relocation is necessary

· Simultaneous extrusion and vulcanization of both strand shield and insulation form a virtually perfect electrode, eliminating unequal electrical



#### Features (cont'd):

- · Excellent heat, moisture, steam, oil, corona, chemical and radiation resistance
- · Flexible for easy handling
- · High dielectric strength
- · Electrical stability under stress
- · Low dielectric loss
- · Resists cutting, impact, abrasion, flame and sunlight
- · Excellent thermal stability and physical properties over a broad temperature range
- · Two-layer jacket is reinforced to provide maximum protection from mechanical damage-the cause of most portable cable failures

#### Compliances:

- ICEA S-75-381 Portable and Power Feeder Cables for use in mines and similar applications
- Meets flame test requirements and is accepted for listing by MSHA
- Approved by the Pennsylvania Department of **Environmental Protection**
- Meets CAN/CSA C22.2 No. 96 Portable Power Cables and is certified by Natural Resources Canada

#### Packaging:

· Material cut to length and shipped on nonreturnable reels

#### 4 AWG THRU 500 KCMIL CONDUCTORS, THREE CONDUCTOR, SHIELDED ROUND PORTABLE W/GROUND-CHECK, TYPE SHD-GC - 8000 VOLTS

		COND. NOMINA INSULATI		,		00.	.,	_			OLIG					
		SIZE			TION	GRD. COND.		NOM JAC THICK	KET	NOMI CAE 0.1	BLE	COP WEI		NI WEI	GHT	
	NO. OF		COND.			SIZE	COND. SIZE			<u> </u>		LBS/	kg/	LBS/	kg/	
NUMBER	COND.	kcmil)	STRAND	INCHES	mm	(AWG)	(AWG)	INCHES	mm	INCHES	mm	1000 FT	km	1000 FT	km	AMPACITY
16243.310400.CA	3	4	259	0.150	3.8	8	8	0.205	5.2	1.94	49.3	764	1138	2308	3594	122
16243.310200.CA	3	2	259	0.150	3.8	6	8	0.220	5.6	2.12	53.8	1064	1583	2920	4554	159
16243.310100.CA	3	1	259	0.150	3.8	5	8	0.220	5.6	2.21	56.1	1287	1915	3292	5104	184
16243.615100.CA	3	1/0	259	0.150	3.8	4	8	0.220	5.6	2.32	58.9	1553	2311	3675	5700	211
16252.201837.CA	3	2/0	329	0.150	3.8	3	8	0.235	6.0	2.46	62.5	1896	2822	4304	6593	243
16243.615300.CA	3	3/0	413	0.150	3.8	2	8	0.250	6.4	2.62	66.5	2329	3466	5200	7738	279
16254.709412.CA	3	4/0	532	0.150	3.8	1	8	0.250	6.4	2.75	69.8	2889	4299	5840	8713	321
16243.616000.CA	3	250	608	0.150	3.8	1/0	6	0.250	6.4	2.89	73.4	3434	5111	6774	9948	355
16243.616100.CA	3	300	741	0.150	3.8	1/0	6	0.265	6.7	3.04	77.2	3975	5915	7423	11384	398
16243.616200.CA	3	350	851	0.150	3.8	2/0	6	0.280	7.1	3.21	81.3	4522	6730	8543	12739	435
16243.616500.CA	3	500	1221	0.150	3.8	4/0	6	0.295	7.5	3.56	90.4	6566	9771	11260	16757	536











# Anaconda® Brand Type SHD-GC Power, Shielded Round Portable w/Ground-Check, EPR/CPE 15000 Volts, 90°C, Three Conductor



#### **Product Construction**

#### Conductor:

 2 AWG thru 500 kcmil coated annealed copper, bunched wires, rope-lay-stranded per ASTM R172

#### **Extruded Strand Shield (ESS):**

• Extruded thermosetting semi-conducting stress control layer over conductor

#### Insulation

 Ethylene Propylene Rubber (EPR) insulation colored for contrast with black conducting layer

#### **Insulation Shield:**

 A flexible coated copper/textile braid shield is applied over a conducting overlapped tape

#### **Ground-Check Conductor:**

 Annealed copper, rope-lay-stranded per ASTM B172, insulated with high-strength yellow polypropylene

#### **Grounding Conductors:**

- Coated copper, rope-lay-stranded per ASTM R172
- Two conductors in contact with the flexible copper braid shield

#### Jacket:

 Reinforced, two-layer, extra-heavy-duty, lead-cured Chlorinated Polyethylene (CPE)

#### Jacket Marking:

 GENERAL CABLE® ANACONDA® BRAND (SIZE) 3/C TYPE SHD-GC 15000 VOLTS P-7K-102-046 MSHA

#### **Options:**

- · Colored jackets are available
- TPU (Thermoplastic Polyurethane) jacket
- Anamaxx<sup>®</sup> jacket

#### Applications:

- Designed for use as a trailing cable on AC mining equipment:
  - Where service conditions are severe and maximum safety is mandatory (such as power shovels and draglines in open-pit mines, quarries,gantry cranes and slag reclaiming)
- For high-voltage distribution in underground mines where frequent relocation is necessary

#### Features:

 Simultaneous extrusion and vulcanization of both strand shield and insulation form a virtually perfect electrode, eliminating unequal electrical stresses



#### Features (cont'd):

- Excellent heat, moisture, steam, oil, corona, chemical and radiation resistance
- Flexible for easy handling
- High dielectric strength
- Electrical stability under stress
- Low dielectric loss
- Resists cutting, impact, abrasion, flame and sunlight
- Excellent thermal stability and physical properties over a broad temperature range
- Two-layer jacket is reinforced to provide maximum protection from mechanical damage the cause of most portable cable failures

#### Compliances:

- ICEA S-75-381 Portable and Power Feeder Cables for use in mines and similar applications
- Meets flame test requirements and is accepted for listing by MSHA
- Approved by the Pennsylvania Department of Environmental Protection

#### Packaging:

 Material cut to length and shipped on nonreturnable reels

### 2 AWG THRU 500 KCMIL CONDUCTORS, THREE CONDUCTOR, SHIELDED ROUND PORTABLE W/GROUND-CHECK, TYPE SHD-GC - 15000 VOLTS

		r						<u> </u>								
		COND. SIZE		NOMI INSUL <i>a</i>	TION	GRD. COND.	GRD-CHECK	NOM JAC	KET	NOM CAE	BLE	COP WEI		NI WEI		
CATALOG	NO. OF		COND.	THICK	VESS	SIZE	COND. SIZE	THICK	NESS	0.	D.	LBS/	kg/	LBS/	kg/	
NUMBER	COND.	kcmil)	STRAND	INCHES	mm	(AWG)	(AWG)	INCHES	mm	INCHES	mm	1000 FT	km	1000 FT		AMPACITY
														1		
16245.310200	3	2	259	0.210	5.3	6	8	0.235	6.0	2.41	61.2	870	1295	3572	5529	164
16245.310100	3	1	259	0.210	5.3	5	8	0.235	6.0	2.52	64.0	1307	1946	4060	6042	187
16245.315100	3	1/0	259	0.210	5.3	4	8	0.250	6.4	2.64	67.0	1574	2342	4495	6927	215
16299.625200	3	2/0	329	0.210	5.3	3	8	0.250	6.4	2.73	69.3	1930	2872	5010	7783	246
16245.615300	3	3/0	413	0.210	5.3	2	8	0.265	6.7	2.90	73.7	2359	3511	5995	8922	283
16245.615400	3	4/0	532	0.210	5.3	1	8	0.265	6.7	3.05	77.5	2973	4425	6860	10209	325
16245.616000	3	250	608	0.210	5.3	1/0	6	0.265	6.7	3.10	78.74	3447	5129	7492	11149	359
16245.616200	3	350	851	0.210	5.3	2/0	6	0.280	7.1	3.39	85.98	4522	6731	8866	13194	437
16245.616500	3	500	1221	0.210	5.3	4/0	6	0.280	7.1	3.65	92.71	6706	9979	11735	17463	534

Stock items are available in long lengths for cutting to your specifications. All lengths are subject to a tolerance of +/-5%. Dimensions and weights shown are nominal, subject to standard industry tolerances. Actual shipping weight may vary.

These ampacities are based on a conductor temperature of 90°C and an ambient air temperature of 40°C, per ICEA S-75-381,

NEMA WC58. For ampacities per National Electrical Code® requirements, refer to the latest NEC edition.










# Anaconda® Brand Type SHD-GC Power, Shielded Round Portable w/Ground-Check, EPR/CPE 15000 Volts, 90°C, Three Conductor



#### **Product Construction**

#### Conductor:

 2 AWG thru 500 kcmil coated annealed copper, bunched wires, rope-lay-stranded per ASTM B172

#### **Extruded Strand Shield (ESS):**

 Extruded thermosetting semi-conducting stress control layer over conductor

#### Insulation

 Ethylene Propylene Rubber (EPR) insulation colored for contrast with black conducting layer

#### **Insulation Shield:**

 A flexible coated copper/textile braid shield is applied over a conducting overlapped tape

#### **Ground-Check Conductor:**

 Annealed copper, rope-lay-stranded per ASTM B172, insulated with high-strength yellow polypropylene

#### **Grounding Conductors:**

- Coated copper, rope-lay-stranded per ASTM R172
- Two conductors in contact with the flexible copper braid shield

#### Jacket:

 Reinforced, two-layer, extra-heavy-duty, lead-cured Chlorinated Polyethylene (CPE)

#### **Jacket Marking:**

 GENERAL CABLE® ANACONDA® BRAND (SIZE) 3/C TYPE SHD-GC 15000 VOLTS (-50C) FT1 FT5 CSA LR 27161 P-7K-102-046 MSHA

#### **Options:**

- · Colored jackets are available
- TPU (Thermoplastic Polyurethane) jacket
- Anamaxx® jacket

#### Applications:

- Designed for use as a trailing cable on AC mining equipment:
- Where service conditions are severe and maximum safety is mandatory (such as power shovels and draglines in open-pit mines,
- quarries,gantry cranes and slag reclaiming)
   For high-voltage distribution in underground
- For high-voltage distribution in underground mines where frequent relocation is necessary

#### Features:

 Simultaneous extrusion and vulcanization of both strand shield and insulation form a virtually perfect electrode, eliminating unequal electrical stresses



#### Features (cont'd):

- Excellent heat, moisture, steam, oil, corona, chemical and radiation resistance
- Flexible for easy handling
- High dielectric strength
- Electrical stability under stress
- · Low dielectric loss
- Resists cutting, impact, abrasion, flame and sunlight
- Excellent thermal stability and physical properties over a broad temperature range
- Two-layer jacket is reinforced to provide maximum protection from mechanical damage the cause of most portable cable failures

#### Compliances:

- ICEA S-75-381 Portable and Power Feeder Cables for use in mines and similar applications
- Meets flame test requirements and is accepted for listing by MSHA
- Approved by the Pennsylvania Department of Environmental Protection
- Meets CAN/CSA C22.2 No. 96 Portable Power Cables and is certified by Natural Resources Canada

#### Packaging:

 Material cut to length and shipped on nonreturnable reels

## 2 AWG THRU 500 KCMIL CONDUCTORS, THREE CONDUCTOR, SHIELDED ROUND PORTABLE W/GROUND-CHECK, TYPE SHD-GC - 15000 VOLTS

	COND. SIZE		INSULA	NOMINAL INSULATION		GRD-CHECK	NOM! JAC!	KET	NOMINAL CABLE		COPPER WEIGHT		NET WEIGHT			
CATALOG NUMBER	NO. OF COND.	(AWG/	COND. STRAND	INCHES	NESS mm	COND. SIZE (AWG)	COND. SIZE (AWG)	THICK INCHES	NESS mm	INCHES	D. mm	LBS/ 1000 FT	kg/ km	LBS/ 1000 FT	kg/ km	AMPACITY
16245.310200.CA	3	2	259	0.210	5.3	6	8	0.235	6.0	2.41	61.2	870	1295	3572	5529	164
16245.310100.CA	3	1	259	0.210	5.3	5	8	0.235	6.0	2.52	64.0	1307	1946	4060	6042	187
16245.315100.CA	3	1/0	259	0.210	5.3	4	8	0.250	6.4	2.64	67.0	1574	2342	4495	6927	215
16299.625200.CA	3	2/0	329	0.210	5.3	3	8	0.250	6.4	2.73	69.3	1930	2872	5010	7783	246
16245.615300.CA	3	3/0	413	0.210	5.3	2	8	0.265	6.7	2.90	73.7	2359	3511	5995	8922	283
16245.615400.CA	3	4/0	532	0.210	5.3	1	8	0.265	6.7	3.05	77.5	2973	4425	6860	10209	325
16245.616000.CA	3	250	608	0.210	5.3	1/0	6	0.265	6.7	3.10	78.74	3447	5129	7492	11149	359
16245.616200.CA	3	350	851	0.210	5.3	2/0	6	0.280	7.1	3.39	85.98	4522	6731	8866	13194	437
16245.616500.CA	3	500	1221	0.210	5.3	4/0	6	0.280	7.1	3.65	92.71	6706	9979	11735	17463	534











# Anaconda® Brand Type SHD-GC Power, Shielded Round Portable w/Ground-Check, EPR/CPE 25000 Volts, 90°C, Three Conductor



#### **Product Construction**

#### Conductor:

 1 AWG thru 350 kcmil coated annealed copper, bunched wires, rope-lay-stranded per ASTM B172

#### **Extruded Strand Shield (ESS):**

• Extruded thermosetting semi-conducting stress control layer over conductor

#### Insulation

• Ethylene Propylene Rubber (EPR) insulation colored for contrast with black conducting layers

#### **Insulation Shield:**

 An extruded conducting layer covered by a conducting tape, and a flexible coated copper/ textile braid shield overall provides greater mechanical protection than an equal thickness of insulation

#### **Ground-Check Conductor:**

 Annealed copper, rope-lay-stranded per ASTM B172, insulated with high-strength yellow polygropylene

#### **Grounding Conductors:**

- Coated copper, rope-lay-stranded per ASTM B172
- Two conductors in contact with the flexible copper braid shield

#### Jacket:

 Reinforced, two-layer, extra-heavy-duty, leadcured Chlorinated Polyethylene (CPE)

#### Jacket Marking:

 GENERAL CABLE® ANACONDA® BRAND (SIZE) 3/C TYPE SHD-GC 25000 VOLTS P-7K-102-046 MSHA

#### Options:

- · Colored jackets are available
- TPU (Thermoplastic Polyurethane) jacket
- Anamaxx® jacket

#### **Applications:**

- Designed for use as a trailing cable on AC mining equipment:
  - Where service conditions are severe and maximum safety is mandatory (such as power shovels and draglines in open-pit mines, quarries, gantry cranes and slag reclaiming)
- For high-voltage distribution in underground mines where frequent relocation is necessary

#### Features:

- Simultaneous extrusion and vulcanization of the strand shield, insulation and insulation shield form a virtually perfect electrode, eliminating unequal electrical stresses
- Excellent heat, moisture, steam, oil, corona, chemical and radiation resistance



#### Features (cont'd):

- Flexible for easy handling
- High dielectric strength
- · Electrical stability under stress
- Low dielectric loss
- Resists cutting, impact, abrasion, flame and sunlight
- Excellent thermal stability and physical properties over a broad temperature range
- Two-layer jacket is reinforced to provide maximum protection from mechanical damage—the cause of most portable cable failures

#### Compliances:

- ICEA S-75-381 Portable and Power Feeder Cables for use in mines and similar applications
- Meets flame test requirements and is accepted for listing by MSHA
- Approved by the Pennsylvania Department of Environmental Protection

#### Packaging:

 Material cut to length and shipped on nonreturnable reels

## 1 AWG THRU 350 KCMIL CONDUCTORS, THREE CONDUCTOR, SHIELDED ROUND PORTABLE W/GROUND-CHECK, TYPE SHD-GC - 25000 VOLTS

		COND. SIZE		INSULA	NOMINAL INSULATION		GRD-CHECK	NOM! JAC!	KET	NOMINAL CABLE		COPPER WEIGHT		NET WEIGHT		
CATALOG	NO. OF		COND.	THICKNESS		COND.	COND. SIZE	THICKNESS		0.D.		LBS/	kg/	LBS/	kg/	
NUMBER	COND.	kcmil)	STRAND	INCHES	mm	(AWG)	(AWG)	INCHES	mm	INCHES	mm	1000 FT	km	1000 FT	km	AMPACITY
16247.310100	3	1	259	0.260	6.6	5	8	0.265	6.7	2.95	74.93	1306	1943	5290	7872	191
16247.315100	3	1/0	259	0.260	6.6	4	8	0.265	6.7	3.05	77.47	1556	2315	5800	8631	218
16247.315200	3	2/0	329	0.260	6.6	3	8	0.280	7.1	3.20	81.28	1888	2810	6515	9695	249
16247.615300	3	3/0	413	0.260	6.6	2	8	0.280	7.1	3.33	84.58	2303	3428	7215	10737	286
16247.615400	3	4/0	532	0.260	6.6	1	8	0.295	7.5	3.50	88.90	2889	4300	8250	12277	327
16247.616000	3	250	608	0.260	6.6	1/0	6	0.295	7.5	3.54	89.92	3486	5188	9066	13491	360
16247.956200	3	350	851	0.260	6.6	2/0	6	0.295	7.5	3.79	96.37	4579	6815	10118	15057	439









# Anaconda® Brand Type SHD-GC Power, Shielded Round Portable w/Ground-Check, EPR/CPE 25000 Volts, 90°C, Three Conductor



#### **Product Construction**

#### Conductor:

 1 AWG thru 350 kcmil coated annealed copper, bunched wires, rope-lay-stranded per ASTM B172

#### **Extruded Strand Shield (ESS):**

 Extruded thermosetting semi-conducting stress control layer over conductor

#### Insulation:

 Ethylene Propylene Rubber (EPR) insulation colored for contrast with black conducting layers

#### **Insulation Shield:**

 An extruded conducting layer covered by a conducting tape, and a flexible coated copper/ textile braid shield overall provides greater mechanical protection than an equal thickness of insulation

#### **Ground-Check Conductor:**

 Annealed copper, rope-lay-stranded per ASTM B172, insulated with high-strength yellow polypropylene

#### **Grounding Conductors:**

- Coated copper, rope-lay-stranded per ASTM B172
- Two conductors in contact with the flexible copper braid shield

#### Jacket

 Reinforced, two-layer, extra-heavy-duty, leadcured Chlorinated Polyethylene (CPE)

#### **Jacket Marking:**

 GENERAL CABLE® ANACONDA® BRAND (SIZE) 3/C TYPE SHD-GC 25000 VOLTS (-50C) FT1 FT5 CSA LR 27161 P-7K-102-046 MSHA

#### **Options:**

- Colored jackets are available
- TPU (Thermoplastic Polyurethane) jacket
- Anamaxx® jacket

#### **Applications:**

- Designed for use as a trailing cable on AC mining equipment:
- Where service conditions are severe and maximum safety is mandatory (such as power shovels and draglines in open-pit mines, quarries, gantry cranes and slag reclaiming)
- For high-voltage distribution in underground mines where frequent relocation is necessary

#### Features:

- Simultaneous extrusion and vulcanization of the strand shield, insulation and insulation shield form a virtually perfect electrode, eliminating unequal electrical stresses
- Excellent heat, moisture, steam, oil, corona, chemical and radiation resistance



#### Features (cont'd):

- · Flexible for easy handling
- · High dielectric strength
- · Electrical stability under stress
- Low dielectric loss
- Resists cutting, impact, abrasion, flame and sunlight
- Excellent thermal stability and physical properties over a broad temperature range
- Two-layer jacket is reinforced to provide maximum protection from mechanical damage—the cause of most portable cable failures

#### Compliances:

- ICEA S-75-381 Portable and Power Feeder Cables for use in mines and similar applications
- Meets flame test requirements and is accepted for listing by MSHA
- Approved by the Pennsylvania Department of Environmental Protection
- Meets CAN/CSA C22.2 No. 96 Portable Power Cables and is certified by Natural Resources Canada

#### Packaging:

 Material cut to length and shipped on nonreturnable reels

## 1 AWG THRU 350 KCMIL CONDUCTORS, THREE CONDUCTOR, SHIELDED ROUND PORTABLE W/GROUND-CHECK, TYPE SHD-GC - 25000 VOLTS

		COND. SIZE		INSULA	NOMINAL INSULATION THICKNESS NCHES mm (A		GRD-CHECK	NOM JAC	KET	NOM CAI		COPPER WEIGHT		NET WEIGHT		
CATALOG NUMBER	NO. OF COND.		COND. STRAND	INCHES			COND. SIZE	THICK INCHES	NESS mm	0.	D. mm	LBS/ 1000 FT	kg/ km	LBS/ 1000 FT	kg/ km	AMPACITY
16247.310100.CA	3	1	259	0.260	6.6	5	8	0.265	6.7	2.95	74.93	1306	1943	5290	7872	191
16247.315100.CA	3	1/0	259	0.260	6.6	4	8	0.265	6.7	3.05	77.47	1556	2315	5800	8631	218
16247.315200.CA	3	2/0	329	0.260	6.6	3	8	0.280	7.1	3.20	81.28	1888	2810	6515	9695	249
16247.615300.CA	3	3/0	413	0.260	6.6	2	8	0.280	7.1	3.33	84.58	2303	3428	7215	10737	286
16247.615400.CA	3	4/0	532	0.260	6.6	1	8	0.295	7.5	3.50	88.90	2889	4300	8250	12277	327
16247.616000.CA	3	250	608	0.260	6.6	1/0	6	0.295	7.5	3.54	89.92	3486	5188	9066	13491	360
16247.956200.CA	3	350	851	0.260	6.6	2/0	6	0.295	7.5	3.79	96.37	4579	6815	10118	15057	439











Mining-Grade Cable Mining

# Anaconda® Brand Type VFD-BGC Power, Shielded Round Portable w/Extensible Ground-Check, EPR/CPE

2000 Volts, 90°C, Three Conductor



#### **Product Construction**

#### Conductor:

 2 AWG thru 500 kcmil coated annealed copper, bunched wires, rope-lay-stranded per ASTM B172

#### Insulation:

Ethylene Propylene Rubber (EPR) insulation, colored

#### **Ground-Check Conductor:**

- Coated copper, specially stranded to provide extensibility without sustaining tensile load, thereby providing maximum resistance to flex fatigue
- Insulated with high-strength polypropylene and placed in the center interstice

#### **Grounding Conductors:**

 Three coated copper, rope-lay-stranded per ASTM B172

#### Shield:

 A flexible coated copper braid shield under an aluminum tape provides protection from radiated noise and a low transfer impedance path for the high frequency components of PWM signals

#### Jacket:

• Reinforced, two-layer, extra-heavy-duty, lead-cured Chlorinated Polyethylene (CPE)

### Jacket Marking:

 GENERAL CABLE® ANACONDA® BRAND (SIZE) 3/C TYPE VFD-BGC 2000 VOLTS 07-KA140006 MSHA

#### **Options:**

- · Colored iackets are available
- Anamaxx® jacket

#### Applications:

- Designed for use as a trailing cable on AC mining equipment:
  - From the inverter to the motor on variable frequency drive (PWM) systems
- Where radiated EMI is causing interference with nearby systems
- Where a ground-check conductor is required for fail-safe ground monitoring
- With wireless ground monitoring systems

#### Features:

- Flexible overall shield provides shock hazard protection
- Symmetrical grounding system does not produce induced voltages when operating in a balanced three-phase system and minimizes common mode current in PWM drive systems
- Enhanced ground-check conductor has longer flex life and durability
- Excellent heat, moisture, steam, oil, chemical and radiation resistance



#### Features (cont'd):

- · Flexible for easy handling
- Resists cutting, impact, abrasion, flame and sunlight
- Excellent thermal stability and physical properties over a broad temperature range
- Two-layer jacket is reinforced to provide maximum protection from mechanical damage the cause of most portable cable failures

#### Compliances:

- Meets flame test requirements and is accepted for listing by MSHA
- Approved by the Pennsylvania Department of Environmental Protection

#### Packaging:

 Material cut to length and shipped on non-returnable reels

## 2 AWG THRU 500 KCMIL CONDUCTORS, THREE CONDUCTOR, SHIELDED ROUND PORTABLE W/EXTENSIBLE GROUND-CHECK, TYPE VFD-BGC - 2000 VOLTS

		COND. SIZE		INSULA	NOMINAL INSULATION		GRD-CHECK	JAC	NOMINAL JACKET THICKNESS		NOMINAL CABLE		COPPER WEIGHT		ET Ght	
CATALOG	NO. OF		COND.	THICKNESS		COND. SIZE	COND. SIZE	<u> </u>			0.D.		kg/	LBS/ kg	kg/	
NUMBER	COND.	kcmil)	STRAND	INCHES	mm	(AWG)	(AWG)	INCHES	mm	INCHES	mm	1000 FT	km	1000 FT	km	AMPACITY
13373.030200	3	2	259	0.070	1.8	8	16	0.155	3.9	1.45	35.6	914	612	1620	2410	159
13373.030100	3	1	259	0.080	2.0	7	16	0.170	4.3	1.64	41.6	1135	761	2050	3050	184
13373.035100	3	1/0	259	0.080	2.0	6	16	0.170	4.3	1.74	44.2	1407	943	2420	3600	211
13373.035200	3	2/0	329	0.080	2.0	5	16	0.170	4.3	1.81	46.0	1739	1165	2790	4160	243
13373.035300	3	3/0	413	0.080	2.0	4	16	0.170	4.3	1.93	49.0	2149	1440	3850	5730	279
13373.035400	3	4/0	532	0.080	2.0	3	16	0.190	4.8	2.09	53.2	2746	1840	4170	6210	321
13373.036000	3	250	608	0.095	2.4	3	16	0.190	4.8	2.32	59.0	3102	2078	5660	8425	355
13373.036200	3	350	851	0.095	2.4	1	16	0.220	5.6	2.64	67.0	4384	2937	7480	11132	435
13373.036500	3	500	1221	0.095	2.4	1/0	16	0.220	5.6	2.95	75.0	6072	4068	9250	13770	536









# Anaconda® Brand Type MP-GC (Uniblend® EPR), Mine Power Feeder w/Ground-Check, EPR/CPE 5000 Volts, 90°C, Three Conductor



#### **Product Construction**

#### Conductor:

• 6 AWG thru 500 kcmil annealed bare copper, Compact Class B strand

#### **Extruded Strand Shield (ESS):**

Extruded thermosetting semi-conducting stress control layer over conductor

#### Insulation:

 Ethylene Propylene Rubber (EPR) insulation colored for contrast with black conducting layers

#### Extruded Insulation Shield (EIS):

 Extruded thermosetting semi-conducting layer, free stripping from insulation with color-coded (black, white and red) marker strip placed under the copper tape

#### **Insulation Shield:**

• Overlapped annealed copper tape

#### **Ground-Check Conductor:**

Annealed copper Class B strand, insulated with yellow polypropylene

#### **Grounding Conductors:**

 Two coated annealed copper conductors, Class B strand

#### Jacket:

• Lead-cured Chlorinated Polyethylene (CPE)

#### **Jacket Marking:**

 GENERAL CABLE® ANACONDA® BRAND (SIZE) 3/C TYPE MP-GC 5000 VOLTS P-07-KA110019-MSHA

#### **Options:**

- · Colored jackets are available
- CSA compliance available upon request

#### Applications:

- Provides high-voltage distribution intended for permanent installations
- Designed for use:
- In underground mining and bore holes
- In aerial installations, ducts or direct burial



#### Features:

- Excellent heat, moisture, oil, corona, chemical and radiation resistance
- · High dielectric strength
- · Electrical stability under stress
- Low dielectric loss
- Triple extrusion forms a virtually perfect electrode, eliminating unequal electrical stresses
- Tough and reliable
- Highly resistant to tearing, punctures, abrasions, oil and flame

#### Compliances:

- ICEA S-75-381 Portable and Power Feeder Cables for use in mines and similar applications
- Meets flame test requirements and is accepted for listing by MSHA
- Approved by the Pennsylvania Department of Environmental Protection
- Meets CAN/CSA C22.2 No. 96.1 Mine Power Feeder Cables

#### Packaging:

 Material cut to length and shipped on nonreturnable reels

## 6 AWG THRU 500 KCMIL CONDUCTORS, THREE CONDUCTOR, MINE POWER FEEDER W/GROUND-CHECK, TYPE MP-GC (UNIBLEND® EPR) - 5000 VOLTS\*

	COND. SIZE			NOMINAL INSULATION			RD. D. Size	GRD- CHECK	NOMI JACK	(ET	NOMI CAB	LE	COPPER WEIGHT		NET WEIGHT		
CATALOG NUMBER	NO. OF COND.	(AWG/	COND. STRAND	INCHES		(AV		COND. SIZE	THICKI		0.0		LBS/ 1000 FT	kg/ km	LBS/ 1000 FT	kg/ km	AMPACITY
16361.910600	3	6	7	0.090	2.3	10	7	8	0.110	2.8	1.30	33.0	468	696	1060	1577	93
16361.910400	3	4	7	0.090	2.3	8	7	8	0.110	2.8	1.41	35.8	664	988	1325	1972	122
16361.910200	3	2	7	0.090	2.3	6	7	8	0.110	2.8	1.47	37.3	970	1444	1651	2457	159
16361.910100	3	1	19	0.090	2.3	5	7	8	0.110	2.8	1.54	39.1	1186	1764	1918	2854	184
16361.915100	3	1/0	19	0.090	2.3	4	7	8	0.110	2.8	1.63	41.4	1453	2162	2244	3339	211
16361.915200	3	2/0	19	0.090	2.3	3	7	8	0.110	2.8	1.72	43.7	1623	2415	2644	3935	243
16361.915300	3	3/0	19	0.090	2.3	2	7	8	0.140	3.6	1.89	48.0	2215	3296	3265	4859	279
16361.915400	3	4/0	19	0.090	2.3	1	19	8	0.140	3.6	2.01	51.0	2749	4091	3890	5789	321
16361.916000	3	250	37	0.090	2.3	1/0	19	8	0.140	3.6	2.10	53.3	3263	4857	4474	6658	355
16361.916200	3	350	37	0.090	2.3	2/0	19	8	0.140	3.6	2.31	58.7	4401	6549	5765	8579	435
16361.916500	3	500	37	0.090	2.3	4/0	19	8	0.140	3.6	2.59	65.8	6335	9428	7906	11765	536

Stock items are available in long lengths for cutting to your specifications. All lengths are subject to a tolerance of +/-5%.

Dimensions and weights shown are nominal, subject to standard industry tolerances. Actual shipping weight may vary.

These ampacities are based on a conductor temperature of 90°C and an ambient air temperature of 40°C, per ICEA S-75-381,

NEMA WC58. For ampacities per National Electrical Code® requirements, refer to the latest NEC edition

\*100% insulation level, grounded.










## Anaconda® Brand Type MP-GC (Uniblend® EPR), Mine Power Feeder w/Ground-Check, EPR/CPE 8000 Volts, 90°C, Three Conductor



#### **Product Construction**

#### Conductor:

· 6 AWG thru 500 kcmil annealed bare copper, Compact Class B strand

#### **Extruded Strand Shield (ESS):**

• Extruded thermosetting semi-conducting stress control layer over conductor

#### Insulation:

• Ethylene Propylene Rubber (EPR) insulation colored for contrast with black conducting layers

#### Extruded Insulation Shield (EIS):

· Extruded thermosetting semi-conducting layer, free stripping from insulation with color-coded (black, white and red) marker strip placed under the copper tape

#### **Insulation Shield:**

· Overlapped annealed copper tape

#### **Ground-Check Conductor:**

· Annealed copper Class B strand, insulated with yellow polypropylene

#### **Grounding Conductors:**

Two coated annealed copper conductors, Class B strand

#### Jacket:

• Lead-cured Chlorinated Polyethylene (CPE)

#### Jacket Marking:

• GENERAL CABLE® ANACONDA® BRAND (SIZE) 3/C TYPE MP-GC 8000 VOLTS P-07-KA110019-MSHA

#### Options:

- · Colored jackets are available
- CSA compliance available upon request

- · Provides high-voltage distribution intended for permanent installations
- Designed for use:
- In underground mining and bore holes
- In aerial installations, ducts or direct burial



#### Features:

- · Excellent heat, moisture, oil, corona, chemical and radiation resistance
- · High dielectric strength
- · Electrical stability under stress
- Low dielectric loss
- Triple extrusion forms a virtually perfect electrode, eliminating unequal electrical stresses
- Tough and reliable
- · Highly resistant to tearing, punctures, abrasions, oil and flame

#### Compliances:

- ICEA S-75-381 Portable and Power Feeder Cables for use in mines and similar applications
- Meets flame test requirements and is accepted for listing by MSHA
- · Approved by the Pennsylvania Department of **Environmental Protection**
- Meets CAN/CSA C22.2 No. 96.1 Mine Power Feeder Cables

#### Packaging:

· Material cut to length and shipped on nonreturnable reels

#### 6 AWG THRU 500 KCMIL CONDUCTORS, THREE CONDUCTOR, MINE POWER FEEDER W/GROUND-CHECK, TYPE MP-GC (UNIBLEND® EPR) - 8000 VOLTS\*

		COND. SIZE		NOMI INSUL <i>A</i>	ATION		RD. J. SIZE	GRD- CHECK	NOMI JACK	(ET	NOMI CAB	LE	COPPER WEIGHT		NET WEIGHT		
CATALOG NUMBER	NO. OF COND.	(AWG/		THICKI		(AV		COND. SIZE	THICKI		0.D	mm	LBS/ 1000 FT	kg/ km	LBS/ 1000 FT	kg/ km	AMPACITY
16363.910600	3	6	7	0.115	2.9	10	7	8	0.110	2.8	1.41	35.8	478	712	1175	1749	93
16363.910400	3	4	7	0.115	2.9	8	7	8	0.110	2.8	1.52	38.6	674	1003	1455	2165	122
16363.910200	3	2	7	0.115	2.9	6	7	8	0.110	2.8	1.58	40.1	981	1459	1787	2659	159
16363.910100	3	1	19	0.115	2.9	5	7	8	0.110	2.8	1.66	42.2	1196	1780	2059	3064	184
16363.915100	3	1/0	19	0.115	2.9	4	7	8	0.110	2.8	1.74	44.2	1463	2177	2378	3539	211
16363.915200	3	2/0	19	0.115	2.9	3	7	8	0.140	3.6	1.90	48.3	1801	2681	2912	4334	243
16363.915300	3	3/0	19	0.115	2.9	2	7	8	0.140	3.6	2.00	50.8	2225	3311	3432	5107	279
16354.552364	3	4/0	19	0.115	2.9	1	19	8	0.140	3.6	2.12	53.8	2671	3975	4056	6035	321
16363.916000	3	250	37	0.115	2.9	1/0	19	8	0.140	3.6	2.22	56.4	2909	4330	4647	6915	355
16363.916200	3	350	37	0.115	2.9	2/0	19	8	0.140	3.6	2.43	61.7	4411	6565	5979	8898	435
16363.916500	3	500	37	0.115	2.9	4/0	19	8	0.140	3.6	2.70	68.6	6346	9443	8150	12129	536

Stock items are available in long lengths for cutting to your specifications. All lengths are subject to a tolerance of +/-5%. Dimensions and weights shown are nominal, subject to standard industry tolerances. Actual shipping weights may vary.

These ampacities are based on a conductor temperature of 90°C and an ambient air temperature of 40°C, per ICEA S-75-381, NEMA WC58. For ampacities per National Electrical Code® requirements, refer to the latest NEC edition.

\*100% insulation level, grounded.










# Anaconda® Brand Type MP-GC (Uniblend® EPR), Mine Power Feeder w/Ground-Check, EPR/CPE 15000 Volts, 90°C, Three Conductor



#### **Product Construction**

#### Conductor:

 2 AWG thru 500 kcmil annealed bare copper, Compact Class B strand

#### **Extruded Strand Shield (ESS):**

• Extruded thermosetting semi-conducting stress control layer over conductor

#### Insulation:

 Ethylene Propylene Rubber (EPR) insulation colored for contrast with black conducting layers

#### Extruded Insulation Shield (EIS):

 Extruded thermosetting semi-conducting layer, free stripping from insulation with color-coded (black, white and red) marker strip placed under the copper tape

#### **Insulation Shield:**

• Overlapped annealed copper tape

#### **Ground-Check Conductor:**

Annealed copper Class B strand, insulated with yellow polypropylene

#### **Grounding Conductors:**

 Two coated annealed copper conductors, Class B strand

#### Jacket:

• Lead-cured Chlorinated Polyethylene (CPE)

#### Jacket Marking:

 GENERAL CABLE® ANACONDA® BRAND (SIZE) 3/C TYPE MP-GC 15000 VOLTS P-07-KA110019-MSHA

#### Options:

- · Colored jackets are available
- CSA compliance available upon request

#### Applications

- Provides high-voltage distribution intended for permanent installations
- Designed for use:
- In underground mining and bore holes
- In aerial installations, ducts or direct burial



#### Features:

- Excellent heat, moisture, oil, corona, chemical and radiation resistance
- · High dielectric strength
- · Electrical stability under stress
- Low dielectric loss
- Triple extrusion forms a virtually perfect electrode, eliminating unequal electrical stresses
- Tough and reliable
- Highly resistant to tearing, punctures, abrasions, oil and flame

#### Compliances:

- ICEA S-75-381 Portable and Power Feeder Cables for use in mines and similar applications
- Meets flame test requirements and is accepted for listing by MSHA
- Approved by the Pennsylvania Department of Environmental Protection
- Meets CAN/CSA C22.2 No. 96.1 Mine Power Feeder Cables

#### Packaging:

 Material cut to length and shipped on nonreturnable reels

### 2 AWG THRU 500 KCMIL CONDUCTORS, THREE CONDUCTOR, MINE POWER FEEDER W/GROUND-CHECK, TYPE MP-GC (UNIBLEND® EPR) - 15000 VOLTS\*

		COND. SIZE		NOMII	TION	GRD.	GRD-CHECK	NOMI JACI	KET	NOMI	BLE	COP WEI		NI WEI		
CATALOG NUMBER	NO. OF COND.	(AWG/ kcmil)	COND. STRAND	THICKN	mm	SIZE (AWG)	COND. SIZE	THICK INCHES	mm	INCHES	mm	LBS/ 1000 FT	kg/ km	LBS/ 1000 FT	kg/ km	AMPACITY
16365.910200	3	2	7	0.175	4.4	6	8	0.140	3.6	1.90	48.3	938	1395	2248	3345	164
16365.910100	3	1	19	0.175	4.4	5	8	0.140	3.6	1.99	50.6	1122	1669	2552	3798	187
16365.915100	3	1/0	19	0.175	4.4	4	8	0.140	3.6	2.07	52.6	1490	2218	2901	4317	215
16365.915200	3	2/0	19	0.175	4.4	3	8	0.140	3.6	2.16	54.9	1808	2691	3341	4972	246
16365.915300	3	3/0	19	0.175	4.4	2	8	0.140	3.6	2.27	57.7	2252	3352	3878	5771	283
16354.396889	3	4/0	19	0.175	4.4	1	8	0.140	3.6	2.39	60.7	2688	4000	4541	6758	325
16365.916000	3	250	37	0.175	4.4	1/0	8	0.140	3.6	2.48	63.0	3269	4865	5145	7657	359
16362.279989	3	350	37	0.175	4.4	2/0	8	0.140	3.6	2.70	68.6	4309	6412	6517	9698	438
16365.916500	3	500	37	0.175	4.4	4/0	8	0.170	4.3	3.08	78.2	6208	9239	9058	13480	536

Stock items are available in long lengths for cutting to your specifications. All lengths are subject to a tolerance of +/-5%. Dimensions and weights shown are nominal, subject to standard industry tolerances. Actual shipping weight may vary.

These ampacities are based on a conductor temperature of 90°C and an ambient air temperature of 40°C, per ICEA S-75-381,

NEMA WC58. For ampacities per National Electrical Code® requirements, refer to the latest NEC edition.

\*100% insulation level, grounded.









# Anaconda® Brand Type MP-GC (Uniblend® EPR), Mine Power Feeder w/Ground-Check, EPR/CPE 25000 Volts, 90°C, Three Conductor



#### **Product Construction**

#### Conductor:

 1 AWG thru 500 kcmil annealed bare copper, Compact Class B strand

#### **Extruded Strand Shield (ESS):**

Extruded thermosetting semi-conducting stress control layer over conductor

#### Insulation:

 Ethylene Propylene Rubber (EPR) insulation colored for contrast with black conducting layers

#### **Extruded Insulation Shield (EIS):**

 Extruded thermosetting semi-conducting layer, free stripping from insulation with color-coded (black, white and red) marker strip placed under the copper tape

#### **Insulation Shield:**

· Overlapped annealed copper tape

#### **Ground-Check Conductor:**

Annealed copper Class B strand, insulated with yellow polypropylene

#### **Grounding Conductors:**

• Two coated annealed copper conductors, Class B strand

#### Jacket:

• Lead-cured Chlorinated Polyethylene (CPE)

#### Jacket Marking:

 GENERAL CABLE® ANACONDA® BRAND (SIZE) 3/C TYPE MP-GC 25000 VOLTS P-07-KA110019-MSHA

#### **Options:**

- Colored jackets are available
- CSA compliance available upon request

#### Applications:

- Provides high-voltage distribution intended for permanent installations
- Designed for use:
- In underground mining and bore holes
- In aerial installations, ducts or direct burial



#### Features:

- Excellent heat, moisture, oil, corona, chemical and radiation resistance
- High dielectric strength
- Electrical stability under stress
- Low dielectric loss
- Triple extrusion forms a virtually perfect
   cleatrode eliminating unequal electrical etc.
- electrode, eliminating unequal electrical stresses
- Tough and reliable
- Highly resistant to tearing, punctures, abrasions, oil and flame

#### Compliances:

- ICEA S-75-381 Portable and Power Feeder Cables for use in mines and similar applications
- Meets flame test requirements and is accepted for listing by MSHA
- Approved by the Pennsylvania Department of Environmental Protection
- Meets CAN/CSA C22.2 No. 96.1 Mine Power Feeder Cables

#### Packaging:

 Material cut to length and shipped on nonreturnable reels

### 1 AWG THRU 500 KCMIL CONDUCTORS, THREE CONDUCTOR, MINE POWER FEEDER W/GROUND-CHECK, TYPE MP-GC (UNIBLEND® EPR) - 25000 VOLTS\*

		COND. SIZE		NOMI INSULA		GRD. COND.	GRD-CHECK	NOM JAC		NOM!		COP WEI		NI WEI		
CATALOG	NO. OF		COND.	THICK	VESS	SIZE	COND. SIZE	THICK	NESS	0.1	D.	LBS/	kg/	LBS/	kg/	
NUMBER	COND.	kcmil)	STRAND	INCHES	mm	(AWG)	(AWG)	INCHES	mm	INCHES	mm	1000 FT	km	1000 FT	km	AMPACITY
16367.910100	3	1	19	0.260	6.4	5	8	0.140	3.6	2.37	60.2	1261	1877	3435	5112	187
16367.915100	3	1/0	19	0.260	6.4	4	8	0.140	3.6	2.45	62.2	1528	2275	3815	5677	218
16367.915200	3	2/0	19	0.260	6.4	3	8	0.140	3.6	2.54	64.5	1866	2778	4290	6384	249
16367.915300	3	3/0	19	0.260	6.4	2	8	0.140	3.6	2.65	67.3	2290	3409	4875	7255	286
16367.915400	3	4/0	19	0.260	6.4	1	8	0.140	3.6	2.81	71.4	2825	4204	5665	8430	327
16367.916000	3	250	37	0.260	6.4	1/0	8	0.170	4.3	2.97	75.4	3339	4969	6495	9666	360
16367.916200	3	350	37	0.260	6.4	2/0	8	0.170	4.3	3.18	80.8	4326	6439	7970	11860	438
16367.916500	3	500	37	0.260	6.4	4/0	8	0.170	4.3	3.45	87.6	6411	9541	10300	15328	536

Stock items are available in long lengths for cutting to your specifications. All lengths are subject to a tolerance of +/-5%. Dimensions and weights shown are nominal, subject to standard industry tolerances. Actual shipping weight may vary. These ampacities are based on a conductor temperature of 90°C and an ambient air temperature of 40°C, per ICEA S-75-381, NEMA WC58. For ampacities per National Electrical Code® requirements, refer to the latest NEC edition.

\*100% insulation level, grounded.









# Anaconda® Brand Type MP-GC, Mine Power Feeder w/Ground-Check, XLPE/PVC 8000 Volts, 90°C, Three Conductor



#### **Product Construction**

#### Conductor:

 2 AWG thru 500 kcmil annealed compact bare copper, in accordance with ASTM B8

#### **Extruded Strand Shield (ESS):**

 Extruded thermosetting semi-conducting stress control layer over the conductor

#### Insulation:

· Cross-Linked Polyethylene (XLPE) insulation

#### **Extruded Insulation Shield (EIS):**

 Extruded thermosetting semi-conducting layer, free stripping from insulation with a color-coded (black, white and red) marker strip placed under the copper tape

#### **Insulation Shield:**

• Overlapped annealed copper tape

#### **Ground-Check Conductor:**

 Annealed copper Class B strand, insulated with yellow compound

#### **Grounding Conductors:**

 Two bare annealed copper conductors, Class B strand

#### Jacket:

• Heavy-duty Polyvinyl Chloride (PVC)

#### **Jacket Marking:**

 GENERAL CABLE® ANACONDA® BRAND (SIZE) 3/C TYPE MP-GC 8000 VOLTS P-125-25 MSHA

#### **Options:**

- · Colored jackets are available
- CSA compliance available upon request

#### Applications

- Provides high-voltage distribution intended for permanent installations
- Designed for use:
- -In underground mining and bore holes
- -In aerial installations, ducts or direct burial



#### Features:

- Excellent moisture, oil, chemical and corona resistance
- High dielectric strength
- · Electrical stability under stress
- Low dielectric loss
- Tough and reliable
- Highly resistant to tearing, punctures, abrasions and oils

#### Compliances:

- ICEA S-75-381 Portable and Power Feeder Cables for use in mines and similar applications
- Meets flame test requirements and is accepted for listing by MSHA
- Meets CAN/CSA C22.2 No. 96.1 Mine Power Feeder Cables

#### Packaging:

 Material cut to length and shipped on non-returnable reels

### 2 AWG THRU 500 KCMIL CONDUCTORS, THREE CONDUCTOR, MINE POWER FEEDER W/GROUND-CHECK, TYPE MP-GC - 8000 VOLTS

		COND.		NOMI INSULA		GRD.	GRD-	NOM JAC		NOMINAL		COPPER WEIGHT		NET WEIGHT		
CATALOG NUMBER	NO. OF		COND. STRAND	THICK	MESS	COND. SIZE (AWG)	CHECK COND. SIZE (AWG)	THICK	MESS	INCHES		LBS/ 1000 FT	kg/ km	LBS/ 1000 FT	kg/ km	AMPACITY
		, ,				, ,	,									
37017.99.01	3	2	7	0.115	2.92	6	8	0.110	2.8	1.58	40.13	827	1231	1774	2640	159
37019.99.01	3	2/0	19	0.115	2.92	3	8	0.140	3.6	1.88	47.75	1791	2665	2737	4073	243
37021.99.01	3	4/0	19	0.115	2.92	1	8	0.140	3.6	2.12	53.80	2613	3888	3815	5677	321
37022.99.01	3	250	37	0.115	2.92	1/0	8	0.140	3.6	2.25	57.15	3288	4893	4575	6808	355
37024.99.01	3	350	37	0.115	2.92	2/0	8	0.140	3.6	2.46	62.48	4426	6586	5872	8738	435
37026.99.01	3	500	37	0.115	2.92	4/0	8	0.140	3.6	2.75	69.85	6295	9368	7962	11348	536

Stock items are available in long lengths for cutting to your specifications. All lengths are subject to a tolerance of +/-5%. Dimensions and weights shown are nominal, subject to standard industry tolerances. Actual shipping weight may vary. These ampacities are based on a conductor temperature of 90°C and an ambient air temperature of 40°C, per ICEA S-75-381, NEMA WC58. For ampacities per National Electrical Code® requirements, refer to the latest NEC edition.









# Anaconda® Brand Type MP-GC, Mine Power Feeder w/Ground-Check, XLPE/PVC 15000 Volts, 90°C, Three Conductor



#### **Product Construction**

#### Conductor:

• 2 AWG thru 500 kcmil annealed compact bare copper, in accordance with ASTM B8

#### **Extruded Strand Shield (ESS):**

• Extruded thermosetting semi-conducting stress control layer over the conductor

#### Insulation:

• Cross-Linked Polyethylene (XLPE) insulation

#### Extruded Insulation Shield (EIS):

• Extruded thermosetting semi-conducting layer, free stripping from insulation with a color-coded (black, white and red) marker strip placed under the copper tape

#### **Insulation Shield:**

· Overlapped annealed copper tape

#### **Ground-Check Conductor:**

· Annealed copper Class B strand, insulated with yellow compound

#### **Grounding Conductors:**

Two bare annealed copper conductors, Class B strand

#### Jacket:

• Heavy-duty Polyvinyl Chloride (PVC)

#### Jacket Marking:

• GENERAL CABLE® ANACONDA® BRAND (SIZE) 3/C TYPE MP-GC 15000 VOLTS P-125-25 MSHA

#### Options:

- Colored jackets are available
- CSA compliance available upon request

- · Provides high-voltage distribution intended for permanent installations
- Designed for use:
- -In underground mining and bore holes
- -In aerial installations, ducts or direct burial



#### Features:

- · Excellent moisture, oil, chemical and corona resistance
- · High dielectric strength
- · Electrical stability under stress
- Low dielectric loss
- Tough and reliable
- Highly resistant to tearing, punctures, abrasions and oils

#### Compliances:

- ICEA S-75-381 Portable and Power Feeder Cables for use in mines and similar applications
- Meets flame test requirements and is accepted for listing by MSHA
- Meets CAN/CSA C22.2 No. 96.1 Mine Power Feeder Cables

#### Packaging:

· Material cut to length and shipped on non-returnable reels

#### 2 AWG THRU 500 KCMIL CONDUCTORS, THREE CONDUCTOR, MINE POWER FEEDER W/GROUND-CHECK, TYPE MP-GC - 15000 VOLTS

		COND.		NOMI INSUL <i>A</i>		GRD. COND.	GRD- CHECK	NOM!		NOM	INAL	COP WEI		NI WEI		
CATALOG NUMBER	NO. OF	SIZE	COND. STRAND	THICKI		SIZE (AWG)	COND. SIZE	THICK	NESS	INCHES	E O.D. mm	LBS/ 1000 FT	kg/ km	LBS/ 1000 FT	kg/ km	AMPACITY
HOMBEN	OUND.	(Allu)	UTITALLE	IIIOIILO		(Allu)	(Alla)	IIIOIILO		IIIOIIEO		100011	KIII			AWII AOTTT
37032.99.01	3	2	7	0.175	4.46	6	8	0.140	3.6	1.95	49.50	938	1396	1972	2935	164
37035.99.01	3	2/0	19	0.175	4.46	3	8	0.140	3.6	2.13	54.10	1808	2691	3105	4621	246
37037.99.01	3	4/0	19	0.175	4.46	1	8	0.140	3.6	2.36	59.90	2688	4000	4150	6176	325
37038.99.01	3	250	37	0.175	4.46	1/0	8	0.140	3.6	2.50	63.58	3317	4936	4997	7436	359
37040.99.01	3	350	37	0.175	4.46	2/0	8	0.140	3.6	2.75	69.85	4311	6415	6270	9330	438
37042.99.01	3	500	37	0.175	4.46	4/0	8	0.170	4.3	3.10	78.74	6330	9420	8682	12920	536

Stock items are available in long lengths for cutting to your specifications. All lengths are subject to a tolerance of +/-5%. Dimensions and weights shown are nominal, subject to standard industry tolerances. Actual shipping weight may vary.

These ampacities are based on a conductor temperature of 90°C and an ambient air temperature of 40°C, per ICEA S-75-381, NEMA WC58. For ampacities per National Electrical Code® requirements, refer to the latest NEC edition.









### Carol® Brand Industrial-Grade Cables

2



Carol® Brand industrial-grade portable cables provide cost-effective yet dependable performance over the life of the cable for all power and control cable applications where the cables will not encounter a high degree of flexing and physical abuse.

For these low-flex, stationary and/or non-critical uses, Carol® Brand mining cables offer a viable, rugged, reliable option, along with significant cost savings. A heavy-duty-grade, single-layer, CV-cured thermoset jacket ensures performance exceeding requirements for standard applications including pumps, belt drives, battery packs and other general-purpose uses.

Our industrial-grade cables carry a full range of listings and certifications with Underwriters Laboratories, Inc. and the Canadian Standard Association. In addition, many products meet or exceed the requirements of MSHA and other relevant industry standards.

The advantage of General Cable's experience and expertise in mining cable technology continues to provide practical benefits over the entire life cycle of a particular cable in a specific application. Better design and construction, more advanced materials and process technology, and more reliable performance over a longer time result in lower cost per ton. Carol® Brand cables are engineered to complement the Anaconda® Brand product line.

Whatever the specific requirement, General Cable can provide the best performance, best fit, best cost solution for any application.

Index	Page
Super Vu-Tron®	
Single Conductor	32
Super Vu-Tron®	
Multi-Conductor	
Type W Round	33
Super Vu-Tron® Type G	
and Type G-GC Round	34
Carolprene® 105°C	
Welding Cable	35
Carolprene® Welding Cable	36
Super Vu-Tron®	
Welding Cable	37
Super Vu-Tron® Single	
Conductor Type W Extra Fle	x 38





## Super Vu-Tron® Single Conductor

90°C (UL), Type W, 2000 Volt and Type RHH/RHW 600 Volt Portable Power Cable



#### **Product Construction:**

#### Conductor:

• 8 AWG through 500 kcmil fully annealed stranded bare copper

#### Insulation:

• Premium-grade 90°C EPDM

#### Jacket:

- Super Vu-Tron® 90°C, black
- Temperature range: -40°C to +90°C
- Voltage rating: 600 volts Type RHH/RHW 2000 volts Type W
- An open polyester braid reinforcement is applied between the insulation and jacket for mechanical

#### Jacket Marking:

- 8-1 AWG: CAROL SUPER VU-TRON® TYPE W PORTABLE POWER CABLE (UL) DRY 90°C WET 75°C 2000 V SUNLIGHT RESISTANT P-7K-123049-MSHA (SIZE) TYPE RHH OR RHW (UL) 600 V MADE IN USA (TRU-MARK SEQUENTIAL FOOTAGE)
- 1/0-500 kcmil: CAROL SUPER VU-TRON® TYPE W PORTABLE POWER CABLE (UL) DRY 90°C WET 75°C 2000 V SUNLIGHT RESISTANT P-7K-123049-MSHA (SIZE) TYPE RHH OR RHW (UL) 600 V FOR CT USE --- CSA TYPE W (-40°C) 2 KV FT5 MADE IN USA (TRU-MARK SEQUENTIAL FOOTAGE)

#### **Applications:**

- Portable power systems
- Entertainment industry activities such as theatre, television, night clubs, motion pictures, mobile communication vans, spotlights and sound
- Other similar applications that would require permanent or temporary power
- · Permanent wiring of 600 volt power supplies, hoists, cranes and other applications where flexible power leads must be installed in conduit or raceways

#### Features:

- Water-resistant\*
- Sunlight-resistant
- Designed to withstand severe environmental conditions
- · Withstands exposure to oil, acids, alkalies, heat, flame, moisture and chemicals
- Meets or exceeds flame test requirements of MSHA and UL
- TRU-Mark® sequential footage marking

#### **Industry Approvals:**

- ICEA S-75-381 NEMA WC58
- UL Type W
- UL Type RHH or RHW
- MSHA Approved
- RoHS Compliant

#### Packaging:

- · Lengths cut to order
- \*Suitable for immersion in water if properly sealed and terminated.



#### TYPE W 2000 VOLT (UL) AND TYPE RHH/RHW 600 VOLT (UL)

CATALOG	NO. OF	AWG OR COND. kcmil Strand			INAL . O.D.		AL INS. (NESS	NOMIN	AL O.D.		RENT IPS	APPROX. NET WT. LBS/
NUMBER	COND.			INCHES	mm	INCHES	mm	INCHES	mm	(1)	(2)	M <sup>I(S)</sup>
83008*	1	8	133	0.167	4.24	0.070	1.78	0.485	12.32	55	80	150
83006	1	6	259	0.210	5.33	0.070	1.78	0.565	14.35	75	105	214
83004	1	4	259	0.245	6.22	0.070	1.78	0.605	15.37	95	140	277
83002	1	2	259	0.334	8.48	0.070	1.78	0.680	17.27	130	190	387
83001	1	1	259	0.375	9.53	0.090	2.29	0.765	19.43	150	220	485
83010	1	1/0†	259	0.385	9.78	0.090	2.29	0.810	20.57	170	260	563
83020	1	2/0†	259	0.475	12.07	0.090	2.29	0.885	22.48	195	300	679
83030	1	3/0†	259	0.480	12.19	0.090	2.29	0.930	23.62	225	350	809
83040	1	4/0†	259	0.570	14.48	0.090	2.29	0.980	24.89	260	405	973
83250	1	250 <sup>†</sup>	627	0.615	15.62	0.105	2.67	1.045	26.54	290	455	1155
83350	1	350 <sup>†</sup>	855	0.725	18.42	0.105	2.67	1.145	29.08	350	570	1492
83500	1	500 <sup>†</sup>	1235	0.880	22.35	0.105	2.67	1.310	33.27	430	700	2048

Non-stock item; minimum quantity purchase required.









<sup>(1)</sup> Ampacities based on 90°C conductor and 30°C ambient temperature based on Table 310-16 in the National Electrical Code® for RHH/RHW with not more than three current-carrying conductors in raceway, cable or earth

<sup>(2)</sup> Ampacities based on 90°C conductor and 30°C ambient temperature based on Table 310-17 and Table 400.5(A)(2) in the National Electrical Code® for single-conductor cables

<sup>(</sup>S) Actual shipping weight may vary.

<sup>†</sup> Designated for CT use.

# Super Vu-Tron® Multi-Conductor Type W Round

90°C (UL), Type W, 2000 Volt Portable Power Cable





CATALOG	NO. OF	AWG OR	COND.		IINAL ). O.D.	NOMIN THICK	AL INS. (NESS	NOMIN	AL O.D.	CURRENT	APPROX.
NUMBER	COND.	kcmil	STRAND	INCHES	mm	INCHES	mm	INCHES	mm		LBS/M'(S)
			2 CON	DUCTO	DR – T	YPE W	- 2000	VOLT			
81312	2	8	133	0.160	4.06	0.060	1.52	0.770	19.56	74	325
81622	2	6	259	0.198	5.03	0.060	1.52	0.910	23.11	99	470
81642	2	4	259	0.245	6.22	0.060	1.52	1.020	25.91	130	620
81662	2	2	259	0.297	7.54	0.080	2.03	1.210	30.73	174	935
81372*	2	1	259	0.353	8.97	0.080	2.03	1.370	34.80	202	1305
81382*	2	1/0	259	0.385	9.78	0.080	2.03	1.435	36.45	234	1555
81392*	2	2/0	259	0.442	11.23	0.080	2.03	1.555	39.50	271	1860
81402*	2	3/0	259	0.480	12.19	0.080	2.03	1.670	42.42	313	2230
81412*	2	4/0	259	0.555	14.10	0.080	2.03	1.815	46.10	361	2655
						YPE W					
81313	3	8	133	0.160	4.06	0.060	1.52	0.925	23.50	74	470
81623	3	6	259	0.198	5.03	0.060	1.52	0.995	25.27	99	625
81643	3	4	259	0.245	6.22	0.060	1.52	1.095	27.81	130	810
81663	3	2	259	0.297	7.54	0.080	2.03	1.285	32.64	174	1190
81373*	3	1 (0	259	0.353	8.97	0.080	2.03	1.445	36.70	202	1655
81383 81393	3	1/0 2/0	259 259	0.385	9.78	0.080	2.03	1.555 1.670	39.50 42.42	234 271	1965 2350
81403*	3	3/0	259	0.442	12.19	0.080	2.03	1.815	46.10	313	2890
81413*	3	4/0	259	0.460	14.10	0.080	2.03	1.930	49.02	361	3285
81423*	3	250	627	0.615	15.62	0.095	2.03	2.390	60.71	402	5070
81443*	3	350	855	0.725	18.42	0.095	2.41	2.680	68.07	495	6570
81473*	3	500	1235	0.880	22.35	0.095	2.41	3.030	76.96	613	8700
01110						YPE W				0.0	0.00
81314	4	8	133	0.160	4.06	0.060	1.52	0.980	24.89	65	615
81624	4	6	259	0.198	5.03	0.060	1.52	1.070	27.18	87	800
81644	4	4	259	0.245	6.22	0.060	1.52	1.210	30.73	114	1040
81664	4	2	259	0.297	7.54	0.080	2.03	1.435	36.45	152	1580
81374	4	1	259	0.353	8.97	0.080	2.03	1.595	40.51	177	2045
81384	4	1/0	259	0.385	9.78	0.080	2.03	1.705	43.31	205	2430
81394	4	2/0	259	0.442	11.23	0.080	2.03	1.845	46.86	237	2950
81404	4	3/0	259	0.480	12.19	0.080	2.03	1.965	49.91	274	3430
81414	4	4/0	259	0.555	14.10	0.080	2.03	2.145	54.48	316	3885
			5 CON	DUCT	OR - T	YPE W	- 2000	<b>VOLT</b>			
81315	5	8	133	0.160	4.06	0.060	1.52	1.030	26.16	52	650
81625	5	6	259	0.198	5.03	0.060	1.52	1.170	29.72	69	915
81645	5	4	259	0.245	6.22	0.060	1.52	1.360	34.54	91	1320
81665	5	2	259	0.297	7.54	0.080	2.03	1.595	40.51	121	1925
81375*	5	1	259	0.353	8.97	0.080	2.03	1.820	46.23	141	2675
81385	5	1/0	259	0.385	9.78	0.080	2.03	1.900	48.26	164	2885
81395*	5	2/0	259	0.442	11.23	0.080	2.03	2.060	52.32	189	3630
81405*	5	3/0	259	0.480	12.19	0.080	2.03	2.260	57.40	219	4900
81415*	5	4/0	259	0.555	14.10	0.080	2.03	2.460	62.48	252	5980

- (1) Ampacities based on 90°C conductor and 30°C ambient temperature per Table 400.5(A)(2) of the National Electrical Code®.
- \* Non-stock item; minimum quantity purchase required.
- \*\* Green conductor for grounding only.
- (S) Actual shipping weight may vary











#### **Product Construction:**

#### Conductor:

 8 AWG through 500 kcmil fully annealed stranded bare copper

#### Insulation:

- Premium-grade, color-coded 90°C EPDM
- Color code: See chart below

#### Jacket:

- Super Vu-Tron® 90°C, black
- Temperature range: -40°C to +90°C

#### Jacket Marking:

- SIZES SMALLER THAN 2-1/4" CAROL SUPER VU-TRON® (SIZE) TYPE W PORTABLE POWER CABLE (UL) 2000 V DRY 90°C WET 75°C SUN RES P-7K-123049-MSHA---CSA TYPE W (-40°C) 2 KV FT5 MADE IN USA (TRU-MARK SEQUENTIAL FOOTAGE)
- SIZES 2-1/4" AND LARGÉR (SIZE) TYPE W CAROL SUPER VU-TRON® 90°C DRY AND WATER RESISTANT 75°C 2000 V SUN RES (UL) P-7K-123049 MSHA LR27161 MADE IN USA (TRU-MARK SEQUENTIAL FOOTAGE)

#### **Applications:**

- Industrial and light- to medium-duty mining applications
- Heavy-duty service as power supply cable
- AC systems (grounded and ungrounded)
- Mobile and portable electrical equipment
- Motor and battery leads
- 2-conductor cables—use on DC or AC singlephase systems where grounding is not required
- 3-conductor cables—use on AC systems where no grounding is required or on DC systems with one conductor for grounding
- 4-conductor cables—use on two- or threephase AC systems with one conductor used for grounding.
- 5-conductor cables—use in applications where separating the system neutral from the frame ground is required

#### Features:

- Withstands severe environmental conditions
- Suitable for immersion in water\*
- Indent-printed for easy identification
- Withstands exposure to oil, acids, alkalies, heat, moisture and most chemicals
- Rope lay stranding for maximum flex life
- Excellent impact resistance
- Cable core bound for superior flexibility and toughness
- Sunlight-resistant
- TRU-Mark® sequential footage marking

#### **Industry Approvals:**

- CSA
- MSHA Approved
- UL Type W
- RoHS Compliant

#### Packaging:

Lengths cut to order

\*Suitable for immersion in water if properly sealed and terminated.

#### **COLOR CODE CHART**

NO. OF CONDUCTORS	COLOR**
2	Black, White
3	Black, White, Green
4	Black, White, Red, Green
5	Black, White, Red, Green, Orange



# Super Vu-Tron® Type G and Type G-GC Round

90°C (UL), 2000 Volt Portable Power Cable



#### **Product Construction:**

#### Conductor:

 8 AWG through 500 kcmil fully annealed stranded bare copper

#### Insulation:

- Premium-grade, color-coded 90°C EPDM
- · Color code: See chart below
- Insulated grounds and ground checks

#### .lacket:

- Super Vu-Tron® 90°C, black
- Temperature range: -40°C to +90°C

#### Jacket Marking:

- TYPE G-GC (4/0 AND SMALLER) –
  CAROL SUPER VU-TRON® SIZE (mm²) TYPE
  G-GC PORTABLE POWER CABLE (UL) 2000 V
  DRY 90°C WET 75°C SUN RES P-7K-123049MSHA --- CSA TYPE G-GC (-40°C) 2 KV FT5
  MADE IN USA (TRU-MARK SEQUENTIAL
  FOOTAGE)
- TYPE G-GC (LARGER THAN 4/0) (SIZE) TYPE G-GC CAROL SUPER VU-TRON®
  90°C DRY AND WATER RESISTANT 75°C 2000
  V SUN RES (UL) P-7K-123049 MSHA LR27161
  MADE IN USA (TRU-MARK SEQUENTIAL
  FOOTAGE)
- TYPE G -CAROL SUPER VU-TRON® SIZE (mm²) TYPE G PORTABLE POWER CABLE (UL) 600/2000 V DRY 90°C WET 75°C SUN RES P-7K-123049 MHSA --- CSA TYPE G (-40°C) 2 KV FT5 MADE IN USA (TRU-MARK SEQUENTIAL FOOTAGE)

#### **Applications:**

- Industrial and light- to medium-duty mining applications
- Heavy-duty service as power supply cable
- Mobile and portable electrical equipment
- 3- and 4-conductor—use on three-phase AC systems where grounding is required

#### Features:

- Excellent impact and abrasion resistance
- Withstands exposure to oil, acids, alkalies, heat, moisture and most chemicals
- Suitable for immersion in water\*
- Indent-printed for easy identification
- Rope lay stranding for maximum flex life
- Cable core bound for superior flexibility and toughness
- Non-wicking rubber fillers (G-GC)
- · Canadian color code available upon request
- Sunlight-resistant
- TRU-Mark® sequential footage marking

#### **Industry Approvals:**


- UL Type G, G-GC
- CSA
- MSHA Approved
- RoHS Compliant

#### Packaging:

- Lengths cut to order
- \* Suitable for immersion in water if properly sealed and

#### **COLOR CODE CHART**

NO. OF CONDUCTORS	COLOR
3	Black, White, Red
4	Black, White, Red, Orange



#### 3 CONDUCTOR - TYPE G-GC - 2000 VOLT

CATALOG	NO. AWG OF OR COND COND. kcmil STRAM		COND	NOM COND		YELLOW GROUND CHECK	GREEN GROUND COND.	NOMINA THICKI		NOMI O.I		CURR.	APPROX. NET WT.
NUMBER				INCHES	mm	AWG SIZE		INCHES	mm	INCHES	mm		LBS/M'(S)
82313	3	8	133	0.160	4.06	10	2#10	0.060	1.52	0.965	24.51	65	600
82623	3	6	259	0.198	5.03	10	2#10	0.060	1.52	1.020	25.91	87	770
82643	3	4	259	0.245	6.22	10	2#8	0.060	1.52	1.125	28.58	114	1005
82663	3	2	259	0.297	7.54	10	2#7	0.080	2.03	1.315	33.40	152	1480
82373	3	1	259	0.353	8.97	8	2#6	0.080	2.03	1.445	36.70	177	1815
82383	3	1/0	259	0.385	9.78	8	2#5	0.080	2.03	1.570	39.88	205	2205
82393	3	2/0	259	0.442	11.23	8	2#4	0.080	2.03	1.660	42.16	237	2545
82403	3	3/0	259	0.480	12.19	8	2#3	0.080	2.03	1.810	45.97	274	3230
82413	3	4/0	259	0.555	14.10	8	2#2	0.080	2.03	1.920	48.77	316	3675
82423(2)*	3	250	627	0.615	15.62	8	2#2	0.095	2.41	2.390	60.71	352	6060
82443(2)*	3	350	855	0.725	18.42	8	2#1/0	0.095	2.41	2.680	68.07	433	7400
82473(2)*	3	500	1235	0.880	22.35	8	2#2/0	0.095	2.41	3.030	76.96	536	10100

#### 4 CONDUCTOR - TYPE G - 600/2000 VOLT

	NO.	AWG			INAL D. O.D.	GREEN COND.	NOMINA THICK		NOMIN	AL O.D.		APPROX.
CATALOG NUMBER	OF COND.	OR kcmil	COND. STRAND	INCHES	mm	AWG Size	INCHES	mm	INCHES	mm	CURRENT AMPS <sup>(1)</sup>	NET WT. LBS/M'(S)
82314	4	8	133	0.160	4.06	4#12	0.060	1.52	1.045	26.54	52	690
82624	4	6	259	0.198	5.03	4#12	0.060	1.52	1.125	28.58	70	880
82644	4	4	259	0.245	6.22	4#10	0.060	1.52	1.225	31.12	91	1160
82664	4	2	259	0.297	7.54	4#9	0.080	2.03	1.435	36.45	122	1720
82374*	4	1	259	0.353	8.97	4#8	0.080	2.03	1.595	40.51	142	2200
82384	4	1/0	259	0.385	9.78	4#7	0.080	2.03	1.730	43.94	164	2705
82394	4	2/0	259	0.442	11.23	4#6	0.080	2.03	1.855	47.12	190	3190
82404	4	3/0	259	0.480	12.19	4#5	0.080	2.03	2.040	51.82	219	4005
82414	4	4/0	259	0.555	14.10	4#4	0.080	2.03	2.145	54.48	253	4560

- (1) Ampacities based on 90°C conductor and 30°C ambient temperature per Table 400.5(A)(2) of the National Electrical Code®.
- (2) UL Listed and c(UL) Certified.
- \* Non-stock item; minimum quantity purchase required.
- (S) Actual shipping weight may vary.











# Carolprene® 105°C Welding Cable

105°C, 600 Volt, MSHA Approved





#### CAROLPRENE® 105°C WELDING CABLE - 600 VOLT - 30 AWG STRANDING

CATALOG	AWG	NOMINAL	NOMIN	AL O.D.	APPROX. NET WT.	STD.
NUMBER	SIZE	STRAND	INCHES	mm	LBS/M <sup>1(S)</sup>	CTN.
01758*	6	259/30	0.430	10.92	152	1000'
01757*	4	416/30	0.475	12.07	215	1000'
01756*	2	655/30	0.540	13.72	296	1000'
01755*	1	827/30	0.580	14.73	360	1000'
01754*	1/0	1042/30	0.615	15.62	424	1000'
01753*	2/0	1316/30	0.655	16.64	513	1000'
01752*	3/0	1660/30	0.720	18.29	644	1000'
01751*	4/0	2062/30	0.780	19.81	824	1000'

<sup>\*</sup> Non-stock item; minimum quantity required.

# WELDING CABLE AMPACITIES SINGLE CONDUCTOR

### Required Cable Sizes: For Welding Cable Application

	length in feet f	or total circuit f	or secondary volt	ages only – do n	ot use this table	for 600 Volt in-li	ne applications
AMPS	100'	150'	200'	250'	300'	350'	400'
100	4	4	2	2	1	1/0	1/0
150	4	2	1	1/0	2/0	3/0	3/0
200	2	1	1/0	2/0	3/0	4/0	4/0
250	1	1/0	2/0	3/0	4/0		
300	1/0	2/0	3/0	4/0			
350	1/0	3/0	4/0				
400	2/0	3/0					
450	2/0	4/0					
500	3/0	4/0					
550	3/0	4/0					
600	4/0		REQUIRE	CABLE SIZ	ZES SHOWN	I IN AWG N	UMBERS

The total circuit length includes both welding and ground leads (based on 4-volt drop) 60% duty cycle.

These values for current-carrying capacity are based on a copper temperature of  $60^{\circ}$ C ( $140^{\circ}$ F), an ambient temperature of  $40^{\circ}$ C ( $104^{\circ}$ F) and yield load factors from approximately 32% for the No. 2 AWG cable to approximately 23% for the No. 3/0 AWG cable, and higher for the smaller sizes. The sizes of cables generally used range from No. 2 AWG to No. 3/0 AWG. In actual service, the load factor may be much higher than indicated without overheating the cable, as the ambient temperature will generally be substantially lower than  $40^{\circ}$ C.

#### **Product Construction:**

#### **Conductors:**

 6 AWG through 4/0 AWG fully annealed stranded bare copper

#### Jacket

- Carolprene® 105°C, black
- Temperature range: -50°C to +105°C

#### Jacket Marking:

 CAROLPRENE (SIZE) AWG 105°C WELDING CABLE 600 VOLT P-07-KA100015-MSHA MADE IN USA (TRU-MARK SEQUENTIAL FOOTAGE)

#### **Applications:**

- Secondary voltage resistance welding leads in heavy duty or mining applications
- Power supply applications not exceeding 600 volts AC
- Sizes 1/0 and larger for permanent wiring in conduit or tray of 600 V power supplies, hoists, cranes or other applications where flexible power leads must be installed in conduit, raceways or trays

#### Features:

- Water-resistant
- Sunlight-resistant
- Designed to withstand severe environmental conditions
- Withstands exposure to oil, acids, alkalies, heat, flame, moisture and chemicals
- Meets or exceeds flame test requirements of MSHA
- TRU-Mark® marking system and indent printed MSHA number

#### **Industry Approvals:**

- MSHA Approved
- RoHS Compliant

#### Packaging:

- 250' (76.2 m), 1000' (304.8 m) reels
- Other put-ups available on special order

# Suggested Ampacities For 600 Volt In-Line Applications

AWG	AMPERES	AWG	AMPERES
4/0	405	1	220
3/0	350	2	190
2/0	300	4	140
1/0	260	6	105

Ampacities for portable cable in accordance with NEC Table 400.5(A)(2).

May not be suitable for all installations per National Electrical Code<sup>®</sup>.









<sup>(</sup>S) Actual shipping weight may vary.

### Carolprene® 90°C Welding Cable 600 Volt





#### **Product Construction:**

· 6 AWG through 500 kcmil fully annealed stranded bare copper Class K

- Premium-grade 90°C EPDM, black or red
- Temperature range: -40°C to +90°C

#### Jacket Marking:

• CAROLPRENE (SIZE) WELDING CABLE 600 VOLT MADE IN USA (TRU-MARK SEQUENTIAL FOOTAGE)

#### **Applications:**

- Secondary voltage resistance welding leads
- Power supply applications not exceeding 600

- Features: · Good flexibility
  - Abrasion-resistant
  - · Good color retention
  - TRU-Mark® sequential footage marking

#### Packaging:

- 250' (76.2 m), 500' (152.4 m), and 1000' (304.8 m) reels
- MCM sizes cut to length
- Other put-ups available on special order

#### **Industry Approvals:**

RoHS Compliant

#### Suggested Ampacities For 600 Volt In-Line Applications

AWG OR kcmil	AMPERES	AWG	AMPERES
500 kcmil	695	1/0	190
350 kcmil	552	1	160
250 kcmil	445	2	140
4/0	310	4	100
3/0	265	6	75
2/0	223		

Ampacities for portable cable, continuous-duty (ambient temperature of 40°C). May not be suitable for all installations per National Electrical Code®.

#### **Ordering Part Number Example** 01771.38.03

4/0 500' put-up in red .03 for red jacket



#### CAROLPRENE® WELDING CABLE - 600 VOLT - CLASS K - 30 AWG STRANDING

CATALOG	CATALOG AWG OR		NOMIN	AL O.D.	APPROX. NET WT.	STD.
NUMBER	kcmil	CONDUCTOR Strand	INCHES	mm	LBS/M <sup>1(S)</sup>	CTN.
01778	6	259/30	0.320	8.13	135	250'
01777	4	406/30	0.375	9.53	172	250'
01776	2	646/30	0.465	11.81	260	250'
01775	1	812/30	0.495	12.57	317	250'
01774	1/0	1025/30	0.560	14.22	400	250'
01773	2/0	1274/30	0.615	15.62	487	250'
01772	3/0	1613/30	0.670	17.02	605	250'
01771	4/0	2029/30	0.750	19.05	827	250'
99142*	250 kcmil	2496/30	0.830	21.08	976	250'
99432*	350 kcmil	3441/30	0.950	24.13	1338	250'
99202*	500 kcmil	5054/30	1.200	30.48	1995	250'

<sup>(</sup>S) Actual shipping weight may vary.

## WELDING CABLE AMPACITIES **SINGLE CONDUCTOR**

### Required Cable Sizes: For Welding Cable Application

	length in feet f	or total circuit f	or secondary volt	ages only – do n	ot use this table 1	for 600 Volt in-li	ne applications
AMPS	100'	150'	200'	250'	300'	350'	400'
100	4	4	2	2	1	1/0	1/0
150	4	2	1	1/0	2/0	3/0	3/0
200	2	1	1/0	2/0	3/0	4/0	4/0
250	1	1/0	2/0	3/0	4/0		
300	1/0	2/0	3/0	4/0			
350	1/0	3/0	4/0				
400	2/0	3/0					
450	2/0	4/0					
500	3/0	4/0					
550	3/0	4/0					
600	4/0		REQUIRE	CABLE SIZ	ZES SHOWN	IN AWG N	JMBERS

The total circuit length includes both welding and ground leads (based on 4-volt drop) 60% duty cycle.

These values for current-carrying capacity are based on a copper temperature of 60°C (140°F), an ambient temperature of 40°C (104°F) and yield load factors from approximately 32% for the No. 2 AWG cable to approximately 23% for the No. 3/0 AWG cable, and higher for the smaller sizes. The sizes of cables generally used range from No. 2 AWG to No. 3/0 AWG. In actual service, the load factor may be much higher than indicated without overheating the cable, as the ambient temperature will generally be substantially lower than 40°C.





36 1/2017

<sup>\*</sup> Non-stock item; minimum quantity required.

# Super Vu-Tron® Welding Cable

90°C, 600 Volt, UL/CSA, RHH/RHW





#### SUPER VU-TRON® WELDING CABLE-UL/CSA-CLASS M-34 AWG STRANDING

CATALOG	AWG CONDUCTOR -		NOMIN	AL O.D.	APPROX. NET WT.	STD.
NUMBER	SIZE	STRAND	INCHES	mm	LBS/M'(S)	CTN.
01768*	6	660/34	0.370	9.40	125	250'
01767*	4	1045/34	0.415	10.54	191	250'
01766	2	1634/34	0.475	12.07	259	250'
01765	1	2090/34	0.530	13.46	331	250'
01764†	1/0	2597/34	0.575	14.61	401	250'
01763†	2/0	3300/34	0.630	16.00	511	250'
01762†	3/0	4214/34	0.700	17.78	615	250'
01761 <sup>†</sup>	4/0	5225/34	0.800	20.32	844	250'

<sup>\*</sup>Not MSHA approved.

## WELDING CABLE AMPACITIES SINGLE CONDUCTOR

Required Cable Sizes: For Welding Cable Application

	length in feet fo	or total circuit fo	or secondary volta	ages only – do no	ot use this table f	or 600 Volt in-li	ne applications
AMPS	100'	150'	200'	250'	300'	350'	400'
100	4	4	2	2	1	1/0	1/0
150	4	2	1	1/0	2/0	3/0	3/0
200	2	1	1/0	2/0	3/0	4/0	4/0
250	1	1/0	2/0	3/0	4/0		
300	1/0	2/0	3/0	4/0			
350	1/0	3/0	4/0				
400	2/0	3/0					
450	2/0	4/0					
500	3/0	4/0					
550	3/0	4/0					
600	4/0		REQUIRED	CABLE SIZ	ZES SHOWN	IN AWG N	JMBERS

The total circuit length includes both welding and ground leads (based on 4-volt drop) 60% duty cycle.

These values for current-carrying capacity are based on a copper temperature of 60°C (140°F), an ambient temperature of 40°C (104°F) and yield load factors of from approximately 32% for the No. 2 AWG cable to approximately 23% for the No. 3/0 AWG cable, and higher for the smaller sizes. The sizes of cables generally used range from No. 2 AWG to No. 3/0 AWG. In actual service, the load factor may be much higher than indicated without overheating the cable as the ambient temperature will generally be substantially lower than 40°C.









#### **Product Construction:**

#### Conductor:

• 6 AWG through 4/0 AWG fully annealed stranded bare copper per ASTM B172 Class M

- Super Vu-Tron®, orange
  Temperature range: -50°C to +90°C

#### Jacket Marking:

- #6 #1 AWG: CAROL SUPER VU-TRON® WELDING CABLE-EXTRA FLEXIBLE (UL) 600 VOLT (-50°C to +90°C) OIL RESISTANT P-123-141 MSHA (SIZE) --- CSA 90°C ARC WELDING CABLE FT1 MADE IN USA (TRU-MARK SEQUENTIAL FOOTAGE)
- 1/0 4/0 AWG: CAROL SUPER VU-TRON® WELDING CABLE (SIZE) EXTRA FLEXIBLE (UL) 600 VOLT (-50°C to +90°C) OIL RESISTANT P-123-141 MSHA --- CSA 90°C ARC WELDING CABLE FT1 --- TYPE RHH OR RHW (UL) 600 V FOR CT USE MADE IN USA (TRU-MARK SEQUENTIAL FOOTAGE)

#### **Applications:**

- Secondary voltage resistance welding leads
- Power supply applications not exceeding 600 volts AC
- Sizes 1/0 and larger for permanent wiring in conduit or tray of 600 V power supplies, hoists, cranes or other applications where flexible power leads must be installed in conduit, raceways or

#### Features:

- UL Listed
- CSA Certified
- · Excellent flexibility to last longer in flex applications
- Abrasion-resistant
- · Resists oils and solvents
- Rated -50°C for use in cold environments
- Weather-resistant
- Ozone-resistant
- · Safety-colored for high visibility
- · Assured longer service life, saving money in replacement costs, maintenance cost and downtime
- MSHA Approved for flame resistance
- Sunlight-resistant
- TRU-Mark® sequential footage marking

#### **Industry Approvals:**

- UL Listed
- CSA Certified
- MSHA Approved
- Meets UL Vertical Flame Test per UL 854
- RoHS Compliant

#### Packaging:

- 250' (76.2 m), 500' (152.4 m), and 1000' (304.8 m)
- · Other put-ups available on special order

#### Suggested Ampacities For 600 Volt In-Line Applications

AWG	AMPERES	AWG	AMPERES
4/0	405	1	220
3/0	350	2	190
2/0	300	4	140
1/0	260	6	105

Appendix J Ampacities for portable cable in accordance with NEC Table 400.5(A)(2). May not be suitable for all installations per National Electrical



<sup>(</sup>S) Actual shipping weight may vary.

<sup>†</sup> Type RHH/RHW - 600 V for CT use.

# Super Vu-Tron® Single Conductor Type W Extra Flex

90°C, 2000 Volt, UL Listed



#### **Product Construction:**

· 8 AWG through 250 kcmil fully annealed stranded bare copper per ASTM B172

#### Insulation:

• Premium-grade 90°C EPDM

#### Jacket:

- Super Vu-Tron® 90°C, black (standard) Other Available Colors:
  - Gray, red, orange, yellow, green, blue
- See color code chart
- Temperature range: -40°C to +90°C
- An open polyester braid reinforcement is applied between the insulation and jacket for mechanical strenath

#### Jacket Marking:

- CAROL SUPER VU-TRON® TYPE W PORTABLE POWER CABLE (SIZE) 2000 V 90°C DRY AND WATER RESISTANT 75°C SUN RES (UL) P-7K-123049-MSHA---CSA TYPE W (-40°C) FT5 (TRU-MARK SEQUENTIAL FOOTAGE)
- Custom print available by special order with minimum quantity purchase

#### Applications:

- Portable power systems
- Entertainment industry activities such as theater, television, nightclubs, motion pictures, mobile communication vans, spotlights and sound systems
- · Other similar applications that would require temporary power

#### Features:

- Water-resistant
- Sunlight-resistant
- Designed to withstand severe environmental conditions
- Flexible and easier to work with in cold temperatures
- Withstands exposure to oil, acids, alkalies, heat, flame, moisture and chemicals
- · No "memory" effect when coiling and uncoiling
- · Meets or exceeds flame test requirements of MSHA and UL
- TRU-Mark® sequential footage marking

#### **Industry Approvals:**

- UL Listed
- MSHA Approved
- RoHS Compliant
- CSA Certified

#### Packaging:

- Lengths cut to order (99 put-up code)
- 1000' reel (41 put-up code)



#### **TYPE W - 2000 VOLT - UL**

CATALOG	AWG OR	NOMINAL	NOM COND		NOMIN. THICK		NOMIN	AL O.D.	APPROX.	CURRENT
NUMBER	kcmil	STRAND	INCHES	mm	INCHES	mm	INCHES	mm	LBS/M <sup>1(S)</sup>	AMPS <sup>(1)</sup>
80611*	8	168/30	0.165	4.19	0.060	1.52	0.440	11.18	149	80
80621*	6	259/30	0.198	5.03	0.060	1.52	0.530	13.46	205	105
80631*	4	416/30	0.233	5.92	0.060	1.52	0.585	14.86	264	140
80641	2	655/30	0.293	7.44	0.070	1.78	0.650	16.51	370	190
80651*	1	827/30	0.330	8.38	0.090	2.29	0.730	18.54	479	220
80661*	1/0	1042/30	0.369	9.37	0.090	2.29	0.750	19.05	535	260
80671*	2/0	1316/30	0.412	10.46	0.090	2.29	0.825	20.96	653	300
80681*	3/0	1660/30	0.490	12.45	0.090	2.29	0.855	21.72	755	350
80691	4/0	2062/30	0.530	13.46	0.090	2.29	0.980	24.89	1056	405
80701*	250 kcmil	2496/30	0.606	15.39	0.105	2.67	1.000	25.40	1150	455

- (1) Ampacities based on 90°C conductor and 30°C ambient temperature, based on Table 310-17 and Table 400.5(A)(2) in the National Electrical Code for single conductor cables
- Non-stock item; minimum quantity purchase required.
- (S) Actual shipping weight may vary.

#### **COLOR CODE CHART**

COLOR	COLOR CODE
Black	01
Gray	10
Red	03
Orange	04
Yellow	05
Green	06
Blue	17

#### ORDERING INFORMATION

Three easy steps to ordering your Super Vu-Tron Type W Extra Flex Cable:

Catalog Number	Put-Up Code	Color Code
Choose Catalog Number from Catalog Table	Choose Put-Up Code from Packaging Information	Choose Color Code from the Color
above	(99 for cut-to-order – please specify length needed) (41 for 1000 ft reel put-up size)	Code Chart

#### **Examples:**

	Type W Extra Flex, 4/0 size, 1,000 ft. reel put-up, black
80691.99.17	Type W Extra Flex, 4/0 size, long-length reel put-up, blue

Make It Yours: Custom print legends available for recurring stock and special orders - ask for details













### Carol® Brand Rubber Cord Products

3



Thermoset rubber cord products have evolved during the last 50 years from simple and unsophisticated to a product line where specialized, technologically advanced products are in demand for exacting commercial and industrial applications.

No longer are rubber cord products used only in applications where flexibility is needed; today, typical applications require cord to perform well in environments of extreme heat and cold, and on job sites and factory floors where resistance to oil, chemicals and abrasion is mandatory.

General Cable's role as the producer of premier Carol® Brand rubber cord products is to ensure that new product development, product innovation and quality not only keep pace with industry requirements, but also set the trends.

Our rubber cord products carry a full range of listings and certifications with Underwriters Laboratories, Inc. and the Canadian Standard Association. In addition, many products meet or exceed the requirements of OSHA, MSHA and other relevant industry standards.

The Carol® Brand is simply the most accepted in the industry, having proven itself on the job time after time. Our rubber cord line is the most comprehensive in the industry, ensuring that the proper Carol® Brand product can always be specified.

Index	Page
Carol <sup>®</sup> Double Jacket Drill Cord	40
Super Vu-Tron® Supreme Types SJOOW/SOOW	41
Carolprene® Jacketed Type SOOW	42
Carolprene® Jacketed Type SJOOW	43
Carolprene <sup>®</sup> Jacketed Type SOOW, Non-UL	44
Super Vu-Tron® Multi-Conductor Type SOOW	45-46





### Carol® Double Jacket Drill Cord

### 90°C, 600 Volt, MSHA Approved Remote Control & Drill Cord



#### **Product Construction:**

#### **Conductors:**

- 14 through 10 AWG fully annealed stranded bare copper
- ASTM B3/B174

#### Insulation

- Premium-grade, color-coded 90°C EPDM
- Color code: See chart below

#### Jacket

- 90°C, black, CPE or neoprene
- Temperature range: -40°C to +90°C
- An open polyester braid reinforcement is applied between layers for mechanical strength

#### **Jacket Marking**

- CPE jacket -
- CARÓL (SIZE & NO. OF CONDS.) DOUBLE JACKET REMOTE CONTROL AND DRILL CORD 600 V 90°C P-07-KA110003-MSHA MADE IN USA
- Neoprene jacket -CAROL (SIZE & NO. OF CONDS.) NEOPRENE DOUBLE JACKET REMOTE CONTROL AND DRILL CORD 600 V 90°C P-07-KA110006-MSHA MADE IN USA



#### **Applications:**

- Industrial and light- to medium-duty mining applications
- Heavy-duty service as power supply cable
- AC systems (grounded and ungrounded)
- Heavy-duty and long service life applications
   Mabile and partiable electrical agricument
- Mobile and portable electrical equipment
- Motor and battery leads
- Wet or dry locations in underground mines in accordance with Schedule 26 of the U.S. Bureau of Mines
- 3-conductor cables use on AC systems where no grounding is required or on DC systems with one conductor for grounding
- 4-conductor cables use on two- or threephase AC systems with one conductor used for grounding
- 5-conductor cables use in applications where separating the system neutral from the frame ground is required

#### Features:

- Withstands severe environmental conditions
- Indent-printed for easy identification
- Withstands exposure to oil, acids, alkalies, heat, moisture and most chemicals
- Flexible stranding
- Excellent impact, crush and tear resistance
- Sunlight-resistant
- Reinforced jacket for increased durability
- TRU-Mark® sequential footage marking

#### Industry Approvals:

- RoHS Compliant
- Passes MSHA Flame Test
- Additional rating available upon request
- Other sizes and numbers of conductors available upon request

#### Applicable Standards:

• ICEA S-75-381

#### Packaging:

Lengths cut to order

#### **COLOR CODE CHART**

NO. OF CONDUCTORS	COLOR**
2	Black, White
3	Black, White, Green
4	Black, White, Red, Green
5	Black, White, Red, Green, Orange
6	Black, White, Red, Green, Orange, Blue

<sup>\*\*</sup> Green conductor for grounding only.

CATALOG	NO. OF	AWG	COND.	NOMINAL COND. O.D.		NOMIN/ THICK		NOMINAL O.D.		CURRENT	APPROX. NET WT.
NUMBER	COND.	SIZE	STRAND	INCHES	mm	INCHES	mm	INCHES	mm	AMPS(1)	LBS/M'(S)
				(	CPE J	ACKET					
02861	2	14	41/30	0.072	1.96	0.045	1.14	0.640	16.26	18	210
02862	3	14	41/30	0.072	1.96	0.045	1.14	0.670	17.02	18	240
02868	4	14	41/30	0.072	1.96	0.045	1.14	0.715	18.16	15	285
02835	5	14	41/30	0.072	1.96	0.045	1.14	0.785	19.94	12	345
02845	5	12	65/30	0.096	2.44	0.045	1.14	0.840	21.34	16	405
02806	6	12	65/30	0.096	2.44	0.045	1.14	0.890	22.61	16	470
02855	5	10	104/30	0.117	2.97	0.045	1.14	0.895	22.73	20	495
				NEC	PREN	E JAC	KET				
02961*	2	14	41/30	0.072	1.96	0.045	1.14	0.640	16.26	18	220
02962*	3	14	41/30	0.072	1.96	0.045	1.14	0.670	17.02	18	260
02968*	4	14	41/30	0.072	1.96	0.045	1.14	0.715	18.16	15	300
02935*	5	14	41/30	0.072	1.96	0.045	1.14	0.785	19.94	12	365
02945*	5	12	65/30	0.096	2.44	0.045	1.14	0.840	21.34	16	425
02906*	6	12	65/30	0.096	2.44	0.045	1.14	0.890	22.61	16	490
02955*	5	10	104/30	0.117	2.97	0.045	1.14	0.895	22.73	20	515

<sup>\*</sup> Non-stock item; minimum quantity purchase required.












<sup>(1)</sup> Ampacities based on 90°C conductor and 30°C ambient temperature per NEC Table 400.5(A)(1) of the National Electrical Code®.

<sup>(</sup>S) Actual shipping weight may vary.

# Super Vu-Tron® Supreme Types SJ00W/S00W

105°C, 300 and 600 Volt, UL/CSA Portable Cord





#### TYPE SJOOW - 300 VOLT - UL/CSA

CATALOG	NO. OF	AWG	COND.	STRAND	NOM. I THICKN		JAC NOMINA		CURRENT	APPROX. NET WT.	COPPER WT.	STD.
NUMBER	COND.	SIZE	STRAND	0.D.	INCHES	mm	INCHES	mm	AMPS†	LBS/M <sup>'(S)</sup>	LBS/M'	CTN.
02601	2	18	41/34	.048"	0.030	0.76	0.310	7.87	10	56	10	1000'
02602	3	18	41/34	.048"	0.030	0.76	0.320	8.13	10	66	15	1000'
02603	4	18	41/34	.048"	0.030	0.76	0.345	8.76	7	79	20	250'
02604	2	16	65/34	.057"	0.030	0.76	0.315	8.00	13	62	16	1000'
02605	3	16	65/34	.057"	0.030	0.76	0.335	8.51	13	77	24	250'
02606	4	16	65/34	.057"	0.030	0.76	0.370	9.40	10	98	32	250'
02607	2	14	105/34	.077"	0.030	0.76	0.370	9.40	18	75	24	250'
02608	3	14	105/34	.077"	0.030	0.76	0.375	9.53	18	99	36	250'
02609	4	14	105/34	.077"	0.030	0.76	0.405	10.29	15	122	48	250'

#### TYPE SOOW - 600 VOLT - UL/CSA

11FE 300W - 000 VOE1 - 0E/OSA											
CATALOG	NO. OF	AWG	COND.	NOM. Thickn		JACI Nomin <i>a</i>		CURRENT	APPROX.	COPPER WT.	STD.
NUMBER	COND.	SIZE	STRAND	INCHES	mm	INCHES	mm	AMPS†	LBS/M'(S)	LBS/M'	CTN.
02631*	2	18	41/34	0.030	0.76	0.365	9.27	10	75	10	250'
02632	3	18	41/34	0.030	0.76	0.375	9.53	10	84	15	250'
02633*	4	18	41/34	0.030	0.76	0.400	10.16	7	110	21	250'
02634	2	16	65/34	0.030	0.76	0.370	9.40	13	80	16	250'
02635	3	16	65/34	0.030	0.76	0.395	10.03	13	96	24	250'
02636	4	16	65/34	0.030	0.76	0.425	10.80	10	118	32	250'
02621	5	16	65/34	0.030	0.76	0.515	13.08	8	166	40	250'
02637*	2	14	105/34	0.045	1.14	0.510	12.95	18	153	24	250'
02638	3	14	105/34	0.045	1.14	0.525	13.34	18	164	36	250'
02639	4	14	105/34	0.045	1.14	0.575	14.61	15	204	48	250'
02622*	5	14	105/34	0.045	1.14	0.675	17.15	12	279	60	250'
02641*	2	12	168/34	0.045	1.14	0.590	14.99	25	198	38	250'
02642	3	12	168/34	0.045	1.14	0.600	15.24	25	224	57	250'
02643	4	12	168/34	0.045	1.14	0.650	16.51	20	270	76	250'
02623*	5	12	168/34	0.045	1.14	0.730	18.54	16	308	96	250'
02645	3	10	259/34	0.045	1.14	0.660	16.76	30	295	99	250'
02646	4	10	259/34	0.045	1.14	0.710	18.03	25	365	132	250'
02624*	5	10	259/34	0.045	1.14	0.770	19.56	20	422	168	250'

#### TOP PERFORMANCE IN THE TOUGHEST ENVIRONMENTS

TOP PERFORMANCE I	N THE 1	TOUGHEST ENVIRO	NMENTS
Volume change (%) of S	UPER VL	J-TRON® SUPREME aft	ter 28 days
at room temper	rature in	the following materia	ıls
ACETIC ACID (30%)	+19.00	LINSEED OIL	+1.04
AMMONIA HYDROXIDE	+3.12	LUBE OIL	-1.82
ASTM 3 OIL	+0.26	MILK	+4.16
BEER	+4.42	NITRIC ACID (10%)	+7.29
BLEACH WATER	+2.60	SAE 30 OIL	-1.30
BUTYL ALCOHOL	-1.82	SKYDROL 500	+17.10
CORN OIL	0.00	SODIUM HYDROXIDE	+10.90
FORMALDEHYDE	+3.38	SULFURIC ACID (10%)	+2.34
GLYCOL (ANTI-FREEZE)	-2.60	TOLUENE	+30.20
HYDROCHLORIC ACID (20%)	+10.60	UNLEADED GAS	+22.10
JP-4	+10.90	WATER	+2.86
KEROSENE	+10.60		

- \* Non-stock item; minimum quantity purchase required.
- $\dagger$  Green conductor for grounding only. Ampacities based on NEC Table 400.5(A)(1).
- (S) Actual shipping weight may vary.

#### **COLOR CODE CHART**

	·						
NO. OF CONDUCTORS	COLOR						
2	Black, White						
3	Black, White, Green/Yellow						
4	Black, White, Red, Green/Yellow						
5	Black, White, Red, Green/Yellow, Orange						

#### **Product Construction:**

#### Conductors:

 18 through 10 AWG fully annealed stranded tinned copper

#### Insulation:

- Premium-grade, color-coded, oil-resistant 105°C EPDM
- · Color code: See chart below

#### Jacket

- Super Vu-Tron® Supreme, yellow
- Temperature range: -50°C to +105°C UL/CSA
- Voltage rating:
   300 volts Type SJOOW
   600 volts Type SOOW

#### **Jacket Marking:**

- SUPER VU-TRON® SUPREME SJOOW -CAROL SUPER VU-TRON® SUPREME (SIZE) (mm²) 105°C (UL) WATER RESISTANT SJOOW CSA (-50°C) FT1 --- P-07-KA120015-MSHA 300 VOLT ROHS MADE IN USA (TRU-MARK SEQUENTIAL FOOTAGE)
- SUPER VU-TRON® SUPREME SOOW -CAROL SUPER VU-TRON® SUPREME (SIZE) (mm²) 105°C (UL) WATER RESISTANT SOOW CSA (-50°C) FT1 --- P-07-KA120015-MSHA 600 VOLT ROHS MADE IN USA (TRU-MARK SEQUENTIAL FOOTAGE)

#### **Applications:**

- Machine tools
- Power tools
- Dockside power applications
- Motor leads
- Portable machinery
- Cranes
- Submersible pumps
- Where water immersion is required
- Severe environment OEM/MRO applications

#### Features:

- Excellent flexibility in cold temperatures
- Lasts longer in flex applications (extra-flexible Class M stranding)
- Integral Flexfill®
- Ozone-, sunlight (UV)- and weather-resistant
- UL Listed and CSA Certified for indoor and outdoor use
- Water-resistant\*
- Safety-colored, with high-visibility yellow jacket
- High heat and flame resistance
- Resistant to sunlight, oils, acids and chemicals
- Excellent abrasion and cut resistance
- TRU-Mark® sequential footage marking
- Tinned copper conductors corrosion/ oxidation-resistant

#### **Industry Approvals:**

- UL Flexible Cord UL 62
- CSA Flexible Cord C22.2-49
- MSHA Approved
- OSHA Acceptable
- RoHS Compliant

#### Packaging:

- 250' (76.2 m), 500' (152.4 m), 1000' (304.8 m)
- Other put-ups available on special order
- \* Suitable for immersion in water if properly sealed and terminated.







OSHA Acceptable Occupational Safety and Health Administration









# Carolprene® Jacketed Type SOOW

90°C, 600 Volt, UL/CSA Portable Cord



#### **Product Construction:**

#### **Conductors:**

18 through 2 AWG fully annealed stranded bare copper

#### Insulation:

- Premium-grade, color-coded 90°C EPDM
- Color code: See chart below

#### Jacket:

- Carolprene®, black
- Temperature range: -40°C to +90°C

#### **Jacket Marking:**

 CAROL (SIZE) (mm²) 90°C (UL) WATER RESISTANT SOOW CSA (-40°C) FT2 P-7K-123033 MSHA 600 VOLT ROHS MADE IN USA (TRU-MARK SEQUENTIAL FOOTAGE)

#### **Applications:**

- Portable tools and equipment
- · Portable appliances
- Small motors and associated machinery

#### Features:

- Excellent resistance to oil and moisture
- Good tensile strength, elongation and aging characteristics
- High flexibility
- Excellent abrasion resistance
- Water-resistant\*
- UL Listed and CSA Certified for indoor and outdoor use
- Ozone-, sunlight (UV)- and weather-resistant
- TRU-Mark® sequential footage marking

#### **Industry Approvals:**

- UL Flexible Cord UL 62
- CSA Flexible Cord C22.2-49
- MSHA Approved
- RoHS Compliant

#### Packaging:

- 250' (76.2 m), 500' (152.4 m), 1000' (304.8 m)
- Other put-ups available on special order

#### **COLOR CODE CHART**

NO. OF CONDUCTORS	COLOR
2	Black, White
3	Black, White, Green
4	Black, White, Red, Green
5	Black, White, Red, Green, Orange



#### TYPE SOOW - 600 VOLT - UL/CSA

CATALOC	NO OF	AWC	COND	NOMINAL THICKN		NOMINA	AL O.D.	OUDDENT	APPROX.	CTD
CATALOG NUMBER	NO. OF COND.	AWG Size	COND. STRAND	INCHES	mm	INCHES	mm	CURRENT AMPS <sup>†</sup>	NET WT. LBS/M'(S)	STD. CTN.
02763	2	18	16/30	0.030	0.76	0.345	8.76	10	65	250'
02769	3	18	16/30	0.030	0.76	0.365	9.27	10	80	250'
02770	4	18	16/30	0.030	0.76	0.390	9.91	7	94	250'
02722	2	16	26/30	0.030	0.76	0.370	9.40	13	77	250'
02765	3	16	26/30	0.030	0.76	0.390	9.91	13	94	250'
02766	4	16	26/30	0.030	0.76	0.420	10.67	10	114	250'
02723	2	14	41/30	0.045	1.14	0.510	12.95	18	154	250'
02762	3	14	41/30	0.045	1.14	0.535	13.59	18	171	250'
02768	4	14	41/30	0.045	1.14	0.575	14.61	15	209	250'
02724	2	12	65/30	0.045	1.14	0.570	14.48	25	168	250'
02725	3	12	65/30	0.045	1.14	0.595	15.11	25	223	250'
02726	4	12	65/30	0.045	1.14	0.650	16.51	20	276	250'
02767	2	10	104/30	0.045	1.14	0.620	15.75	30	230	250'
02728	3	10	104/30	0.045	1.14	0.660	16.76	30	289	250'
02727	4	10	104/30	0.045	1.14	0.715	18.16	25	351	250'
16063	3	8	133/29	0.060	1.52	0.840	21.33	40	450	250'
16064	4	8	133/29	0.060	1.52	0.945	24.00	35	580	250'
16065	5	8	133/29	0.060	1.52	1.030	26.16	28	700	250'
16073	3	6	133/27	0.060	1.52	0.980	24.89	55	637	250'
16074	4	6	133/27	0.060	1.52	1.080	27.43	45	830	250'
16075	5	6	133/27	0.060	1.52	1.200	30.48	36	1015	250'
16083	3	4	133/25	0.060	1.52	1.140	28.96	70	926	250'
16084	4	4	133/25	0.060	1.52	1.260	32.00	60	1145	250'
16085	5	4	133/25	0.060	1.52	1.365	34.67	48	1419	250'
16093	3	2	133/23	0.060	1.52	1.330	33.78	95	1367	250'
16094	4	2	133/23	0.060	1.52	1.460	37.08	80	1699	250'
16095*	5	2	133/23	0.060	1.52	1.580	40.13	64	2066	250'

Cord furnished with UL and CSA labels.

- Non-stock item; minimum quantity purchase required.
- † Green conductor for grounding only. Ampacities based on NEC Table 400.5(A)(1).
















<sup>\*</sup>Suitable for immersion in water if properly sealed and terminated.

<sup>(</sup>S) Actual shipping weight may vary.

# Carolprene® Jacketed Type SJ00W

90°C, 300 Volt, UL/CSA Portable Cord





#### TYPE SJOOW - 300 VOLT - UL/CSA

CATALOG	NO. OF	AWG	COND.	NOMINAL INS. THICKNESS		NOMINA	AL O.D.	CURRENT	APPROX. NET WT.	STD.
NUMBER	COND.	SIZE	STRAND	INCHES	mm	INCHES	mm	AMPS†	LBS/M'(S)	CTN.
01310	2	18	16/30	0.030	0.76	0.285	7.24	10	46	1000'
01311	3	18	16/30	0.030	0.76	0.305	7.75	10	60	1000'
01344	4	18	16/30	0.030	0.76	0.330	8.38	7	72	250'
01312	2	16	26/30	0.030	0.76	0.310	7.87	13	56	1000'
01342	3	16	26/30	0.030	0.76	0.330	8.38	13	72	250'
01343	4	16	26/30	0.030	0.76	0.365	9.27	10	89	250'
01358	2	14	41/30	0.030	0.76	0.340	8.64	18	75	250'
01360	3	14	41/30	0.030	0.76	0.370	9.40	18	100	250'
01364	4	14	41/30	0.030	0.76	0.410	10.41	15	128	250'
01379	2	12	65/30	0.030	0.76	0.410	10.41	25	108	250'
01380	3	12	65/30	0.030	0.76	0.430	10.92	25	136	250'
01381	4	12	65/30	0.030	0.76	0.475	12.07	20	177	250'
01382*	2	10	104/30	0.045	1.14	0.560	14.22	30	190	250'
01383	3	10	104/30	0.045	1.14	0.580	14.73	30	236	250'
01384	4	10	104/30	0.045	1.14	0.655	16.64	25	296	250'

Cord furnished with UL and CSA labels.

#### **Product Construction:**

#### Conductors:

18 through 10 AWG fully annealed stranded bare copper

#### Insulation:

- Premium-grade, color-coded 90°C EPDM
- Color code: See chart below

#### Jacket:

- Carolprene®, black
- Temperature range: -40°C to +90°C

#### Jacket Marking:

 CAROL (SIZE) (mm²) 90°C (UL) WATER RESISTANT SJOOW CSA (-40°C) FT2 P-7K-123033 MSHA 300 VOLT ROHS MADE IN USA (TRU-MARK SEQUENTIAL FOOTAGE)

#### **Applications:**

- Portable tools and equipment
- Portable appliances
- Small motors and associated machinery

#### Features:

- Excellent resistance to oil and moisture
- Good tensile strength, elongation and aging characteristics
- · High flexibility
- Excellent abrasion resistance
- Water-resistant\*
- UL Listed and CSA Certified for indoor and outdoor use
- Ozone-, sunlight (UV)- and weather-resistant
- TRU-Mark® sequential footage marking

#### **Industry Approvals:**

- UL Flexible Cord UL 62
- CSA Flexible Cord C22.2-49
- MSHA Approved
- RoHS Compliant

#### Packaging:

- 250' (76.2 m), 500' (152.4 m), 1000' (304.8 m)
- Other put-ups available on special order

#### COLOR CODE CHART

NO. OF CONDUCTORS	COLOR
2	Black, White
3	Black, White, Green
4	Black, White, Red, Green













<sup>\*</sup> Non-stock item; minimum quantity purchase required.

<sup>†</sup> Green conductor for grounding only. Ampacities based on NEC Table 400.5(A)(1).

 $<sup>\</sup>ensuremath{^{\text{(S)}}}\xspace$  Actual shipping weight may vary.

<sup>\*</sup> Suitable for immersion in water if properly sealed and terminated.

# Carolprene® Jacketed Type SOOW

90°C, 600 Volt, Non-UL Portable Cord

#### **Product Construction:**

#### Conductors:

• 8 through 2 AWG fully annealed stranded bare copper

- Premium-grade, color-coded 90°C EPDM
- Color code: See chart below

- Carolprene®, black
- Temperature range: -40°C to +90°C

#### Jacket Marking:

• CAROL (SIZE) TYPE SOOW 90°C P-7K-123033 MSHA 600 VOLT ROHS MADE IN USA

#### Applications:

- Portable tools and equipment
- Temporary and portable power
- · Motors and associated machinery

#### Features:

- Excellent resistance to oil and moisture
- Good tensile strength, elongation and aging characteristics
- High flexibility
- Excellent abrasion resistance
- Ozone-, sunlight (UV)- and weather-resistant
- Water-resistant\*

### Industry Approvals: • MSHA Approved

- RoHS Compliant

#### Packaging:

- 250' (76.2 m), 500' (152.4 m), 1000' (304.8 m)
- Other put-ups available on special order

#### **COLOR CODE CHART**

NO. OF CONDUCTORS	COLOR
2	Black, White
3	Black, White, Green
4	Black, White, Red, Green
5	Black, White, Red, Green, Orange



#### TYPE SOOW, NON-UL - 600 VOLT

				NOMINAI	INC					
CATALOC	NO. OF	AWC	COND.	THICKN		NOMINA	AL O.D.	CUDDENT	APPROX.	CTD
CATALOG NUMBER	COND.	AWG SIZE	STRAND	INCHES	mm	INCHES	mm	CURRENT AMPS†	LBS/M'(S)	STD. CTN.
01811*	2	8	65/26	0.050	1.27	0.660	16.76	40	278	250'
01812	3	8	65/26	0.050	1.27	0.695	17.65	40	343	250'
01827	4	8	65/26	0.050	1.27	0.760	19.30	35	442	250'
98267	5	8	65/26	0.050	1.27	0.840	21.34	28	542	250'
01825	3	6	101/26	0.050	1.27	0.790	20.07	55	482	250'
01824	4	6	101/26	0.050	1.27	0.865	21.97	45	599	250'
98270	5	6	101/26	0.050	1.27	0.945	24.00	36	750	250'
01823*	2	4	119/25	0.050	1.27	0.870	22.09	70	515	250'
01822	3	4	119/25	0.050	1.27	0.925	23.49	70	683	250'
01821	4	4	119/25	0.050	1.27	1.015	25.78	60	851	250'
98463	5	4	119/25	0.050	1.27	1.115	28.32	48	1039	250'
01819	3	2	133/.0211	0.055	1.40	1.085	27.56	95	1003	250'
01818	4	2	133/.0211	0.055	1.40	1.170	29.72	80	1248	250'
98187	5	2	133/.0211	0.055	1.40	1.390	35.31	64	1684	250'

<sup>\*</sup> Non-stock item; minimum quantity purchase required.











<sup>\*</sup>Suitable for immersion in water if properly sealed and

<sup>†</sup> Green conductor for grounding only. Ampacities based on NEC Table 400.5(A)(1).

<sup>(</sup>S) Actual shipping weight may vary.

## **Super Vu-Tron® Multi-Conductor Type SOOW**

90°C, 600 Volt, UL/CSA Portable Cord



#### TYPE S00W - 600 VOLT - UL/CSA

111 E 000# - 000 FOL1 - 0L/00A									
CATALOG	NO. OF	AWG	COND.	NOMINAI THICKN		NOMINA	AL O.D.	CURRENT	APPROX. NET WT.
NUMBER	COND.	SIZE	STRAND	INCHES	mm	INCHES	mm	AMPS†	LBS/M'(S)
09805	5	18	16/30	0.030	0.76	0.465	11.81	5.6	131
09806	6	18	16/30	0.030	0.76	0.495	12.57	5.6	142
09807	7	18	16/30	0.030	0.76	0.520	13.21	5.6	161
09808	8	18	16/30	0.030	0.76	0.530	13.46	4.9	173
09810	10	18	16/30	0.030	0.76	0.595	15.11	4.9	221
09812	12	18	16/30	0.030	0.76	0.600	15.24	3.5	235
09814	14	18	16/30	0.030	0.76	0.630	16.00	3.5	262
09816	16	18	16/30	0.030	0.76	0.700	17.78	3.5	306
09818*	18	18	16/30	0.030	0.76	0.760	19.30	3.5	341
09820	20	18	16/30	0.030	0.76	0.795	20.19	3.5	377
09822*	22	18	16/30	0.030	0.76	0.805	20.45	3.1	400
09824	24	18	16/30	0.030	0.76	0.850	21.59	3.1	453
09827*	27	18	16/30	0.030	0.76	0.865	21.97	3.1	475
09830*	30	18	16/30	0.030	0.76	0.915	23.24	3.1	524
09605	5	16	26/30	0.030	0.76	0.495	12.57	8.0	152
09606	6	16	26/30	0.030	0.76	0.520	13.21	8.0	184
09607	7	16	26/30	0.030	0.76	0.540	13.72	8.0	210
09608	8	16	26/30	0.030	0.76	0.575	14.61	7.0	228
09609	9	16	26/30	0.030	0.76	0.600	15.24	7.0	255
09610	10	16	26/30	0.030	0.76	0.620	15.75	5.0	260
09612	12	16	26/30	0.030	0.76	0.660	16.76	5.0	319
09614	14	16	26/30	0.030	0.76	0.730	18.54	5.0	343
09616	16	16	26/30	0.030	0.76	0.740	18.80	5.0	367
09618*	18	16	26/30	0.030	0.76	0.770	19.56	5.0	405
09620	20	16	26/30	0.030	0.76	0.810	20.57	5.0	444
09622*	22	16	26/30	0.030	0.76	0.900	22.86	4.5	510
09624	24	16	26/30	0.030	0.76	0.925	23.50	4.5	547
09626*	26	16	26/30	0.030	0.76	0.965	24.51	4.5	611
09630	30	16	26/30	0.030	0.76	1.010	25.65	4.5	685

#### † Values shown are for current-carrying conductors. A grounding conductor, or one which carries only the unbalance current from other conductors, is NOT counted in determining current carrying capacity. Ampacities based on NEC Table 400.5(A)(1).

#### **COLOR CODE CHART**

NO. OF COND.	COLOR	TRACER	NO. OF COND.	COLOR	TRACER	NO. OF COND.	COLOR	TRACER
1	Black	_	8	Red	Black	15	Blue	White
2	White	_	9	Green	Black	16	Black	Red
3	Red	_	10	Orange	Black	17	White	Red
4	Green	_	11	Blue	Black	18	Orange	Red
5	Orange	_	12	Black	White	19	Blue	Red
6	Blue	_	13	Red	White	20	Red	Green
7	White	Black	14	Green	White	21	Orange	Green

Note: Colors repeat after 21 conductors.













#### **Product Construction:**

#### Conductors:

• 18 and 16 AWG fully annealed stranded bare copper

#### Insulation:

- Premium-grade, color-coded 90°C EPDM
- · Color code: See chart below

#### Jacket:

- Super Vu-Tron® 90°C, black
- Temperature range: -40°C to +90°C

#### **Jacket Marking:**

• CAROL SUPER VU-TRON® (SIZE) (mm²) 90°C (UL) WATER RESISTANT SOOW CSA (-40°C) FT2 P-7K-123033 MSHA 600 VOLT ROHS MADE IN USA

#### **Applications:**

- Control circuits
- Tools
- · Heavy industrial, processing and construction equipment

#### Features:

- Extra-flexible stranding
- · Abrasion-resistant
- · Resists oils and solvents
- Flame-resistant
- Ozone-resistant
- 90°C rated conductors and jacket
- Water-resistant\*
- UL Listed and CSA Certified for indoor and outdoor use
- Ozone-, sunlight (UV)- and weather-resistant

#### **Industry Approvals:**

- UL Flexible Cord UL 62
- CSA Flexible Cord C22.2-49
- MSHA Approved
- RoHS Compliant

#### Packaging:

- 5- through 8-conductor available on 250' (76.2 m), 500' (152.4 m), and 1000' (304.8 m)
- 9+ cond. available on long-length reels
- Other put-ups available on special order







Non-stock item; minimum quantity purchase required.

<sup>(</sup>S) Actual shipping weight may vary.

<sup>\*</sup>Suitable for immersion in water if properly sealed and terminated

## **Super Vu-Tron® Multi-Conductor Type SOOW**

90°C, 600 Volt, UL/CSA Portable Cord

#### **Product Construction:**

#### **Conductors:**

14 through 10 AWG fully annealed stranded bare copper

#### Insulation:

- Premium-grade, color-coded 90°C EPDM
- Color code: See chart below

#### .lacket

- Super Vu-Tron® 90°C, black
- Temperature range: -40°C to +90°C

#### **Jacket Marking:**

 CAROL SUPER VU-TRON® (SIZE) (mm²) 90°C (UL) WATER RESISTANT SOOW CSA (-40°C) FT2 P-7K-123033 MSHA 600 VOLT ROHS MADE IN USA

#### **Applications:**

- Control circuits
- Tools
- Heavy industrial, processing and construction equipment

#### Features:

- Extra-flexible stranding
- Abrasion-resistant
- · Resists oils and solvents
- Flame-resistant
- Ozone-resistant
- 90°C rated conductors and jacket
- Water-resistant\*
- UL Listed and CSA Certified for indoor and outdoor use
- Ozone-, sunlight (UV)- and weather-resistant

#### **Industry Approvals:**

- UL Flexible Cord UL 62
- CSA Flexible Cord C22.2-49
- MSHA Approved
- RoHS Compliant

#### Packaging:

- 5- through 8-conductor available on 250' (76.2 m), 500' (152.4 m), and 1000' (304.8 m)
- 9+ cond. available on long-length reels
- Other put-ups available on special order

#### **COLOR CODE CHART**

NO. OF COND.	COLOR	TRACER	NO. OF COND.	COLOR	TRACER		
1	Black	_	12	Black	White		
2	White	-	13	Red	White		
3	Red	ı	14	Green	White		
4	Green	ı	15	Blue	White		
5	Orange	ı	16	Black	Red		
6	Blue	ı	17	White	Red		
7	White	Black	18	Orange	Red		
8	Red	Black	19	Blue	Red		
9	Green	Black	20	Red	Green		
10	Orange	Black	21	Orange	Green		
11	Blue	Black	Note: Colors repeat after 21				

Note: Colors repeat after 2 conductors. Refer to page 45 for color diagram.



#### TYPE S00W - 600 VOLT - UL/CSA

CATALOG	ALOG NO. OF AWG COND. NOMINAL INS. THICKNESS		NOMINA	AL O.D.	CURRENT	APPROX. NET WT.			
NUMBER	COND.	SIZE	STRAND	INCHES	mm	INCHES	mm	AMPS†	LBS/M'(S)
09405	5	14	41/30	0.045	1.14	0.645	16.26	12.0	266
09406	6	14	41/30	0.045	1.14	0.710	18.03	12.0	313
09407	7	14	41/30	0.045	1.14	0.755	19.18	12.0	326
09408	8	14	41/30	0.045	1.14	0.810	20.57	10.5	366
09409*	9	14	41/30	0.045	1.14	0.860	21.84	10.5	419
09410	10	14	41/30	0.045	1.14	0.875	22.23	10.5	436
09412	12	14	41/30	0.045	1.14	0.900	22.86	7.5	516
09414	14	14	41/30	0.045	1.14	1.000	25.40	7.5	597
09416	16	14	41/30	0.045	1.14	1.030	26.16	7.5	658
09418*	18	14	41/30	0.045	1.14	1.100	27.94	7.5	720
09420	20	14	41/30	0.045	1.14	1.155	29.34	7.5	799
09424	24	14	41/30	0.045	1.14	1.260	32.00	6.7	998
09428*	28	14	41/30	0.045	1.14	1.330	33.78	6.7	1080
09430*	30	14	41/30	0.045	1.14	1.335	33.97	6.0	1146
09205	5	12	65/30	0.045	1.14	0.715	18.16	16.0	326
09206	6	12	65/30	0.045	1.14	0.740	18.80	16.0	362
09207	7	12	65/30	0.045	1.14	0.790	20.07	16.0	415
09208	8	12	65/30	0.045	1.14	0.825	20.96	14.0	464
09209	9	12	65/30	0.045	1.14	0.900	22.86	14.0	510
09210	10	12	65/30	0.045	1.14	0.950	24.13	14.0	602
09212	12	12	65/30	0.045	1.14	1.010	25.65	10.0	662
09214	14	12	65/30	0.045	1.14	1.020	25.91	10.0	724
09216	16	12	65/30	0.045	1.14	1.135	28.83	10.0	869
09218*	18	12	65/30	0.045	1.14	1.175	29.85	10.0	912
09220	20	12	65/30	0.045	1.14	1.175	29.84	10.0	977
09224	24	12	65/30	0.045	1.14	1.360	34.54	9.0	1236
09226	26	12	65/30	0.045	1.14	1.380	35.05	9.0	1309
09227*	27	12	65/30	0.045	1.14	1.390	35.30	9.0	1335
09228*	28	12	65/30	0.045	1.14	1.455	36.95	9.0	1375
09230	30	12	65/30	0.045	1.14	1.455	36.96	9.0	1512
09005	5	10	104/30	0.045	1.14	0.770	19.56	20.0	423
09006	6	10	104/30	0.045	1.14	0.875	22.23	20.0	508
09007	7	10	104/30	0.045	1.14	0.900	22.86	20.0	549
09008*	8	10	104/30	0.045	1.14	0.935	23.75	17.5	625
09010	10	10	104/30	0.045	1.14	1.020	25.91	17.5	755
09012	12	10	104/30	0.045	1.14	1.070	27.18	12.5	867
09016*	16	10	104/30	0.045	1.14	1.230	31.24	12.5	1142
09020*	20	10	104/30	0.045	1.14	1.325	33.66	12.5	1445

<sup>†</sup> Values shown are for current-carrying conductors. A grounding conductor, or one which carries only the unbalance current from other conductors, is NOT counted in determining current carrying capacity. Ampacities based on NEC Table 400.5(A)(1).















<sup>\*</sup> Suitable for immersion in water if properly sealed and terminated.

<sup>\*</sup> Non-stock item; minimum quantity purchase required.

<sup>(</sup>S) Actual shipping weight may vary.

## **Technical Information**

4



As mining cable applications have evolved, the process of specifying mining cables to meet these requirements has become more time consuming and complex.

Today's mine supervisors and engineers must be aware of not only the type of power distribution utilized but also the physical, environmental and electrical capabilities of each type of cable being specified. With this in mind, General Cable offers the most complete line of cables to serve the mining industry.

This technical section is presented to aid in the selection of the appropriate mining cable that best suits the application for which it is used.

For technical issues and questions, please contact your local General Cable distributor or our customer service department.

Index	Page
Installation and Engineering Information	48-49
AWG-to-Metric Conversion Chart	49
Why and How Mining Cables Fail	50-51
Catalog Number Index	52-54
Notes	55-56

# **Installation and Engineering Information**

#### **Proper Splices**

While it is true that no splice is as good as a new cable, the use of quality materials and proven techniques can dramatically improve the service life of the cable splice. A well-made splice has the following characteristics:

- 1. High tensile strength the splice cannot be easily pulled in two
- Balanced conductors equal tension on each conductor
- 3. Small outside diameter the splice can be passed easily through existing cable guides
- 4. Low electrical resistance
- 5. Adequate insulation
- 6. High resistance to fatigue
- A covering that is capable of keeping moisture from entering the cable interior

#### Shielding

Remember that an ungrounded shield is dangerous and should be treated as an energized conductor. The shield must be grounded at least at one end and preferably at two or more locations. It is recommended that shields be grounded at all cable terminations and splices. Stress cones should be installed at all high-voltage shield terminations.

#### **Working Tension**

The maximum working tension per conductor should not exceed 10 percent of the rated conductor strength. To determine the approximate tensile strength of the cable, multiply the total power conductor area (in²) by 30,000 psi.

#### **Bending Radius**

Industry standard guidelines vary slightly regarding recommended bending radii for flexible cables. The table below shows the recommended bending radii of flexible mining cables from both ICEA and CSA:

	ICEA S-75-381	CSA 22.2 96
Braid-shielded portable cables ≤ 5000 V	6 times the cable diameter	8 times the cable diameter
Braid-shielded portable cables > 5000 V	8 times the cable diameter	8 times the cable diameter
Non-shielded portable cables	6 times the cable diameter	6 times the cable diameter
Flat non-shielded cables	6 times the minor dimension	6 times the cable diameter

The ICEA and CSA agree that the recommended bend radius of copper tape shielded mine power feeder cables is 12 times the cable diameter.

### AMPACITY CORRECTION FACTORS APPROXIMATE FOR ALL CABLE VOLTAGES

Correction factors are listed below for various ambient temperatures.

AMBIENT TEMPERATURE	CORRECTION FACTORS FOR INSULATIONS RATED AT:
°C	90°C
10	1.26
20	1.18
30	1.10
40	1.00
50	0.90

When cables are used with one or more layers wound on a reel, the ampacities should be derated as follows:

NUMBER OF LAYERS	MULTIPLY AMPACITIES BY			
1	0.85			
2	0.65			
3	0.45			
4	0.35			

#### **VOLTAGE DROP**

Approximate for all cable voltages — three conductor cables

90°C											
60-CYCLE PHASE-TO-PHASE VOLTAGE DROP PER AMPERE PER 1,000 FT AT POWER FACTORS OF:											
CONDUCTOR SIZE (AWG or kcmil)											
6	0.82	0.90	0.95								
4	0.54	0.58	0.60								
2	0.35	0.38	0.38								
1	0.29	0.31	0.30								
1/0	0.24	0.25	0.24								
2/0	0.20	0.20	0.19								
3/0	0.16	0.17	0.15								
4/0	0.14	0.14	0.12								
250	0.12	0.12	0.10								
300	0.11	0.11	0.08								
350	0.10	0.09	0.07								
400	0.09	0.08	0.06								
500	0.08	0.07	0.05								

48 08/2013

Mining Technical Information

# **Installation and Engineering Information & AWG-to-Metric Conversion Chart**

#### AMPACITIES FOR PORTABLE POWER CABLES, AMPERES PER CONDUCTOR

POWER						THREE CONDUCTOR		1201 211 0				
CONDUCTOR SIZE		SINGLE CON	IDUCTOR		ROUND And Flat	ROUND AND FLAT	TH	REE CONDUCT ROUND	OR	FOUR CONDUCTOR	FIVE CONDUCTOR	SIX Conductor
AWG or kcmil	0-2000 VOLTS NONSHIELDED	2001- 8000 Volts* Shielded	8001- 15000 VOLTS* SHIELDED	15001- 25000 VOLTS* SHIELDED	0-2000 VOLTS	0-5000 VOLTS NON- SHIELDED	0-8000 VOLTS SHIELDED	8001- 15000 VOLTS SHIELDED	15001- 25000 VOLTS SHIELDED	0-2000 VOLTS	0-2000 VOLTS	0-2000 VOLTS
8	83	-	-	-	72	59	-	-	-	54	50	48
6	109	112	-	-	95	79	93	-	-	72	68	64
4	145	148	-	-	127	104	122	-	-	93	88	83
3	167	171	-	-	145	120	140	-	_	106	100	95
2	192	195	195	-	167	138	159	164	178	122	116	110
1	223	225	225	222	191	161	184	187	191	143	136	129
1/0	258	260	259	255	217	186	211	215	218	165	-	-
2/0	298	299	298	293	250	215	243	246	249	192	-	-
3/0	345	345	343	337	286	249	279	283	286	221	-	-
4/0	400	400	397	389	328	287	321	325	327	255	-	-
250	445	444	440	430	363	320	355	359	360	280	-	-
300	500	496	491	480	400	357	398	-	-	310	-	-
350	552	549	543	529	436	394	435	-	-	335	-	-
400	600	596	590	572	470	430	470	-	-	356	-	-
450	650	640	633	615	497	460	503	-	-	377	-	-
500	695	688	678	659	524	487	536	-	-	395	-	-
550	737	732	-	-	-	-	-	-	-	-	-	-
600	780	779	-	-	-	-	-	-	-	-	-	-
650	820	817	-	-	-	-	-	-	-	-	-	-
700	855	845	-	-	-	-	-	-	-	-	-	-
750	898	889	-	-	-	-	-	-	-	-	-	-
800	925	925	-	-	-	-	-	-	-	-	-	-
900	1010	998	-	-	-	-	-	-	-	-	-	-
1000	1076	1061	-	-	-	-	-	-	-	-	-	-

 $<sup>^{\</sup>star}$ These ampacities are based on a single isolated cable in air, operated with an open-circuited shield.

### AWG-TO-METRIC CONVERSION CHART

SIZE (AWG)	mm²	SIZE (AWG or kcmil)	mm²
18	0.82	1/0	53.5
16	1.31	2/0	64.4
14	2.08	3/0	85.0
12	3.31	4/0	107.0
10	5.26	250	127.0
9	6.63	300	152.0
8	8.37	350	177.0
6	13.30	500	253.0
4	21.15	600	304.0
2	33.62	750	380.0
1	42.40	1000	507.0



NOTE – These ampacities are based on a conductor temperature of  $90^{\circ}\text{C}$  and an ambient air temperature of  $40^{\circ}\text{C}$ .

Copyright 1964 by the Insulated Cable Engineering Association (ICEA). Permission has been granted by ICEA to reproduce this material.

Technical Information Mining

# Why and How Mining Cables Fail

Cable breakdowns are neither mysterious nor unaccountable and almost without exception can be traced to one or more of the following causes:

- Excessive tension
- 2. Mechanical damage
- 3. Current overload
- 4. Improper splicing and termination techniques

#### **Excessive Tension**

Many cable failures are the direct result of excessive tension. A cable that has been "stretched" no longer has the balanced construction that is so vital to long life. Tension on the conductors subjects the individual wires in the strand to compression and shear. These thin wires are damaged and will break more easily when bent or flexed.

Tension also elongates the conductor insulation. The elongated insulation is then vulnerable to compression cutting. It will rupture more easily when it is crushed against the stranded conductor during runovers. The insulation will also have a tendency to creep over the conductor at a splice.

Jackets under tension lose a considerable part of their resistance to mechanical damage. A jacket under tension is much more likely to be cut or torn. Stretching also causes the copper conductors to take a permanent set. Of course, the insulation and jacket are stretched as well, but they will return to their original length when the tension is removed. This difference in the properties of rubber and copper when subjected to tension will cause the conductors to be wavy and fail prematurely.

To reduce tension on the cable:

- 1. Avoid backspooling, if possible.
- 2. If backspooling is unavoidable, locate the tie point as far back from the haulageway as possible.
- 3. Tram slowly when passing the tie point.
- 4. Set hydraulic tension on the cable reel so that approximately 12-15 feet of cable is picked up off the mine bottom when starting to tram.

#### **Mechanical Damage**

This is one of the most prevalent sources of trailing cable failures. Factors initiating mechanical damage include cutting, compression (crushing), punctures and abrasion. In extreme cases of mechanical damage, the failure is instant, and the cause can be assigned on the spot. Many times, however, the cable components are merely "injured" and become latent failures. At that point, it may be more difficult to pinpoint the exact cause and to take remedial action.



Mining Technical Information

# Why and How Mining Cables Fail

#### **Current Overload**

The temperatures of the conductors, insulation and jacket are, of course, elevated when cables are subjected to an electrical load. The resistance of the copper is increased, voltage drop in the cable is increased, and therefore, a reduced voltage is supplied to the machine. As a result, the machine calls for more current, which adds further to cable heating. A trailing cable's insulation and jacket materials exhibit maximum resistance to physical abuse at the rated conductor temperature of 90°C or less. The ability of these components to withstand damage decreases as the temperature increases. Conditions which normally cause few cable failures suddenly become a problem. At elevated temperatures, the jacket has lost much of its resistance to cutting, crushing, tearing and abrasion. The section of the cable that remains on the reel is most likely to be damaged by electrical overload. Layering on the reel hinders ventilation and heat dissipation. Continued exposure to elevated temperatures will age the jacket, making it hard and brittle and causing crazing or cracking upon subsequent reeling.

#### **Improper Splicing and Termination Techniques**

Over the years, much work has been done to improve both splicing materials and techniques.

The following items have been found to be primarily responsible for unsatisfactory splice service:

- 1. Ending up with a grounding or ground-check conductor which is shorter than the power conductors
- 2. Semi-conducting residue on the insulation surface was not removed
- 3. Gaps, voids or soft spots in insulating tape build-up
- 4. Improper termination of shielding system, leaving inward-pointing projections
- 5. Damage to factory insulation by improper removal of shielding systems
- 6. Excessive slack in one or more individual conductors
- 7. Splice has low tensile strength and is easily pulled in two
- 8. Individual wires are damaged during application of connector
- 9. Splice is too bulky will not pass through cable guides or over sheaves
- 10. Improper application of the outer covering, allowing water to enter the cable interior

By choosing a cable with an adequate current rating, avoiding excessive tension and mechanical damage, and using proper splicing techniques, it is not unreasonable to reduce cable-related downtime by 50 percent or more. This will, of course, translate into increased production and profits.

Technical Information Mining

# **Catalog Number Index**

CATALOG NUMBER PAGE	CATALOG NUMBER PAGE	CATALOG NUMBER PAGE	CATALOG NUMBER PAGE
0131043	0182444	0283540	0941846
0131143	0182544	0284540	0942046
0131243	0182744	0285540	0942446
0134243	0260141	0286140	0942846
0134343	0260241	0286240	0943046
0134443	0260341	0286840	0960545
0135843	0260441	0290640	0960645
0136043	0260541	0293540	0960745
0136443	0260641	0294540	0960845
0137943	0260741	0295540	0960945
0138043	0260841	0296140	0961045
0138143	0260941	0296240	0961245
0138243	0262141	0296840	0961445
0138343	0262241	0900546	0961645
0138443	0262341	0900646	0961845
0175135	0262441	0900746	0962045
0175235	0263141	0900846	0962245
0175335	0263241	0901046	0962445
0175435	0263341	0901246	0962645
0175535	0263441	0901246	0963045
0175635	0263541	0901046	0980545
0175735	0263641	0920546	0980645
0175835	0263741	0920646	0980745
0176137	0263841	0920746	0980845
0176237	0263941	0920746	0981045
0176337		0920846	0981245
0176437	0264141		0981445
0176537	0264241	0921046	0981645
	0264341	0921246	
0176637	0264541	0921446	0981845
0176737	0264641	0921646	0982045
0176837	0272242	0921846	0982245
0177136	0272342	0922046	0982445
0177236	0272442	0922446	0982745
0177336	0272542	0922646	0983045
0177436	0272642	0922746	13101.6292105
0177536	0272742	0922846	13101.8140612
0177636	0272842	0923046	13102.1770126
0177736	0276242	0940546	13102.5149413
0177836	0276342	0940646	13102.8307135
0181144	0276542	0940746	13104.7854633
0181244	0276642	0940846	13106.8245713
0181844	0276742	0940946	13114.7552005
0181944	0276842	0941046	13115.5502002
0182144	0276942	0941246	13115.5503002
0182244	0277042	0941446	13115.5504002
0182344	0280640	0941646	13115.7553002



Mining Technical Information

# **Catalog Number Index**

CATALOG NUMBER PAGE	CATALOG NUMBER PAGE	CATALOG NUMBER PAGE	CATALOG NUMBER PAGE
13115.7554002	13329.3451008	13354.6460007	16241.615100.CA15
13116.5503005	13329.6452008	13354.6465007	16243.31010018
13116.5504005	13329.6453008	13354.7740637	16243.310100.CA19
13116.7553005	13329.6454008	13362.31552210	16243.31020018
13116.7554005	13329.6460008	13362.315522.CA11	16243.310200.CA19
13151.4994612	13329.6462008	13373.03010024	16243.31040018
13151.7521325	13329.6465008	13373.03020024	16243.310400.CA19
13152.8448402	13340.34010012	13373.03510024	16243.61510018
13162.6504006	13340.340100.CA13	13373.03520024	16243.615100.CA19
13162.6506006	13340.35510012	13373.03530024	16243.61530018
13164.5501006	13340.355100.CA13	13373.03540024	16243.615300.CA19
13164.5503006	13340.64520012	13373.03600024	16243.61600018
13164.5551006	13340.645200.CA13	13373.03620024	16243.616000.CA19
13164.7552006	13340.64530012	13373.03650024	16243.61610018
13164.7553006	13340.645300.CA13	13790.0252009	16243.616100.CA19
13164.7554006	13340.64540012	13792.0201009	16243.61620018
13192.8001003	13340.645400.CA13	13792.0202009	16243.616200.CA19
13192.8051003	13340.64600012	13792.0251009	16243.61650018
13192.9052003	13340.646000.CA13	13792.0253009	16243.616500.CA19
13192.9053003	13340.64610012	1606342	16245.31010020
13192.9054003	13340.646100.CA13	1606442	16245.310100.CA21
13301.4220607	13340.64620012	1606542	16245.31020020
13301.81457710	13340.646200.CA13	1607342	16245.310200.CA21
13301.814577.CA11	13340.64650012	1607442	16245.31510020
13302.25339610	13340.646500.CA13	1607542	16245.315100.CA21
13302.253396.CA11	13349.34030010	1608342	16245.61530020
13302.4402004	13349.340300.CA11	1608442	16245.615300.CA21
13302.7721597	13349.64530010	1608542	16245.61540020
13304.4404004	13349.645300.CA11	1609342	16245.615400.CA21
13304.6931967	13349.64600010	1609442	16245.61600020
13306.24040010	13349.646000.CA11	1609542	16245.616000.CA21
13306.240400.CA11	13349.64610010	16201.39640914	16245.61620020
13306.24060010	13349.646100.CA11	16201.396409.CA15	16245.616200.CA21
13306.240600.CA11	13349.64650010	16202.31796414	16245.61650020
13306.3401004	13349.646500.CA11	16202.317964.CA15	16245.616500.CA21
13306.3403004	13351.17935310	16204.85822114	16247.31010022
13306.3451004	13351.179353.CA11	16204.858221.CA15	16247.310100.CA23
13306.4263124	13351.6080537	16241.21060014	16247.31510022
13306.6440927	13352.5553827	16241.210600.CA15	16247.315100.CA23
13306.6452004	13352.5562007	16241.21530014	16247.31520022
13306.6453004	13352.65807610	16241.215300.CA15	16247.315200.CA23
13306.6454004	13352.658076.CA11	16241.21600014	16247.61530022
13306.6460004	13354.3403007	16241.216000.CA15	16247.615300.CA23
13306.6462004	13354.49038910	16241.21630014	16247.61540022
13306.6465004	13354.490389.CA11	16241.216300.CA15	16247.615400.CA23
13329.3401008	13354.6453007	16241.61510014	16247.61600022



Technical Information Mining

# **Catalog Number Index**

CATALOG NUMBER PAGE	CATALOG NUMBER PAGE	CATALOG NUMBER PAGE	CATALOG NUMBER PAGE
16247.616000.CA23	16361.91620025	8067138	8237434
16247.95620022	16361.91650025	8068138	8238334
16247.956200.CA23	16362.27998927	8069138	8238434
16252.20183718	16363.91010026	8070138	8239334
16252.201837.CA19	16363.91020026	8131233	8239434
16252.27192614	16363.91040026	8131333	8240334
16252.271926.CA15	16363.91060026	8131433	8240434
16252.53010216	16363.91510026	8131533	8241334
16252.530102.CA17	16363.91520026	8137233	8241434
16254.70941218	16363.91530026	8137333	8242334
16254.709412.CA19	16363.91600026	8137433	8244334
16254.73031514	16363.91620026	8137533	8247334
16254.730315.CA15	16363.91650026	8138233	8262334
16262.68741414	16365.91010027	8138333	8262434
16262.687414.CA15	16365.91020027	8138433	8264334
16265.57047914	16365.91510027	8138533	8264434
16265.570479.CA15	16365.91520027	8139233	8266334
16299.06010016	16365.91530027	8139333	8266434
16299.060100.CA17	16365.91600027	8139433	8300132
16299.06510016	16365.91650027	8139533	8300232
16299.065100.CA17	16367.91010028	8140233	8300432
16299.06530016	16367.91510028	8140333	8300632
16299.065300.CA17	16367.91520028	8140433	8300832
16299.06540016	16367.91530028	8140533	8301032
16299.065400.CA17	16367.91540028	8141233	8302032
16299.06600016	16367.91600028	8141333	8303032
16299.066000.CA17	16367.91620028	8141433	8304032
16299.06610016	16367.91650028	8141533	8325032
16299.066100.CA17	37017.99.0129	8142333	8335032
16299.06620016	37019.99.0129	8144333	8350032
16299.066200.CA17	37021.99.0129	8147333	9818744
16299.06650016	37022.99.0129	8162233	9826744
16299.066500.CA17	37024.99.0129	8162333	9827044
16299.62520020	37026.99.0129	8162433	9846344
16299.625200.CA21	37032.99.0130	8162533	9914236
16354.39688927	37035.99.0130	8164233	9920236
16354.55236426	37037.99.0130	8164333	9943236
16361.91010025	37038.99.0130	8164433	
16361.91020025	37040.99.0130	8164533	
16361.91040025	37042.99.0130	8166233	
16361.91060025	8061138	8166333	
16361.91510025	8062138	8166433	
16361.91520025	8063138	8166533	
16361.91530025	8064138	8231334	
16361.91540025	8065138	8231434	
16361.91600025	8066138	8237334	



**Notes** 



# **Notes**





You already know it's the best.

Now you know where to find it.

If you've been looking for the **best-built** mining cable on the market, your search just ended. **General Cable** offers a **full line** of premium Anaconda® Brand cables engineered for **superior performance** in the most **challenging applications**. And they're manufactured at the same facility, to the same exacting specifications, that have made the Anaconda® Brand name famous worldwide. As always, specially designed conductors, insulation and jackets that **exceed industry standards** have made Anaconda® Brand cables the **most reliable** choice for mining equipment. For over 50 years, they've been the right cable. And now, they're right here.





### Global Reach



General Cable, a leading wire and cable innovator for over 170 years, serves customers through a global network of 57 manufacturing facilities in 26 countries and has worldwide sales representation and distribution. The Company is dedicated to the production of high-quality aluminum, copper and fiber optic wire and cable and systems solutions for the energy, construction, industrial, specialty and communications sectors. In addition to our strong brand recognition and strengths in technology and manufacturing, General Cable is also competitive in such areas as distribution and logistics, marketing, sales and customer service. This combination enables General Cable to better serve its customers as they expand into new geographic markets.

#### General Cable

Generat Gable 4 Tesseneer Drive Highland Heights, Kentucky 41076-9753 Telephone: 800.424.5666 859.572.8000

800.335.1270 Email: info@generalcable.com www.generalcable.com

156 Parkshore Drive Brampton, Ontario L6T 5M1 Telephone: 800.561.0649 905.494.5300

800.565.2529 Email: infoca@generalcable.com

Form No. INS-0044-R1014