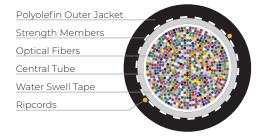
ezMICRODUCT™ with 200µm FlexRibbon™ Technology

288 to 864f Jetted FlexRibbon microduct cable





OVERVIEW

Prysmian's ezMICRODUCT cables provide optimized jetting performance for underground microduct installations or jetting directly over existing cable. Prysmian's FlexRibbon technology provides the benefits of mass-fusion splicing, without compromising cable OD in a diameter-sensitive application. The use of 200µm fiber allows additional weight and diameter reductions that are not possible with standard 250µm fiber. This small diameter cable combines high reliability with reduced size and weight for optimal blowing performance.

Microduct cables are an ideal solution for network operators who wish to maximize duct utilization, defer capital expenditures to match revenue streams, maintain flexibility for future growth, and reduce installation and upgrade costs.

SPECIFICATIONS / RATINGS

Applications Jetted microduct deployment, installed in

microducts or partially filled duct

Construction Central tube construction containing twelve-fiber

flexible ribbons

Fiber Count 288, 432, 864

Fiber Types BBXS200 G.657.A2 Bend-Insensitive SMF

Standards Tested in accordance with ICEA744 and with relevant

EIA/TIA-455 series FOTPs for microduct

Registered ISO 9001, ISO 14001, TL 9000, and OHSAS 18001

Supplier

FEATURES AND BENEFITS

Optimal Jetting Performance

- · Reduced size and weight for installation in microduct
- · Optimized for jetted microduct installations

FlexRibbon Technology

- FlexRibbons conform to small, round tubes without stress or damage
- · Fibers can be mass-fusion spliced
- Each 12- or 24-fiber ribbon is individually numbered with a barcode (see page 2)

Reduced Total Installed Cost

- · Reduce total installed cost
- · Defer CAPEX by maximizing duct utilization
- · Reduce installation and upgrade costs
- · Minimize disruption to underground infrastructure
- · Quick installation long lengths and high speeds
- · Allow use of ducts already containing cable

BBXS™ Fiber

- · Exceeds the requirements of ITU G.657.A2
- · Superior micro and macrobend performance
- \cdot $\;$ Improved bend performance in both cables and closures
- An essential component in many of our highest density cables

	Fiber Count	Minimum Microduct ID (mm)	Optimum Microduct ID (mm)	Tube Size (mm)	Cable Diameter		Cable Weight		Bend Radius with Load		Bend Radius No Load		Tensile Load Maximum
					inches	mm	lb/kft	kg/km	inches	cm	inches	cm	/Operating (lbf)
	288	12	13	7.2	0.37	9.4	43	63.5	9.3	23.6	3.7	9.4	150/45
ı	432	13	14	7.9	0.40	10.2	50	75.0	10.0	25.5	8	20.4	164/49
	864	16	17	10.7	0.50	12.7	74	109.6	20.0	50.8	10.5	26.7	220/66

	D	Temperat	ure Range				Maximum Length	
Fiber Count	Prysmian Recommended Part Number	Operating °F (°C)	Installation °F (°C)	Compression N/cm per ICEA744	Impact Energy Nm (FOTP25)	Fibers per Ribbon		
288	RCFMDS1JKT-12-2X- 288-E7	-22 to +158 (-30 to +70)	-22 to +140 (-30 to +60)	50	2	12	26,900' (8,200m)	
432	RCFMDS1JKT-12-2X- 432-E7	-22 to +158 (-30 to +70)	-22 to +140 (-30 to +60)	50	2	12	20,000' (6,100m)	
864	RCFMDS1JKT-24-2X- 864-E7	-22 to +158 (-30 to +70)	-22 to +140 (-30 to +60)	50	2	24	14,000' (4,267m)	



ezMICRODUCT™ with 200µm FlexRibbon™ Technology

288 to 864f Jetted FlexRibbon microduct cable

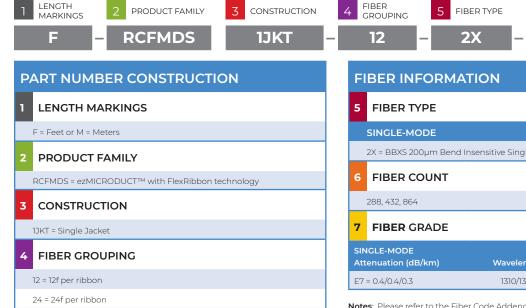



RIBBON COLOR CODE - 288 & 432 Fiber Cables										
Ribbon #	Marking	Ribbon #	Marking	Ribbon #	Marking					
1		13		25						
2		14		26						
3		15		27						
4		16		28						
5		17		29						
6		18		30						
7		19		31						
8		20		32						
9		21		33						
10		22		34						
11		23		35						
12		24		36						

RIBBON COLOR CODE - 864 Fiber Cable Only (24f ribbon, consisting of 2 x 12f ribbons)											
Ribbon #	Marking	Ribbon #	Marking	Ribbon #	Marking	Ribbon #	Marking	Ribbon #	Marking	Ribbon #	Marking
1	1	13		25		37		49		61	
2	II	14		26		38		50		62	
3	Ш	15		27		39		51		63	
4	IIII	16		28		40		52		64	
5		17		29		41		53		65	
6		18		30		42		54		66	
7		19		31		43		55		67	
8		20		32		44		56		68	
9		21		33		45		57		69	
10		22		34		46		58		70	
11		23		35		47		59		71	
12		24		36		48		60		72	

Ordering Guide

The Prysmian Group part number incorporates several significant attributes involving cable design and optical performance. The appropriate part number can be configured using the process described below





FIBER COUNT

288

FIBER GRADE

E7

Notes: Please refer to the Fiber Code Addendum for additional fiber options, or contact us for help. For individual fiber breakout, please refer to Prysmian's FlexRibbon breakout procedure.

Other cable constructions and fiber performance grades available on request.

